REGISTERING TO DO BUSINESS IN NEW JERSEY

In order for a production company to work in New Jersey and apply for the Film and Digital Media Tax Credit Program, the production company must register to do business in the state and obtain a New Jersey tax ID number. This process applies to legal entities only [Corporations, Nonprofit Corporations, Limited Liability Company (LLC), Limited Liability Partnerships (LLP), Etc.]. Below you will find detailed steps to guide you, as well as a link to help you check on the current registration status of an existing business.

Please note that the URL for the hyperlinks used throughout this document are provided as footnotes, if the hyperlinks do not open or you are using a hard copy of this document just put the URL listed in the footnotes into your browser to access the appropriate websites.

The process is as follows:

A Certificate of Formation/Authority

An LLC, corporation, or other legal entity must be formed in NJ or in the case of a business formed outside of NJ, authorized to conduct business in NJ by the NJ Department of Treasury's Division of Revenue.

Forming your Entity within New Jersey requires you to complete <u>New Jersey's Online Business Formation Service</u> application. A <u>NJ based</u> (domestic) business is then issued a *Certificate of Formation*. A business <u>formed outside the state of NJ</u> (a foreign business) that seeks authorization to conduct business in NJ follows the same procedure but will be selecting foreign instead of domestic business entity.

B Registering For Tax and Withholding Purposes.

Once you have received your Certificate of Formation/authorization, you must then obtain a Business Registration Certificate (BRC) by completing the Online NJ-REG form².

Obtaining the Certificate of Formation/Authority

There are things you will need to complete this step.

- Out of State (Foreign) Corporations only, need a Certificate of Good Standing (a.k.a Certificate of Status) from your home state. This is not required for LLC's or other legal entities.
- 2. You will need to designate a Registered Agent to represent your company. A registered agent receives official papers and legal documents on behalf of your company. The registered agent <u>must be located in New Jersey</u>. Many business owners prefer to use a registered agent service rather than take on this role themselves; this is especially true of out of state businesses with out of state owners.

¹ https://www.njportal.com/DOR/BusinessFormation/Home/Welcome

² https://www.njportal.com/DOR/BusinessRegistration/Home/FirstStep

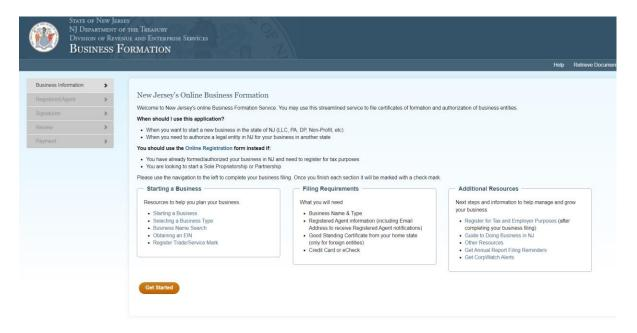
3. Employer Identification Number (EIN) Issued by the IRS the EIN is a 9-digit number commonly called your Federal Tax ID number. This will be the same number on file with your home state.

Optional items to have in preparation

 North American Industrial Classification System Code (NAICS) You can look up your NAICS codes during the online process, but it is best to have the appropriate codes selected in advance. Use the keyword search at the US Census Bureau Lookup³

Getting Started

Open the Online Registration Service⁴ and select Get Started

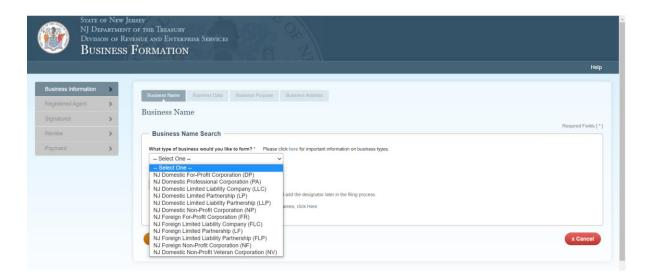


On the first page you need to select the appropriate business type and your business name (less the "designator," Inc, Corp, LLC etc.) for foreign entities the type should match your status in your home state. A NY corporation will be registering as a foreign corporation in NJ, a business formed in NJ would be choosing a NJ domestic business.

For foreign businesses, the business name must match the business name in your home state exactly. If you are forming the business in NJ the name cannot be in conflict with an existing NJ business. If you receive a name conflict issue at this stage, you should contact the NJ Business Action Center for Assistance. Call 1-800-Jersey-7.

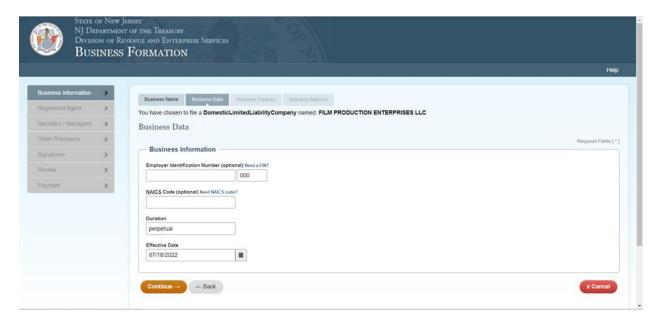
³ https://www.census.gov/naics/

⁴ https://www.njportal.com/DOR/BusinessFormation/Home/Welcome

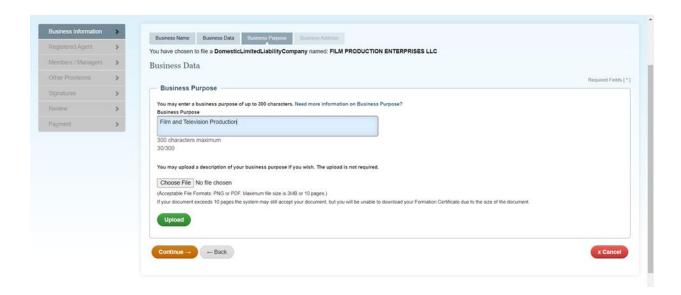


On the next page you will submit your IRS issued EIN number, your NAICS code, the planned duration of your business and the effective date.

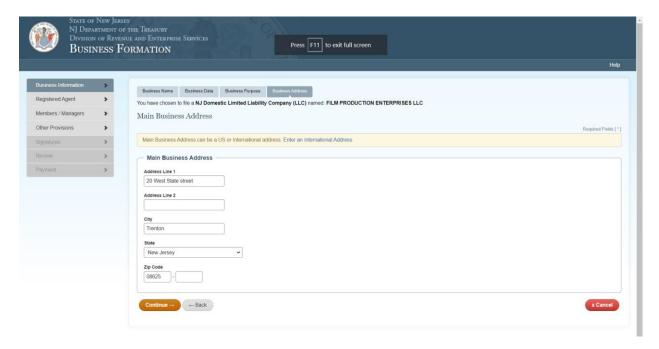
The duration allows you to create a perpetual business that will be operating in perpetuity, but you can also set a date in the future at which the entity will cease operations.



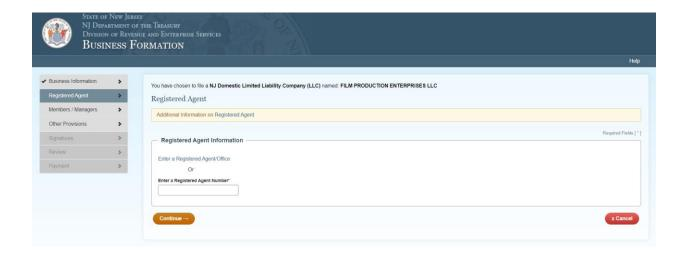
The business purpose is a general description of your business. Your description can be brief, but if you feel that it is necessary to provide a longer description, you may upload an attachment.



You are then asked for your business address, it is not necessary to have an address in NJ in this step, you may use any US or international address.



As previously discussed, the Registered Agent is an individual or company authorized to accept legal documents on behalf of the company. A Registered Agent Service will have a number issued by the State of NJ, which should be entered on this screen. If an individual with a NJ address will be serving as the registered agent, you will need to select Enter Registered Agent /Office and provide the name and address of the individual.



At this point in the process, the pages will diverge depending on the type of business entity you have chosen. An LLC must list the members (owners) and a corporation will be listing the Directors and incorporators of the business. Carefully read each of the subsequent pages and answer the questions appropriately for your business type.

When you get to the payment page you will be charged \$125 for the registration, (there may be a small fee added for processing) and the company will be issued either a Certificate of Formation (for a company formed in NJ) or a Certificate of Authorization (or a business originally formed in another state).

Congratulations! At this point, your business has completed the first step in the registration process. Next, you will need to be registered for tax and employer purposes so you can receive a Business Registration Certificate.

Registering For Tax and Withholding Purposes

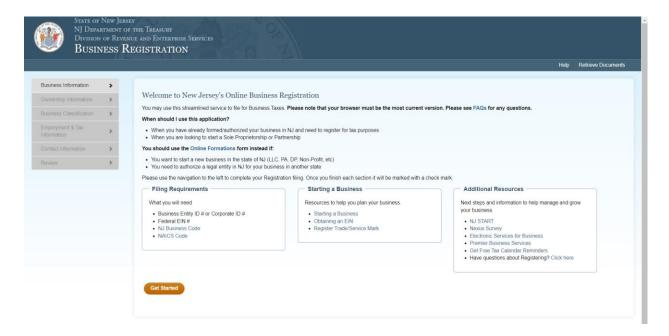
There are things you will need to complete this step.

- 1. **Entity ID (a.k.a Corporation ID)**. In the previous process, you were assigned a 10-digit Entity ID number on your Certificate of Formation/Authority. That number is required to complete the next step in the process for Corporations, Limited Liability Companies, etc. It is not required for sole proprietorships or general partnerships.
- 2. **Employer Identification Number** (EIN). Your IRS issued EIN is required to complete this step. In rare instances, you may use the owner's social security number but this is rare. If you need to determine if the business can use a social security company contact the NJ Business Action Center at 1-800-Jersey-7 for assistance.
- 3. North American Industrial Classification System Code (NAICS) This will be required when completing this form. It is best to have the appropriate codes selected in advance. Use the keyword search at the US Census Bureau Lookup

⁵ https://www.census.gov/naics/

- **4. Standard industrial Codes (SIC).** Similar to the NAICS codes, this system of industrial codes helps identify a firm's primary Activity. You can search by keyword for SIC codes on the <u>website for</u> the US Department of Labor⁶
- 5. **NJ Business Code.** NJ categorizes the goods and services offered by businesses by use of a <u>NJ Business Code</u>. Reviewing the codes and selecting the most appropriate 4-digit code in advance will make the process easier.

To begin the process, you need to use the <u>online NJ-REG form</u>⁸. Click on the button that says, "Get Started."

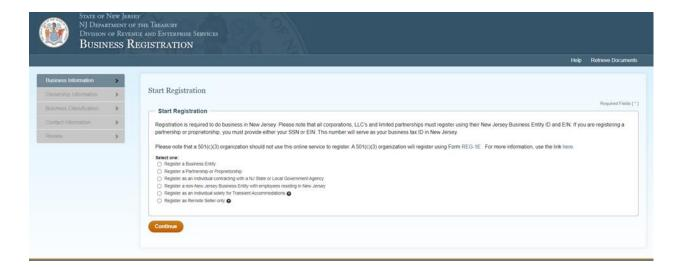


On the first page of the form corporations, LLCs, and other entities need to "Register a Business Entity," a sole proprietorship or partnership would select the option for partnerships and proprietorships. The other options on this page are for special circumstances. If you suspect you would qualify for registration under one of the other categories contact the NJ Business Action Center at 1-800-Jersey-7 for assistance.

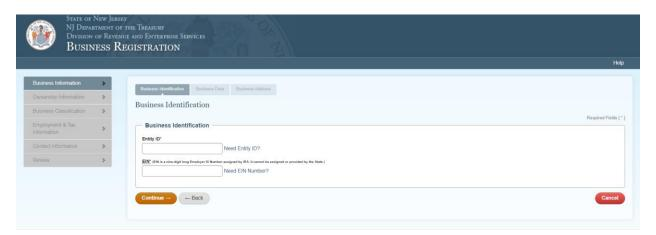
⁶ https://www.osha.gov/data/sic-search

⁷ http://www.state.nj.us/treasury/revenue/buscodes.pdf

⁸ https://www.njportal.com/DOR/BusinessRegistration



Legal entities [Corporations, Nonprofit Corporations, Limited Liability Company (LLC), Limited Liability Partnerships (LLP), Etc.] only, will now be asked for some of the information, which you should have gathered in preparation for completing this form.



A sole proprietorship or partnership will be asked different questions and the screens moving past this screen will diverge a bit based on your answers. Please read the screens carefully and complete the information requested. There is no fee associated with this step and upon completion you will be issued a Business Registration Certificate (BRC).

Congratulations! Now that you have completed this process and have a Business Registration Certificate, you are fully authorized to conduct business in New Jersey.

Checking the status of a Business already authorized in NJ

Businesses authorized in NJ must have a Business Registration Certificate (BRC). If you are properly registered and need a copy of your BRC, or if you want to check on the status of a

company with whom you are conducting business, you can look up a BRC at the On-Line Business Registration Certificate Service.⁹

In preparation for using this service, you need some information.

- 1. **The legal name of the business** that is the subject of your search. The form only requires the "Name Control," which are the first 4 letters of the legal name.
- Either the Employer Identification Number or the Entity ID number can be used for your search. You do not need both of these numbers and you should only use one of the two and not both when performing your search.

If you already have a copy of a company's BRC and wish to confirm that the BRC is valid, you can use the name control and the certificate number on the BRC to receive confirmation that the certificate is valid.



Contact the NJ Business Action Center (1-800-Jersey-7) if you have any questions about this process or concerning doing business in New Jersey.

⁹ https://www1.state.nj.us/TYTR BRC/jsp/BRCLoginJsp.jsp