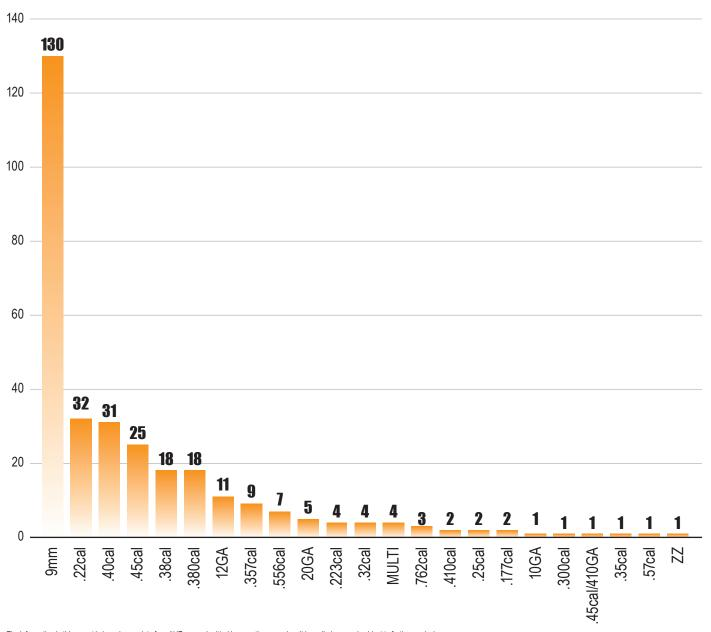
Weapon Breakdown by Caliber



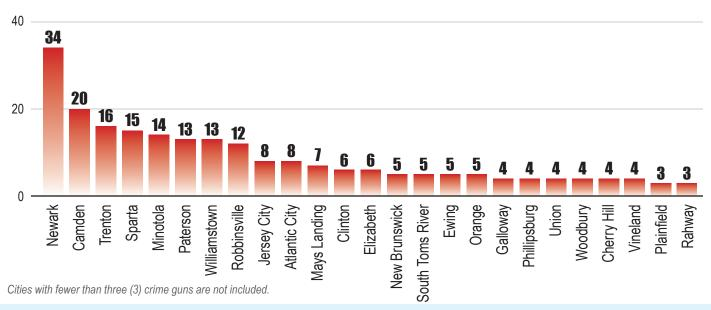
The information in this report is based upon data from NJTrace, submitted by arresting agencies. It is preliminary and subject to further analysis. Shooting-Hits are defined as incidents where an individual is struck by a projectile fired from a firearm and survives and where the intention was not to injure or harm oneself. Shooting-Murders are defined the same except the victim dies as a direct result of the gunshot wound(s).

Gun Recovery Numbers Statewide

Total Crime Guns Recovered	314
Found Property/Turned in	70
Guns with Possessors	244
Individuals Arrested with more than One Crime Gun	28

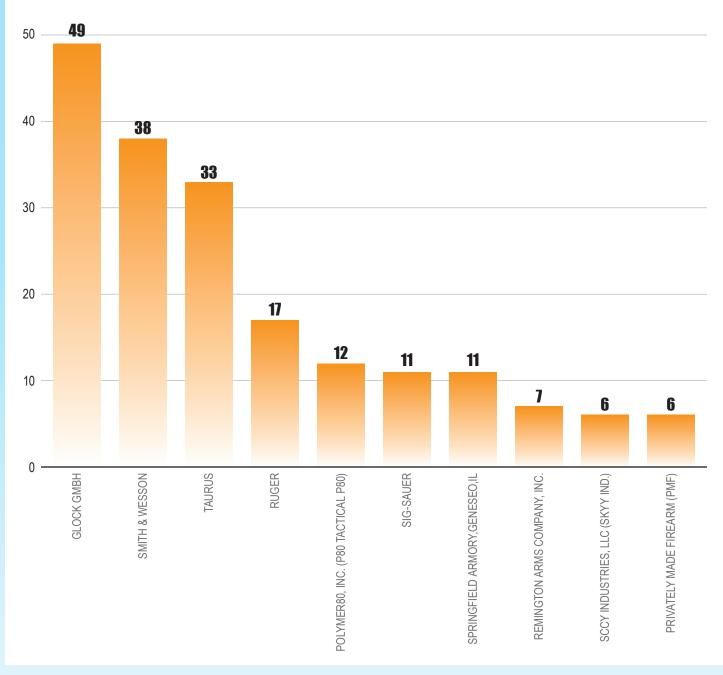
New Jersey Counties 50 50 39 40 35 32 30 20 20 18 20 16 15 11 11 10 10 6 5 5 4 4 3 3 3 3 0 Salem Atlantic Camden Passaic Cape May Morris Essex Union Hudson Warren Somerset Mercer Sussex Bergen Cumberland Monmouth Ocean Gloucester Middlesex Hunterdon Burlington

New Jersey Cities



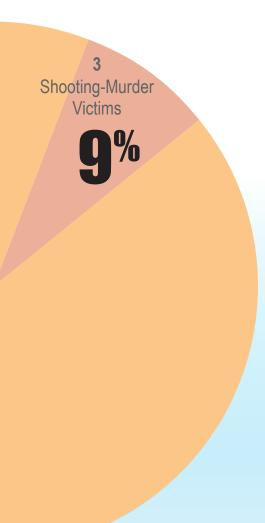
The information in this report is based upon data from NJTrace, submitted by arresting agencies. It is preliminary and subject to further analysis. Shooting-Hits are defined as incidents where an individual is struck by a projectile fired from a firearm and survives and where the intention was not to injure or harm oneself. Shooting-Murders are defined the same except the victim dies as a direct result of the gunshot wound(s).

Weapon Breakdown by Manufacturer



This chart reflects the information provided to the New Jersey State Police through NJTrace, a statewide program that relies on local police departments to input data on guns used in the commission of a crime. This chart does not rely on any reports from the federal Bureau of Alcohol, Tobacco, Firearms and Explosives (ATF). The information is preliminary and subject to further analysis.

Shooting Victim Breakdown		
	This Month	Last Month
Shooting Hits Victims	31	32
Shooting Murder Victims	; 3	9
Total Shooting Victims	34	41



32

Shooting-Hit Victims

Q1

|%