State of New Jersey Debt Report Fiscal Year 2014



Submitted to: New Jersey Commission on Capital Budgeting and Planning

February 13, 2015

Table of Contents

<u>Section</u>		Page
1.	Introduction	1
2.	Legislative Requirement	4
3.	Outstanding Obligations	
	- Summary Tables	8
	- Summary Charts	9
	- Changes in Long-Term Obligations	10
	- Pensions and Other Post-Employment Benefits	15
	- 10-Year History of Outstanding Obligations	16
	- Legislatively Authorized but Unissued Debt	18
4.	Annual Debt Service Supported by State Revenues	
	- Summary Tables	19
	- Summary Charts	20
	- Annual Debt Service Supported by State Revenues	21
5.	Obligation Profiles	23
6.	State Comparisons	68
7.	Glossary	70
8.	Supplemental Information	73



SECTION 1 Introduction



INTRODUCTION

The following is an annual report on the debt of the State of New Jersey and the obligations of its various bondissuing authorities ("Authorities") for which the State, by contract or other means, provides payments that secure the debt service on such obligations. The Office of Public Finance ("OPF") in the Department of the Treasury, at the direction of the State Treasurer, manages the issuance of such State-backed bonds for the State.

This report has been prepared annually by OPF since 1996 following enactment of legislation requiring the Commission on Capital Planning and Budgeting to include a report of the State's debt in its annual State Capital Improvement Plan. A legislative change in 2010 expanded the content of the debt report to include certain non-bonded obligations and other items not typically included in discussions of debt.

It is important to distinguish the State-supported debt from the obligations of the Authorities that are not Statesupported. Many of the State's Authorities provide financing via bonds, notes or other obligations on behalf of their respective client bases. The State plays no role in the security of the bonds or the payment of debt service. Some of those same Authorities and various others issue bonds to fund certain State projects, for which the State does provide security for the bonds and a payment stream to cover the debt service. The following paragraphs define what is, and is not, included in this report:

WHAT IS COVERED

This report primarily concerns the bonded obligations of the State and certain State-created Authorities that issue bonds supported, in whole or in part, by State revenues.

For the "General Obligations" of the State, the full faith and credit of the State is pledged. Debt service is paid from the General Fund of the State.

For "Obligations Subject to Appropriation" that are issued by State Authorities, the State, via lease or other contract, agrees to make payments to the Authority in amounts sufficient to cover the debt service on the Authority's bonds. All such contractual payments are subject to appropriation by the State Legislature.

In addition to the bonded obligations described above, the State, in its Comprehensive Annual Financial Report ("CAFR"), reports on certain long-term non-bonded obligations which have not been financed with bonds or other publicly traded financial securities. To establish consistency with the "Long-Term Obligations" Footnote to the State's financial statements as reported in the CAFR, such non-bonded obligations are included in this report.

This report also includes certain data related to the State's Unfunded Actuarial Accrued Liability ("UAAL") related to the State's pension plans and post-employment medical benefits. Such data is based on actuarial reports delivered to the State from its contracted actuaries. The inclusion of this data complies with the requirement resulting from a legislative amendment enacted in 2010. As of the date of this report, the actuarial reports for the Fiscal Year ended June 30, 2014 have not been completed. Therefore, only Fiscal Year 2013 and the prior year's information are presented in this report; because of the timing mismatch, such data has not been aggregated with the bonded and non-bonded data contained in this report.



WHAT IS NOT COVERED

Only the obligations of the State and certain State-created Authorities are covered by this report. The obligations of New Jersey's counties, municipalities, school districts, and other locally created authorities and districts are <u>not</u> included in this report.

The New Jersey Economic Development Authority frequently issues bonds on behalf of private companies to promote and foster economic development within the State. Such bonds are payable solely from the private company that benefits from the financing; there is no recourse, legal, moral or otherwise, to the EDA or to the State. Similarly, the New Jersey Educational Facilities Authority issues bonds on behalf of and secured by the public and private colleges and universities in the State, the New Jersey Health Care Facilities Financing Authority issues bonds on behalf of and secured by the State's hospitals and other medical facilities, etc. In all such cases, the Authority acts as a conduit to provide low-cost financing for its authorized purposes. Since there is no recourse to the State or support from State revenues, such conduit bonds are <u>not</u> included in this report.

Several other State Authorities finance capital projects with bonds that are secured by their operating revenue. The New Jersey Turnpike Authority and South Jersey Transportation Authority are two examples that fall into this category as their bonds are secured solely by their toll revenues from the roadways they operate and other operating income. Since there is no recourse to the State or support of such debt by State revenues, these bonds are <u>not</u> included in this report.

The State participates by compact in several bi-state authorities that generate revenues from the operation of facilities and issue bonds supported by such revenues for capital needs. The Port Authority of New York and New Jersey, Delaware River Port Authority and Delaware River Joint Toll Bridge Authority are examples of such bi-state agencies. Since there is no recourse to the State or support of such debt by State revenues, these bonds are <u>not</u> included in this report.

The State since 1991 has annually issued its Tax and Revenue Anticipation Notes to fund the timing imbalances in the State's annual cash flow. All such Notes mature before the end of the fiscal year in which they are issued; therefore the State has never had a balance of Notes payable on its balance sheet at fiscal year end. Such intra-year, short-term obligations are <u>not</u> included in this report.

Ancillary expenses payable in connection with certain series of Authority bonds covered by this report, such as trustee and escrow fees, letter of credit fees, bond remarketing fees and net payments under interest rate exchange agreements, are <u>not</u> included within the debt service tables in this report.



MORAL OBLIGATIONS

Certain Authorities have issued what are referred to as "Moral Obligation" bonds. A moral obligation bond is authorized in limited circumstances by the statutes that govern the New Jersey Housing and Mortgage Finance Agency ("HMFA"), the New Jersey Higher Education Student Assistance Authority ("HESAA") and the South Jersey Port Corporation ("SJPC"). Such statutes provide that if the Authority's revenues are insufficient and the debt service reserve fund created in connection with the Authority's revenue bond is drawn upon to pay debt service, the State has a moral obligation to replenish such debt service reserve fund, subject to appropriation by the State Legislature.

For the moral obligation bonds of the HMFA that are secured by mortgages, and of the HESAA that are secured by student loans, such revenues have always been sufficient to pay debt service, the debt service reserve funds have not been drawn upon, and the moral obligation has not been exercised. Since there has been no State assistance provided to date with respect to these bonds, and there is no expectation that such assistance will be needed in the future, they are <u>not</u> included in this report.

For the moral obligation bonds of the SJPC that are secured by revenues from the operation of its port facilities, a portion of the annual debt service consistently has been paid from the debt service reserve fund due to insufficient operating revenues. The State, in turn, has consistently honored its moral obligation to replenish the SJPC's debt service reserve fund as needed via appropriation. Therefore, these bonds <u>are</u> included in this report.



SECTION 2 Legislative Requirement



TITLE 52. STATE GOVERNMENT, DEPARTMENTS AND OFFICERS SUBTITLE 1. GENERAL PROVISIONS CHAPTER 95. COMMISSION ON CAPITAL BUDGETING AND PLANNING

§ 52:9S-1. Definitions

As used in this act, the following words and terms shall have the following meanings, unless the context shall indicate another or different meaning or intent:

a. "Capital project" means any undertaking which is to be financed or funded or is proposed to be financed or funded by the issuance of bonds, notes or other evidences of indebtedness of the State or any public authority thereof; or any undertaking which is to be financed or funded or is requested to be financed or funded by an appropriation in the annual budget, where the expenditure therefor is, by statute, or under standards as they may be prescribed from time to time by the Department of the Treasury, a capital expenditure.

b. "Commission" means the New Jersey Commission on Capital Budgeting and Planning created by section 2 of this act;

c. "Plan" means the State Capital Improvement Plan provided for by subsection a. of section 3. of this act.

d. "State agency" means an executive or administrative department, office, public authority or other instrumentality of State Government.

L.1975, c. 208, s. 1, eff. Sept. 23, 1975.



TITLE 52. STATE GOVERNMENT, DEPARTMENTS AND OFFICERS SUBTITLE 1. GENERAL PROVISIONS CHAPTER 95. COMMISSION ON CAPITAL BUDGETING AND PLANNING

§ 52:9S-2. New Jersey Commission on Capital Budgeting and Planning

2. There is hereby created a New Jersey Commission on Capital Budgeting and Planning. The commission shall consist of 12 members selected as follows: the State Treasurer and any three other members of the Executive Branch designated by the Governor to so serve at his pleasure, two members of the General Assembly, two members of the Senate and four public members from the State at large.

The members from the General Assembly shall be appointed by the Speaker of the General Assembly. The members of the Senate shall be appointed by the President of the Senate. No more than one of the members appointed by the Speaker or President shall be from the same political party. Legislative members shall serve while members of their respective houses for the term for which they have been elected.

Of the four public members two shall be appointed by the Governor with advice and consent of the Senate, no more than one of whom shall be of the same political party, and two by the Legislature, one each by the President of the Senate and the Speaker of the General Assembly, for a term of six years and until their successors are qualified, provided that the members serving on the effective date of this 1995 amendatory act shall continue to serve until the expiration of their appointments. The President of the Senate shall make the first appointment of a public member upon the expiration of the term of the public member first occurring after the effective date of this 1995 amendatory act, and the Speaker of the General Assembly shall make the second appointment of a public member upon the expiration of the term of the public member next occurring after the effective date of this act. The public members shall be chosen based upon their experience and expertise in public finance and the capital improvement process. Any vacancy among the public members shall be filled in the same manner as the original appointment, but for the unexpired term only. A member shall be eligible for reappointment.

A chairman of the commission shall be selected annually by the membership of the commission from among the public members.

Members of the commission shall serve without compensation, but public members shall be entitled to reimbursement for expenses incurred in the performance of their duties.

L.1975,c.208,s.2; amended 1995,c.398,s.1.



TITLE 52. STATE GOVERNMENT, DEPARTMENTS AND OFFICERS SUBTITLE 1. GENERAL PROVISIONS CHAPTER 9S. COMMISSION ON CAPITAL BUDGETING AND PLANNING

§ 52:98-3 Preparation of State Capital Improvement Plan.

3. a. The commission shall each year prepare a State Capital Improvement Plan containing its proposals for State spending for capital projects, which shall be consistent with the goals and provisions of the State Development and Redevelopment Plan adopted by the State Planning Commission and shall be prepared after consultation with the New Jersey Council of Economic Advisors, created pursuant to P.L.1993, c.149 (C.52:9H-34 et seq.). Copies of the plan shall be submitted to the Governor and the Legislature no later than December 1 of each year. The plan shall provide:

(1) A detailed list of all capital projects of the State which the commission recommends be undertaken or continued by any State agency in the next three fiscal years, together with information as to the effect of such capital projects on future operating expenses of the State, and with recommendations as to the priority of such capital projects and the means of funding them;

(2) The forecasts of the commission as to the requirements for capital projects of State agencies for the four fiscal years next following such three fiscal years and for such additional periods, if any, as may be necessary or desirable for adequate presentation of particular capital projects, and a schedule for the planning and implementation or construction of such capital projects;

(3) A schedule for the next fiscal year of recommended appropriations of bond funds from issues of bonds previously authorized;

(4) A review of capital projects which have recently been implemented or completed or are in process of implementation or completion;

(5) Recommendations as to the maintenance of physical properties and equipment of State agencies;

(6) Recommendations which the commission deems appropriate as to the use of properties reported in subsection c. of this section;

(7) A report on the State's overall debt. This report shall include information on the outstanding general obligation debt and debt service costs for the prior fiscal year, the current fiscal year, and the estimated amount for the subsequent five fiscal years. In addition, the report shall provide similar information on capital leases and installment obligations. In addition, the report shall provide similar information on the following long-term obligations: all items comprising long-term liabilities as recorded in a schedule of long-term debt changes (bonded and non-bonded) in the State's annual comprehensive financial report prepared pursuant to section 37 of article 3 of P.L.1944, c.112 (C.52:27B-46), the unfunded actuarial accrued liability for State administered retirement systems, and the unfunded actuarial accrued liabilities for post-retirement medical and other benefits;

(8) An assessment of the State's ability to increase its overall debt and a recommendation on the amount



of any such increase. In developing this assessment and recommendation, the commission shall consider those criteria used by municipal securities rating services in rating governmental obligations; and

(9) Such other information as the commission deems relevant to the foregoing matters.

b. Each State agency shall no later than August 15 of each year provide the commission with:

(1) A detailed list of capital projects which each State agency seeks to undertake or continue for its purposes in the next three fiscal years, together with information as to the effect of such capital projects on future operating expenses of the State, and with such relevant supporting data as the commission requests;

(2) Forecasts as to the requirements for capital projects of such agency for the four fiscal years next following such three fiscal years and for such additional periods, if any, as may be necessary or desirable for adequate presentation of particular capital projects, and a schedule for the planning and implementation or construction of such capital projects;

(3) A schedule for the next fiscal year of requested appropriations of bond funds from issues of bonds previously authorized;

(4) A report on capital projects which have recently been implemented or completed or are in process of implementation or completion;

(5) A report as to the maintenance of its physical properties and capital equipment;

(6) Such other information as the commission may request.

c. Each State agency shall, when requested, provide the commission with supplemental information in addition to that to be available to the commission under the computerized record keeping of the Department of the Treasury, Bureau of Real Property Management, concerning any real property owned or leased by the agency including its current or future availability for other State uses.

d. A copy of the plan shall also be forwarded to the Division of Budget and Accounting each year upon its completion, and the portion of the plan relating to the first fiscal year thereof shall, to the extent it treats of capital appropriations in the annual budget, constitute the recommendations of the commission with respect to such capital appropriations in the budget for the next fiscal year.

L.1975, c.208, s.3; amended 1979, c.320, s.1; 1985, c.398, s.13; 1995, c.398, s.2; 2009, c.304.



SECTION 3 Outstanding Obligations



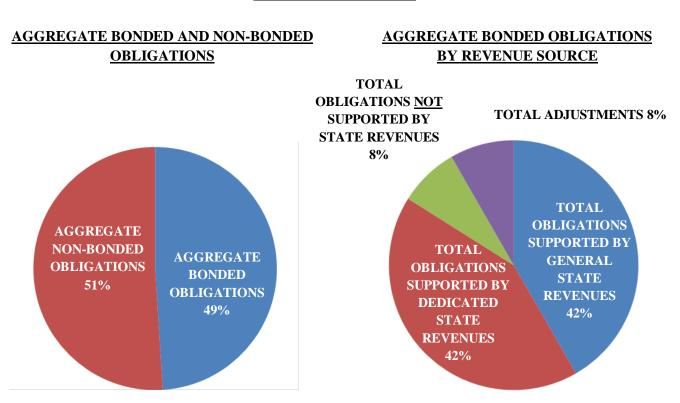
Aggregate Bonded and Non-Bonded Obligations							
	(in Millions)						
	as of	as of	Change From	Percent of Total			
Category	June 30, 2013	June 30, 2014	Prior Year	June 30, 2014			
General Obligations (p. 10)	\$2,400.910	\$2,157.465	(\$243.445)	2.5%			
Obligations Subject to Appropriation (p. 11)	32,573.565	32,955.326	381.761	38.8%			
CAFR Reconciliation* (p. 13)	6,479.852	6,722.493	242.640	7.9%			
Total CAFR Reconciled Bonded Obligations* (p. 13)	41,454.328	41,835.284	380.956	49.3%			
Non-Bonded Obligations* (p.14)	38,206.061	43,032.583	4,826.522	50.7%			
Report Total:	\$79,660.389	\$84,867.867	\$5,207.478	100.0%			

Aggregate Bonded Obligations Supported by State Revenues								
	(in Millions)							
	as of	as of	Change From	Percent of Total				
Category	June 30, 2013	June 30, 2014	Prior Year	June 30, 2014				
General Obligations	\$2,400.910	\$2,157.465	(\$243.445)	6.1%				
Obligations Subject to Appropriation	32,573.565	32,955.326	381.761	93.9%				
Report Total:	\$34,974.475	\$35,112.791	\$138.316	100.0%				

Aggregate Bonded Obligations by Source of State Support							
	(in Millions)						
	as of	as of	Change From	Percent of Total			
Category	June 30, 2013	June 30, 2014	Prior Year	June 30, 2014			
General State Revenues	\$17,600.272	\$17,434.980	(\$165.291)	49.7%			
Dedicated State Revenues	17,374.204	17,677.811	303.607	50.3%			
Report Total	: \$34,974.475	\$35,112.791	\$138.316	100.00%			

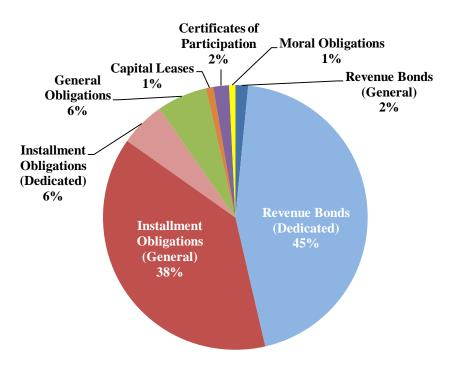
* The FY2014 CAFR has not been issued as of the date of this report.





<u>Outstanding Obligations – Summary Charts</u> (AS OF JUNE 30, 2014)

AGGREGATE OBLIGATIONS SUPPORTED BY GENERAL AND DEDICATED STATE REVENUES





CHANGES IN LONG-TERM OBLIGATIONS (all amounts \$ millions)

BONDED OBLIGATIONS

OBLIGATIONS SUPPORTED BY GENERAL STATE REVENUES GENERAL OBLIGATIONS

BOND ACT (year of enactment in parentheses)	Outstanding June 30, 2013	Additions	Deductions	Outstanding June 30, 2014	Change From Prior Year
Building Our Future (2012)	100.000	-	3.065	96.935	(3.065)
Clean Waters (1976)	0.655	-	0.075	0.580	(0.075)
Dam, Lake, Stream, Flood Control, Water Resources, and Wastewater Treatment Project (2003)	68.645	-	6.645	62.000	(6.645)
Developmental Disabilities Waiting List Reduction and Human Services Facilities Construction (1994)	5.910	-	0.880	5.030	(0.880)
Energy Conservation (1980)	0.060		-	0.060	
Green Acres, Cultural Centers and Historic Preservation (1987)	3.800	-	0.055	3.745	(0.055)
Green Acres, Farmland, Blue Acres, and Historic Preservation (2007)	91.180		0.965	90.215	(0.965)
Green Acres, Farmland and Historic Preservation, and Blue Acres (1995)	14.105	-	1.775	12.330	(1.775)
Green Acres, Water Supply and Floodplain Protection, and Farmland and Historic Preservation (2009)	169.500		5.200	164.300	(5.200)
Hazardous Discharge (1986)	10.000	-	0.305	9.695	(0.305)
Jobs, Education and Competitiveness (1988)	0.780	-	0.380	0.400	(0.380)
Natural Resources (1980)	4.600	-	1.645	2.955	(1.645)
New Jersey Green Acres, Clean Water, Farmland and Historic Preservation (1992)	11.260	-	0.375	10.885	(0.375)
New Jersey Open Space Preservation (1989)	1.925		-	1.925	
Pinelands Infrastructure Trust (1985)	0.535	-	-	0.535	-
Port of New Jersey Revitalization, Dredging, Environmental Cleanup, Lake Restoration, and Delaware Bay Area Economic Development (1996)	74.465	-	1.050	73.415	(1.050)
Public Purpose Buildings and Community-Based Facilities Construction (1989)	0.890	-	0.435	0.455	(0.435)
Refunding (1985)	1,789.800	-	205.990	1,583.810	(205.990)
State Land Acquisition and Development (1978)	0.835	-	0.185	0.650	(0.185)
Statewide Transportation and Local Bridge (1999)	35.460	-	14.010	21.450	(14.010)
Stormwater Management and Combined Sewer Overflow Abatement (1989)	7.930	-	0.410	7.520	(0.410)
Water Supply (1981)	8.575	-	-	8.575	-
TOTAL GENERAL OBLIGATIONS (Subtotal A)	2,400.910	-	243.445	2,157.465	(243.445)



BONDED OBLIGATIONS (continued)

OBLIGATIONS SUPPORTED BY GENERAL STATE REVENUES (continued)

OBLIGATIONS SUBJECT TO APPROPRIATION

-	Outstanding June 30, 2013	Additions	Deductions	Outstanding June 30, 2014	Change From Prior Year
REVENUE BONDS					
BUILDING AUTHORITY					
State Building Revenue	518.525	327.825	304.495	541.855	23.330
TOTAL REVENUE BONDS	518.525	327.825	304.495	541.855	23.330
TOTAL REVENUE BONDS	516.525	327.825	304.495	541.655	23.330
CAPITAL LEASES					
ECONOMIC DEVELOPMENT AUTHORITY					
State Office Buildings Projects	30.405	-	3.720	26.685	(3.720)
HEALTH CARE FACILITIES FINANCING AUTHORITY					
Greystone/ Marlboro Psychiatric Hospital Projects	284.370	-	-	284.370	-
TOTAL CAPITAL LEASES	314.775	-	3.720	311.055	(3.720)
INSTALLMENT OBLIGATIONS					
CHAPTER 12 - COUNTY COLLEGE BONDS					
Various County Bond Issues	207.785	21.170	28.292	200.663	(7.123)
ECONOMIC DEVELOPMENT AUTHORITY					/
Business Employment Incentive Program	70.355	-	24.645	45.710	(24.645)
Department of Human Services Programs	16.030	-	1.820	14.210	(1.820)
Designated Industries Economic Growth and					,
Development	2.745	-	2.745	-	(2.745)
Economic Development (Lafayette Yard Hotel)	13.250	-	1.310	11.940	(1.310)
Economic Recovery Fund	139.938	-	7.037	132.900	(7.037)
Liberty State Park - Park Project	11.105	-	0.810	10.295	(0.810)
Liberty State Park - Science Center Project	79.265	-	3.450	75.815	(3.450)
Municipal Rehabilitation	143.140	-	6.425	136.715	(6.425)
New Jersey Performing Arts Center	15.455	-	5.000	10.455	(5.000)
NJ Transit Light Rail System School Facilities Construction	253.225 8,696.564	-	39.825 1,463.025	213.400 8,772.849	(39.825) 76.285
State Pension Obligation Bonds	8,696.564 2,378.940	1,539.310	1,463.025 56.656	2,322.283	(56.656)
State Police Barracks	2,378.940	-	0.625	6.845	(0.625)
EDUCATIONAL FACILITIES AUTHORITY					, ,
Capital Improvement Fund	358.095	201.810	52.695	507.210	149.115
Dormitory Safety Trust Fund	17.605	-	5.635	11.970	(5.635)
Public Library Project Grant Program	29.220	-	2.335	26.885	(2.335)
Equipment Leasing Fund Program	-	89.340	-	89.340	89.340
Technology Infrastructure Fund	-	38.110	-	38.110	38.110
HEALTH CARE FACILITIES FINANCING AUTHORITY					
Hospital Asset Transformation Program	427.855	-	8.745	419.110	(8.745)
SPORTS AND EXPOSITION AUTHORITY					
State Contract	486.830	-	46.365	440.465	(46.365)
TOTAL INSTALLMENT OBLIGATIONS	13,354.872	1,889.740	1,757.441	13,487.170	132.299
CERTIFICATES OF PARTICIPATION					
James J. Howard Marine Sciences Laboratory	1.085	-	1.085	-	(1.085)
N.J. Transit, Transportation Equipment	738.630	-	67.485	671.145	(67.485)
TOTAL CERTIFICATES OF PARTICIPATION	739.715	-	68.570	671.145	(68.570)
MORAL OBLIGATIONS					
SOUTH JERSEY PORT CORPORATION					
Marine Terminal Revenue	271.475	-	5.185	266.290	(5.185)
	271.475	-	5.185	266.290	(5.185)
					(2.1.00)
TOTAL OBLIGATIONS SUPPORTED BY GENERAL STATE	15 100 262	2 247 EEF	2 120 114	15 077 545	70 161
REVENUES Subject to Appropriation (Subtotal B)	15,199.362	2,217.565	2,139.411	15,277.515	78.154



BONDED OBLIGATIONS (continued)

OBLIGATIONS SUPPORTED BY DEDICATED STATE REVENUES

OBLIGATIONS SUBJECT TO APPROPRIATION (continued)

_	Outstanding June 30, 2013	Additions	Deductions	Outstanding June 30, 2014	Change From Prior Year
REVENUE BONDS					
GARDEN STATE PRESERVATION TRUST					
Open Space Preservation	992.664	-	52.475	940.189	(52.475)
TRANSPORTATION TRUST FUND AUTHORITY					
Transportation System	13,429.811	-	375.155	13,054.656	(375.155)
Transportation Program	920.745	849.200	21.245	1,748.700	827.955
TOTAL REVENUE BONDS	15,343.220	849.200	448.875	15,743.545	400.325
INSTALLMENT OBLIGATIONS					
ECONOMIC DEVELOPMENT AUTHORITY					
Cigarette Tax Revenue	938.205	-	45.710	892.495	(45.710)
Motor Vehicle Commission	106.498	-	51.008	55.490	(51.008)
Motor Vehicle Surcharges Revenue	779.772	-	-	779.772	-
Motor Vehicle Surcharges Revenue - Special Needs					
Housing	206.508	-	-	206.508	-
TOTAL INSTALLMENT OBLIGATIONS	2,030.984	-	96.718	1,934.266	(96.718)
TOTAL OBLIGATIONS SUPPORTED BY DEDICATED					
STATE REVENUES Subject to Appropriation (Subtotal C)	17,374.204	849.200	545.593	17,677.811	303.607

AGGREGATE OBLIGATIONS SUPPORTED BY					
GENERAL AND DEDICATED STATE REVENUES					
(Subtotal A+B+C)	34,974.475	3,066.765	2,928.449	35,112.791	138.316



BONDED OBLIGATIONS (continued)

CAFR RECONCILIATION*

	Outstanding June 30, 2013	Additions	Deductions	Outstanding June 30, 2014	Change From Prior Year
OBLIGATIONS NOT SUPPORTED BY STATE REVEN	UES				
TOBACCO SETTLEMENT FINANCING CORPORATION					
Master Settlement Bonds	3,223.583	-	21.765	3,201.818	(21.765)
TRANSPORTATION TRUST FUND AUTHORITY Federal Grant Anticipation Bonds	64.335	-	11.645	52.690	(11.645)
TOTAL <u>NOT</u> SUPPORTED BY STATE REVENUES	3,287.918	-	33.410	3,254.508	(33.410)
OBLIGATIONS RECORDED ON OTHER ENTITIES' B	DOKS				
INSTALLMENT OBLIGATIONS CHAPTER 12 - COUNTY COLLEGE BONDS					
Various County Bond Issues ECONOMIC DEVELOPMENT AUTHORITY	(207.785)	(21.170)	(28.292)	(200.663)	7.123
Economic Development (Lafayette Yard Hotel)	(13.250)	-	(1.310)	(11.940)	1.310
NJ Transit Light Rail System	(253.225)	-	(39.825)	(213.400)	39.825
EDUCATIONAL FACILITIES AUTHORITY	(400 747)	(00.000)	(4.4.402)	(4.00,04.0)	(54.000)
Capital Improvement Fund Equipment Leasing Fund	(108.747)	(69.266) (22.280)	(14.403)	(163.610) (22.280)	(54.863) (22.280)
Dormitory Safety Trust Fund	(9.352)	(22.200)	(3.061)	(6.291)	(22.280) 3.061
CERTIFICATES OF PARTICIPATION	(0.002)		(0.001)	(0.201)	0.001
N.J. Transit, Transportation Equipment	(738.630)	_	(67.485)	(671.145)	67.485
TOTAL RECORDED ON OTHERS' BOOKS	(1,330.989)	(112.715)	(154.376)	(1,289.329)	41.661
	(1,000.000)	(112.110)	(101.010)	(1,200.020)	11.001
MORAL OBLIGATIONS					
SOUTH JERSEY PORT CORPORATION					
Marine Terminal Revenue	(271.475)	-	(5.185)	(266.290)	5.185
TOTAL MORAL OBLIGATIONS	(271.475)	-	(5.185)	(266.290)	5.185
OTHER BOND ADJUSTMENTS					
BOND DISCOUNT - TSFC	(24.558)	-	(24.558)	-	24.558
BOND ACCRETION	10,163.554	-	171.971	9,991.582	(171.971)
UNAMORTIZED BOND ACCRETION	(7,503.490)	-	(366.683)	(7,136.807)	366.683
UNAMORTIZED BOND PREMIUM STATE EQUIPMENT LINE OF CREDIT	2,067.071 91.821	143.437 26.108	126.644 32.965	2,083.864 84.964	16.793
					(6.857)
TOTAL OTHER BOND ADJUSTMENTS	4,794.398	169.545	(59.660)	5,023.603	229.205
TOTAL CAFR RECONCILIATION (Subtotal D)	6,479.852	56.829	(185.811)	6,722.493	242.640
AGGREGATE BONDED OBLIGATIONS (Subtotal A+B+C+D)	41,454.328	3,123.594	2,742.638	41,835.284	380.956

* The FY2014 CAFR has not been issued as of the date of this report.



NON-BONDED OBLIGATIONS*

-	Outstanding June 30, 2013	Additions	Deductions	Outstanding June 30, 2014	Change From Prior Year
GOVERNMENTAL ACTIVITIES					
Accumulated Sick and Vacation Payable	574.724	323.738	329.660	568.802	(5.922)
Capital Leases	353.929	0.165	37.119	316.975	(36.954)
Loans Payable	1,279.358	-	-	1,279.358	-
Net Pension Obligation**	14,515.981	1,433.348	-	15,949.330	1,433.348
Pollution Remediation Obligation	86.162	-	12.198	73.965	(12.198)
Other Postemployment Benefits	20,176.700	4,951.100	1,554.100	23,573.700	3,397.000
Other	1,219.207	518.321	467.074	1,270.454	51.247
TOTAL GOVERNMENTAL ACTIVITIES	38,206.061	7,226.672	2,400.150	43,032.583	4,826.522
TOTAL NON-BONDED OBLIGATIONS (Subtotal E)	38.206.061	7.226.672	2.400.150	43.032.583	4.826.522

AGGREGATE BONDED & NON- BONDED OBLIGATIONS (Subtotal A+B+C+D+E)*	79,660.389	10,350.266	5,142.788	84,867.867	5,207.478
BUSINESS-TYPE ACTIVITIES* Accumulated Sick and Vacation Payable Advance from Federal Government for U.I. Fund Deposit Fund Contracts	0.984 351.380 332.621	0.392 1,588.729 27.651	0.689 1,940.110 64.001	0.687 - 296.271	(0.297) (351.380) (36.351)
TOTAL BUSINESS-TYPE ACTIVITIES	684.986	1,616.772	2,004.800	296.958	(388.028

* The FY2014 CAFR has not been issued as of the date of this report.

** Per GASB 25 and 27, Net Pension Obligation (NPO) amounts are not developed for multi employer cost sharing plans. Since the Public Employees' Retirement System and Police and Firemen's System are multi employer cost sharing plans the NPO amounts do not include any amounts from these two systems.



PENSION AND OTHER POST-EMPLOYMENT BENEFITS* (all amounts \$ millions)

UNFUNDED ACTUARIAL ACCRUED LIABILITY FOR STATE-ADMINISTERED RETIREMENT SYSTEMS **

	Outstanding June 30, 2012	Outstanding June 30, 2013	Change From Prior Year
STATE PENSION PLANS			
PERS	9,871.5	10,802.2	930.7
TPAF	21,423.1	23,039.5	1,616.4
PFRS	1,952.9	2,154.8	201.9
CP&FPF	1.7	0.5	(1.2)
SPRS	798.0	924.0	126.0
JRS	326.7	361.9	35.2
POPF	(3.6)	(3.5)	0.1
TOTAL STATE PENSION PLANS	34,370.3	37,279.4	2,909.1

UNFUNDED ACTUARIAL ACCRUED LIABILITIES FOR POST-RETIREMENT MEDICAL BENEFITS

-	Outstanding June 30, 2012	Outstanding June 30, 2013	Change From Prior Year
STATE & STATE EDUCATION	51,502.6	53,000.1	1,497.5
TOTAL POST-RETIREMENT MEDICAL	51,502.6	53,000.1	1,497.5
AGGREGATE PENSION AND POST-			
RETIREMENT MEDICAL	85,872.9	90,279.5	4,406.6

* Actuarial Reports for the Fiscal Year Ended June 30, 2014 have not been issued as of the date of this report. Therefore, data is provided for FY 2013 with comparative data for FY 2012.

** Pension data included on this page is consistent with the requirements of GASB 25 and 27 whereas data reflected later in the report beginning on page 74 is developed per the requirements of GASB 67 – the new pension financial reporting standard.



10-Year History of Outstanding Obligations										
		2014*		2013		2012		2011		2010
Bonded Obligations										
General Obligation Bonds	\$	2,157.465	\$	2,400.910	\$	2,384.665	\$	2,566.895	\$	2,596.740
Revenue Bonds Payable		21,956.915		21,544.905		20,698.950		19,770.565		18,576.710
Capital Leases		311.055		314.775		212.700		232.565		251.460
Installment Obligations		18,081.143		18,243.358		18,293.915		18,714.603		18,968.688
Certificates of Participation and State Line of Credit		84.964		92.906		100.314		85.413		30.546
Tobacco Settlement Financing Corporation		4,296.685		4,293.892		4,444.092		4,469.033		4,492.958
Unamortized Interest on Capital Appreciation Bonds		(7,136.807)		(7,503.490)		(7,863.770)		(8,216.199)		(8,556.994)
Unamortized Premium		2,083.864		2,067.071		1,518.506		1,403.949		1,323.722
Aggregate Bonded Obligations	\$	41,835.284	\$	41,454.328	\$	39,789.372	\$	39,026.824	\$	37,683.830
Annual Percent Change		0.92%		4.18%		1.95%		3.56%		3.79%
Non-Bonded Obligations										
Accumulated Sick and Vacation Payable	\$	568.802	\$	574.724	\$	606.047	\$	623.185	\$	566.750
Capital Leases		316.975		353.929		379.352		311.219		351.766
Loans Payable		1,279.358		1,279.358		1,279.358		1,279.358		1,279.358
Net Other Postemployment Benefits (OPEB) Obligation		23,573.700		20,176.700		16,818.300		13,501.000		10,028.800
Net Pension Obligation		15,949.330		14,515.981		12,838.529		10,857.719		8,403.007
Pollution Remediation		73.965		86.162		92.175		80.400		92.654
Other		1,270.454		1,219.207		982.145		340.255		300.926
Aggregate Non-Bonded Obligations		43,032.583		38,206.061		32,995.906		26,993.137		21,023.261
Aggregate Bonded and Non-Bonded Obligations	\$	84,867.867	\$	79,660.389	\$	72,785.278	\$	66,019.961	\$	58,707.091
Pensions and Other Post-Employment Obligations		2014		2013		2012		2011		2010
Total State-Administered Retirement Systems		N/A	\$	37,279.400	\$	34,370.300	\$	30,108.100	\$	25,635.400
Total Post-Retirement Medical and Other Benefits		N/A		53,000.100		51,502.600		48,949.700		59,282.000
Aggregate Pension and Post-Employment Benefits		N/A	\$	90,279.500	\$	85,872.900	\$	79,057.800	\$	84,917.400

* The FY2014 CAFR has not been issued as of the date of this report.



10-Year Histor	y of Outstand	ling Obligatio	ons		
	2009	2008	2007	2006	2005
Bonded Obligations					
General Obligation Bonds	\$ 2,526.710	\$ 2,818.535	\$ 2,864.690	\$ 3,132.755	\$ 3,156.375
Revenue Bonds Payable	16,838.010	13,702.395	12,739.620	12,975.955	7,856.005
Capital Leases	269.440	286.555	297.830	308.575	130.340
Installment Obligations	18,716.431	18,218.030	17,185.158	16,896.002	15,373.185
Certificates of Participation and State Line of Credit	35.130	54.708	58.836	60.559	66.148
Tobacco Settlement Financing Corporation	4,524.563	4,591.409	4,643.694	3,248.580	3,280.155
Unamortized Interest on Capital Appreciation Bonds	(7,960.065)	(6,347.598)	(6,522.644)	(5,673.484)	(3,211.862)
Unamortized Premium	1,356.541	1,412.761	1,397.407	1,500.850	1,204.377
Aggregate Bonded Obligations	\$ 36,306.760	\$ 34,736.795	\$ 32,664.591	\$ 32,449.792	\$ 27,854.723
Annual Percent Change	4.52%	6.34%	0.66%	16.50%	21.09%
Non-Bonded Obligations					
Accumulated Sick and Vacation Payable	\$ 635.820	\$ 595.856	\$ 578.527	\$ 518.561	\$ 488.913
Capital Leases	379.729	410.552	384.982	430.768	538.926
Loans Payable	1,279.358	1,279.358	1,279.358	1,279.358	1,279.358
Net Other Postemployment Benefits (OPEB) Obligation	6,636.300	3,177.400	-	-	-
Net Pension Obligation	6,365.698	4,759.367	3,761.279	2,953.944	1,796.799
Pollution Remediation	101.829	-	-	-	-
Other	304.727	276.655	251.089	417.733	397.545
Aggregate Non-Bonded Obligations	15,703.461	10,499.188	6,255.235	5,600.364	4,501.541
Aggregate Bonded and Non-Bonded Obligations	\$ 52,010.221	\$ 45,235.983	\$ 38,919.826	\$ 38,050.156	\$ 32,356.264
Pensions and Other Post-Employment Obligations	2009	2008	2007	2006	2005
Total State-Administered Retirement Systems	\$ 30,726.700	\$ 23,045.000	\$ 19,222.400	\$ 16,607.000	\$ 13,041.400
Total Post-Retirement Medical and Other Benefits	56,782.500	55,913.500	50,649.500	58,059.000	N/A
Aggregate Pension and Post-Employment Benefits	\$ 87,509.200	\$ 78,958.500	\$ 69,871.900	\$ 74,666.000	N/A



Legislatively Authorized by	ut Unissued D	ebt (in Millio	ons)					
	Year	A	mount	Unissued as of					
Debt Program	Authorized		thorized	6/	30/2014		30/2013	Di	fference
General Obligation Bonds									
Building Our Future	2012	\$	750.0	\$	650.0	\$	650.0	\$	-
Clean Waters	1976		120.0		3.4		3.4		-
Dam, Lake, Stream, Flood Control, Water Resources, and Wastewater									
Treatment Project	2003		200.0		38.8		38.8		-
Energy Conservation	1980		50.0		1.6		1.6		-
Green Acres, Cultural Centers and Historic Preservation	1987		100.0		1.0		1.0		-
Green Acres, Farmland, Blue Acres, and Historic Preservation	2007		200.0		27.5		27.5		-
Green Acres, Farmland and Historic Preservation, and Blue Acres	1995		340.0		18.0		18.0		-
Green Acres, Water Supply and Floodplain Protection, and Farmland									
and Historic Preservation	2009		400.0		230.5		230.5		-
Hazardous Discharge	1981		100.0		43.0		43.0		-
Hazardous Discharge	1986		200.0		38.0		38.0		-
Natural Resources	1980		145.0		9.6		9.6		-
New Jersey Green Acres	1983		135.0		14.5		14.5		-
New Jersey Green Acres, Clean Water, Farmland and Historic									
Preservation	1992		345.0		12.9		12.9		-
New Jersey Open Space Preservation	1989		300.0		22.6		22.6		-
Pinelands Infrastructure Trust	1985		30.0		6.8		6.8		-
Port of New Jersey Revitalization, Dredging, Environmental Cleanup,									
Lake Restoration, and Delaware Bay Area Economic Development	1996		300.0		87.5		87.5		-
Public Purpose Buildings and Community-Based Facilities Construction	1989		125.0		5.0		5.0		-
Stormwater Management and Combined Sewer Overflow Abatement	1989		50.0		9.5		9.5		-
Water Supply	1981		350.0		73.2		73.2		-
Total General Obligation Bonds		\$	4,240.0	\$	1,293.2	\$	1,293.2	\$	-
Revenue Bonds Payable									
Transportation Trust Fund Authority									
Transportation Program Bonds	2012		3,458.3		1,688.4		2,537.6		(849.2
Total Revenue Bonds Payable	-	\$	3,458.3	\$	1,688.4	\$	2,537.6	\$	(849.2)
Installment Obligations									
Economic Development Authority									
Market Transition Facility	1994	\$	750.0	\$	44.7	\$	44.7	\$	-
School Facilities Construction	2000		8,600.0		454.1		454.1		-
School Facilities Construction	2008		3,950.0		3,012.0		3,072.0		(60.0)
Stem Cell, Life Sciences, and Biomedical Research Facilities	2006		270.0		270.0		270.0		-
Educational Facilities Authority									
Dormitory Safety Trust Fund	2000		90.0		10.8		10.8		-
Higher Education Capital Improvement Fund	1999		550.0		42.8		191.9		(149.1
Higher Education Equipment Leasing Fund	1993		100.0		10.7		100.0		(89.3)
Higher Education Facilities Trust Fund	1993		220.0		220.0		220.0		-
Higher Education Technology Infrastructure Fund	1997		55.0		16.9		55.0		(38.1
Public Library Project Fund Total Installment Obligations	1999	\$	45.0 14,630.0	\$	18.1 4,100.1	\$	15.8 4,434.3	\$	2.3
Grand Total		\$	22,328.3	\$	7,081.7	\$	8,265.1	\$	(1,183.4)



SECTION 4 Annual Debt Service Supported by State Revenue



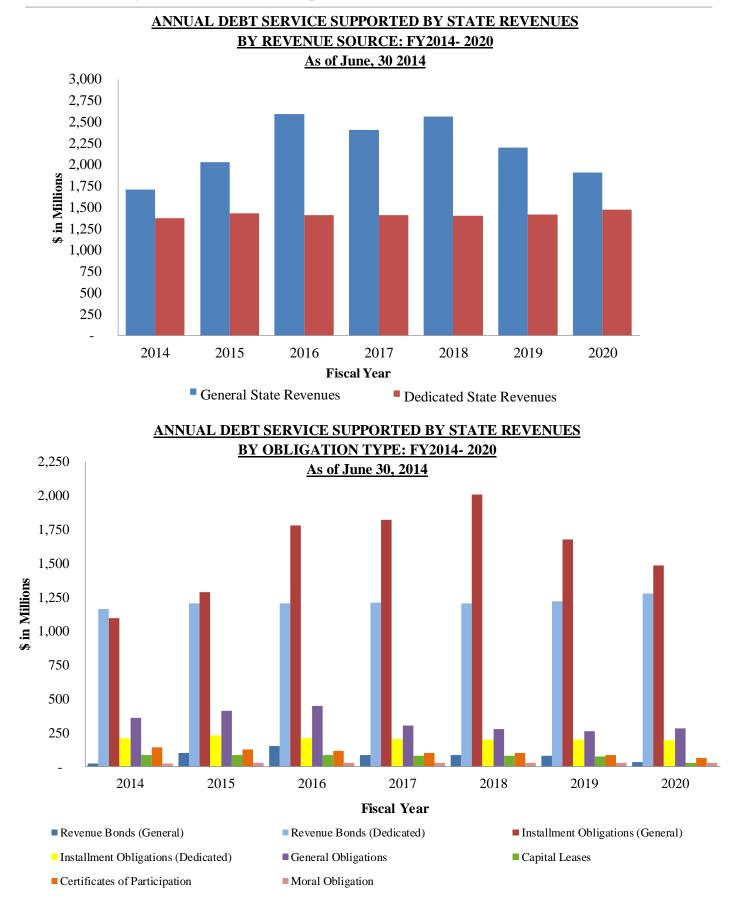
Summary of Annual Debt Service Supported by State Revenues by Revenue Source (in Millions) As of June 30, 2014										
Category	2014	2015	2016	2017	2018	2019	2020			
Total Debt Service Supported by <u>General</u> State Revenues(*)(**)	\$1,709.168	\$2,027.817	\$2,576.078	\$2,394.484	\$2,546.531	\$2,182.919	\$1,932.459			
Total Debt Service Supported by <u>Dedicated</u> State Revenues	1,370.758	1,429.229	1,409.198	1,410.614	1,401.595	1,413.812	1,469.723			
Report Total:	\$3,079.927	\$3,457.045	\$3,985.276	\$3,805.098	\$3,948.126	\$3,596.730	\$3,402.182			

Summary of Annual Debt Service Supported by State Revenues by Obligation Type (in Millions)											
As of June 30, 2014											
Category	2014	2015	2016	2017	2018	2019	2020				
General Obligations	\$355.267	\$408.597	\$445.835	\$302.363	\$273.737	\$261.208	\$280.400				
Revenue Bonds (General)**	18.656	101.008	148.656	82.873	83.179	80.377	29.395				
Capital Leases	82.650	85.787	81.509	79.920	77.744	75.172	66.580				
Installment Obligations											
(General)*	1,091.963	1,284.183	1,760.306	1,803.583	1,989.748	1,659.510	1,467.220				
Certificates of Participation	139.900	123.299	114.871	100.819	97.248	81.853	64.220				
Moral Obligation	20.733	24.943	24.901	24.926	24.875	24.799	24.644				
Revenue Bonds (Dedicated)	1,163.303	1,202.414	1,202.304	1,207.168	1,204.742	1,219.228	1,278.183				
Installment Obligations											
(Dedicated)	207.455	226.814	206.894	203.446	196.853	194.583	191.540				
Report Total:	\$3,079.927	\$3,457.045	\$3,985.276	\$3,805.098	\$3,948.126	\$3,596.730	\$3,402.182				

* Debt service in FY2016 includes \$47.62 million 2013 Bond Anticipation Note principal, which the NJBA expects to refund prior to maturity.

** Debt Service figures for the Economic Development Authority's School Facilities Construction program includes principal on floating rate notes, which the EDA expects to refund prior to maturity. The EDA's FRNs consist of the following: \$242.495 million 2011 Series E maturing in FY2016; \$285.62 million 2011 Series C, D, E and F maturing in FY2018; \$119.06 million Series G maturing in in FY2015; \$119.06 million Series H maturing in FY2017; and \$60.85, \$89.58 and \$230.085 Series I maturing in FY2025, FY2027 and FY2028, respectively.







ANNUAL DEBT SERVICE SUPPORTED BY STATE REVENUES (\$ in Millions)

DEBT SERVICE SUPPORTED BY GENERAL STATE REVENUES

<u>As of June 30, 2014</u>												
-	2014	2015	2016	2017	2018	2019	2020					
GENERAL OBLIGATIONS	355.267	408.597	445.835	302.363	273.737	261.208	280.400					
OBLIGATIONS SUBJECT TO APPROPRIATIO	N											
REVENUE BONDS												
BUILDING AUTHORITY												
State Building Revenue*	18.656	101.008	148.656	82.873	83.179	80.377	29.395					
TOTAL REVENUE BONDS	18.656	101.008	148.656	82.873	83.179	80.377	29.395					
CAPITAL LEASES												
ECONOMIC DEVELOPMENT AUTHORITY												
State Office Buildings Projects	5.259	5.264	5.258	5.262	5.256	5.264	5.250					
HEALTH CARE FACILITIES FINANCING AUTHORIT	Y											
Greystone/Marlboro Psychiatric Hospital Proj.	11.714	21.437	21.436	21.435	21.436	21.433	21.434					
NON-BONDED PROPERTY LEASES	65.677	59.086	54.815	53.222	51.052	48.475	39.896					
TOTAL CAPITAL LEASES	82.650	85.787	81.509	79.920	77.744	75.172	66.580					
INSTALLMENT OBLIGATIONS												
CHAPTER 12 - COUNTY COLLEGE BONDS												
Various County College Bonds	35.529	34.743	32.207	29.894	25.785	23.259	21.215					
ECONOMIC DEVELOPMENT AUTHORITY												
Business Employment Incentive Program	27.916	27.803	20.262	-	-	-	-					
Department of Human Services Program	2.649	2.512	2.378	2.042	1.893	1.403	1.319					
Designated Industries Economic Growth and Development	2.888	-	-	-	-	-	-					
Economic Development (Lafayette Yard Hotel)	2.013	2.115	2.218	2.332	2.450	2.569	2.700					
Economic Recovery Fund	25.605	25.602	25.595	26.093	26.599	26.599	26.600					
Liberty State Park - Park Project	1.447	1.496	1.534	1.583	1.624	1.675	1.724					
Liberty State Park - Science Center Project	7.348	7.300	8.240	8.114	8.113	8.114	8.111					
Municipal Rehabilitation	14.111	14.113	14.113	14.113	14.110	14.111	14.110					
New Jersey Performing Arts Center	5.563	5.545	5.530	-	-	-	-					
N.J. Transit Light Rail System	52.370	51.809	51.228	50.616	49.982	41.345	-					
School Facilities Construction**	440.840	587.738	1,061.688	1,089.750	1,251.888	902.740	733.532					
State Pension Funding	316.710	341.727	348.604	397.473	426.645	459.826	493.391					
State Police Barracks	0.953	0.954	0.954	0.954	0.952	0.955	0.954					
EDUCATIONAL FACILITIES AUTHORITY												
Equipment Leasing Fund	-	16.573	16.572	16.565	16.342	14.432	8.213					
Technology Infrastructure Fund	-	3.736	3.736	3.732	3.732	3.732	3.731					
Capital Improvement Fund	43.883	50.211	57.395	57.400	57.390	57.399	57.392					
Dormitory Safety Trust Fund	6.489	6.225	5.942	0.389	0.365	-	-					
Public Library Project Grant Program	3.763	3.751	3.756	3.735	3.730	3.727	3.725					
HEALTH CARE FACILITIES FINANCING AUTHORIT		24.960	33.045	22.054	24.061	24.064	24.062					
Hospital Asset Transformation Program	31.036	31.869	33.045	33.851	34.061	34.064	34.063					
SPORTS AND EXPOSITION AUTHORITY State Contract	70.849	68.359	65.308	64.947	64.088	63.561	56.439					
	1,091.963	1,284.183	1,760.306	1,803.583	1,989.748	1,659.510	1,467.220					
	1,001.000	1,204.100	1,700.000	1,000.000	1,505.740	1,000.010	1,407.220					
CERTIFICATES OF PARTICIPATION												
James J. Howard Marine Sciences Laboratory	1.134	-	-	-	-	-	-					
N.J. Transit, Transportation Equipment	104.707	88.218	88.859	84.654	87.704	81.853	64.220					
	34.058	35.081	26.012	16.165	9.544	-	-					
TOTAL CERTIFICATES OF PARTICIPATION	139.900	123.299	114.871	100.819	97.248	81.853	64.220					
MORAL OBLIGATIONS												
SOUTH JERSEY PORT CORPORATION												
Marine Terminal Revenue	20.733	24.943	24.901	24.926	24.875	24.799	24.644					
TOTAL MORAL OBLIGATIONS	20.733	24.943	24.901	24.926	24.875	24.799	24.644					
TOTAL DEBT SERVICE SUPPORTED BY												
GENERAL STATE REVENUES	1,709.168	2,027.817	2,576.078	2,394.484	2,546.531	2,182.919	1,932.459					



DEBT SERVICE SUPPORTED BY DEDICATED STATE REVENUES

	As	of June 30, 2	<u>014</u>				
-	2014	2015	2016	2017	2018	2019	2020
OBLIGATIONS SUBJECT TO APPROPRIATIO	N						
REVENUE BONDS							
GARDEN STATE PRESERVATION TRUST							
Open Space Preservation	97.638	97.638	97.637	97.639	97.637	97.639	97.640
TRANSPORTATION TRUST FUND AUTHORITY							
Transportation System	967.384	984.443	984.334	989.197	986.770	1,001.254	1,060.209
Transportation Program	98.282	120.333	120.333	120.332	120.335	120.335	120.334
TOTAL REVENUE BONDS	1,163.303	1,202.414	1,202.304	1,207.168	1,204.742	1,219.228	1,278.183
INSTALLMENT OBLIGATIONS							
ECONOMIC DEVELOPMENT AUTHORITY							
Motor Vehicle Commission	73.325	73.325	11.280	-	-	-	-
Motor Vehicle Surcharges Revenue	36.589	36.589	65.656	65.605	65.567	66.437	66.432
Motor Vehicle Surcharges Revenue - Special							
Needs Housing	5.546	5.546	22.096	33.381	33.376	33.361	33.366
Cigarette Tax Revenue	91.995	111.354	107.862	104.460	97.911	94.786	91.742
TOTAL INSTALLMENT OBLIGATIONS	207.455	226.814	206.894	203.446	196.853	194.583	191.540
TOTAL DEBT SERVICE SUPPORTED BY							
DEDICATED STATE REVENUES	1,370.758	1,429.229	1,409.198	1,410.614	1,401.595	1,413.812	1,469.723
AGGREGATE DEBT SERVICE SUPPORTED							
BY STATE REVENUES	3,079.927	3,457.045	3,985.276	3,805.098	3,948.126	3,596.730	3,402.182
BREAKDOWN:							
TOTAL PRINCIPAL	1,317.267	1,670.468	2,285.999	2,146.731	2,347.468	2,042.243	1,906.733
TOTAL INTEREST	1,762.659	1,786.577	1,699.278	1,658.367	1,600.659	1,554.488	1,495.450

* Debt service in FY2016 includes \$47.62 million 2013 Bond Anticipation Note principal, which the NJBA expects to refund prior to maturity.

** Debt Service figures for the Economic Development Authority's School Facilities Construction program includes principal on floating rate notes, which the EDA expects to refund prior to maturity. The EDA's FRNs consist of the following: \$242.495 million 2011 Series E maturing in FY2016; \$285.62 million 2011 Series C, D, E and F maturing in FY2018; \$119.06 million Series G maturing in in FY2015; \$119.06 million Series H maturing in FY2017; and \$60.85, \$89.58 and \$230.085 Series I maturing in FY2025, FY2027 and FY2028, respectively.



SECTION 5 Obligation Profiles



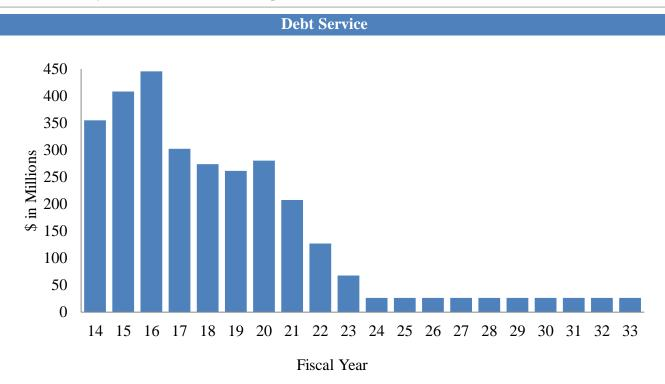
General Obligations of the State are authorized from time to time by acts of the State Legislature, subject to approval by voter referendum. Each such "Bond Act" sets forth the authorized amounts and purposes of the bonds, as well as certain parameters for issuing the bonds, such as maximum term. Purposes for bond issues have included open space and farmland preservation, water supply protection, transportation, higher education, port development, economic development, hazardous waste remediation, and many other public purposes.

Certain decisions relating to the bond sale, including the setting of interest rates and amortization of the bonds, are delegated to the "Issuing Officials" of the State, comprising the Governor, Treasurer and Director of the Division of Budget and Accounting. The State Treasurer is directed to hold and invest the proceeds of the bond sale pending their expenditure in separate funds as established in the Bond Act. The Refunding Bond Act of 1985 sets forth the procedures and parameters for issuing refunding bonds issued under any other Bond Act.

The Bond Acts provide that the bonds authorized represent a debt of the State, and the faith and credit of the State are pledged to their repayment.

		Bonds Outstanding		
			Par Amount	Final
Date of Issue	Series	Par Amount Issued	Outstanding	Maturity Date
October 18, 2001	Refunding H	588,665,000	339,215,000	July 1, 2019
August 7, 2002	Various Purposes	395,000,000	20,965,000	August 1, 2014
October 7, 2003	Refunding K	159,385,000	50,250,000	July 15, 2018
April 15, 2004	Various Purposes	215,000,000	27,950,000	April 1, 2023
January 26, 2005	Refunding L	352,780,000	307,405,000	July 15, 2019
May 3, 2005	Refunding M	119,615,000	70,705,000	July 15, 2019
November 17, 2005	Refunding N	203,280,000	104,470,000	July 15, 2019
December 13, 2007	Various Purposes	240,000,000	98,700,000	June 1, 2022
June 12, 2009	Refunding O	228,760,000	151,345,000	August 1, 2022
December 17, 2009	Various Purposes	209,150,000	86,775,000	June 1, 2023
October 13, 2010	Refunding Q	523,330,000	487,165,000	August 15, 2021
October 13, 2010	Refunding R	63,255,000	63,255,000	August 15, 2014
November 17, 2010	Refunding S	82,625,000	10,000,000	February 15, 2016
May 23, 2013	Various Purposes	350,000,000	339,265,000	June 1, 2033
	Total	\$3,730,845,000	\$2,157,465,000	



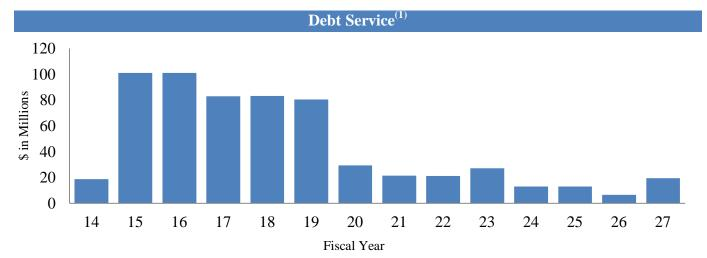




Building Authority New Jossey authority						
Authorizing Legislation	Underlying Ratings (as of June 30, 2014)					
(P.L. 1981, c. 120)	Revenue Bonds	Moody's "A2"	S&P "A"	Fitch "A"		
Overview						

The New Jersey Building Authority was created in 1981 and established in the Department of the Treasury for the purpose of financing, acquiring, constructing, reconstructing, rehabilitating, and improving office buildings and related facilities for use by State agencies. The NJBA's role has since been expanded to include the design and construction of correctional facilities as well as the restoration and renovation of historic public buildings. Debt service on the bonds is payable pursuant to a lease between the State Treasurer and the Authority, subject to appropriation by the State Legislature.

		Bonds Outstandi	ng	
	a •	Par Amount	Par Amount	
Date of Issue	Series	Issued	Outstanding	Final Maturity Date
December 14, 2004	2004B (Ref)	48,795,000	11,295,000	December 15, 2016
August 17, 2006	2006A	48,745,000	33,635,000	June 15, 2027
November 15, 2007	2007A	96,665,000	29,165,000	June 15, 2025
November 15, 2007	2007B (Ref)	119,675,000	32,975,000	June 15, 2018
June 11, 2009	2009A (Ref)	90,470,000	52,270,000	December 15, 2026
December 1, 2009	2009B (Ref)	30,925,000	26,240,000	December 15, 2022
November 22, 2011	2011A (Ref)	54,435,000	28,450,000	June 15, 2016
November 22, 2013	2013A (Ref)	258,580,000	258,580,000	June 15, 2027
November 22, 2013	2013B (Ref)	21,265,000	21,625,000	June 15, 2018
November 22, 2013	2013 BANs	47,620,000	47,620,000	June 15, 2016
	Total	\$817,175,000	\$541,855,000	



(1) Debt service in FY2016 excludes 2013 Bond Anticipation Note principal as the NJBA expects to refund these notes prior to maturity.



EDA – Business Employment Incentive Program

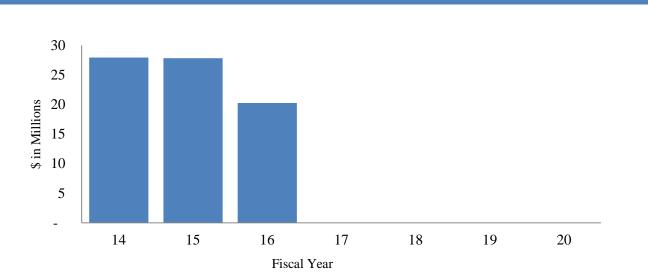
Authorizing Legislation	CAFR Category	Underlying Ratings (as of June 30, 2014)			
(P.L. 1996, c. 26) (P.L. 2003, c. 166)	Installment Obligations	Moody's "A2"	S&P "A"	Fitch "A"	
	Overview				

Overview

The Business Employment Incentive Act of 1996 authorized the EDA to award grants to businesses that are expanding or relocating within the State. The Act was amended in 2003 to allow the EDA to issue bonds to finance the grants as well as modify some of the specific terms and conditions of the grants. Under the 2003 amendment, most businesses must generate 25 new jobs two years from the effective date of the agreement to be eligible for the grants. However, if the business falls into certain categories such as high-technology, biotechnology or advance materials, the business must generate 10 new positions in two years. The grant amounts are between 10 and 50 percent of the state income taxes withheld on the newly created jobs or between 10 and 30 percent of the estimated tax of partners of an eligible partnership. Debt service on the bonds is payable pursuant to a contract between the State Treasurer and the EDA, subject to appropriation by the State Legislature.

		Bonds Outstanding		
Date of Issue	Series	Par Amount Issued	Par Amount Outstanding	Final Maturity Date
October 29, 2004	2004B	43,665,000	7,275,000	November 1, 2014
October 25, 2005	2005A	78,150,000	19,285,000	November 1, 2015
October 25, 2005	2005B	79,000,000	19,150,000	November 1, 2015
	Total	\$200,815,000	\$45,710,000	

Debt Service



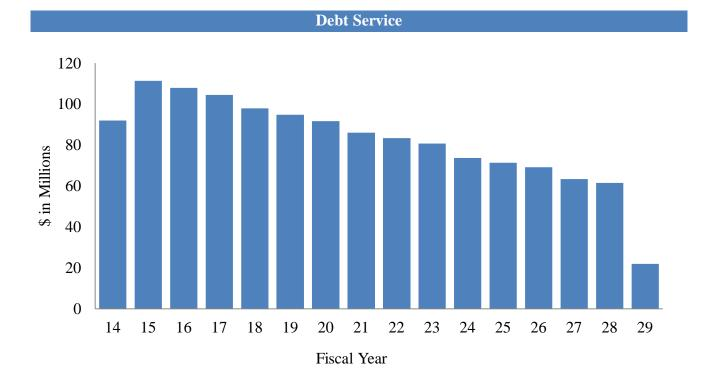


eda 🎄

EDA – Cigarette Tax F		A New June 2				
Authorizing Legislation	CAFR Category Underlying Ratings (as of June 30, 2014)			C		
(P.L. 2004, c.68)	Installment Obligations	Moody's S&P Fi "Baa1" "BBB+" "BB				
Overview						

The Cigarette Tax Securitization Act authorized the EDA to issue bonds payable from, and secured by, a dedicated portion of cigarette tax revenues received by the State each fiscal year. The dedicated portion is equivalent to the revenue collected by the State from \$0.0325 per cigarette. The Act also authorized the State Treasurer to use the proceeds of the bond issue for any legal purpose for which moneys on deposit in the General Fund may be used. Debt service on the bonds is payable pursuant to a contract between the EDA and the State Treasurer, subject to appropriation by the State Legislature.

		Bonds Outstanding		
Date of Issue	Series	Par Amount Issued	Par Amount Outstanding	Final Maturity Date
April 18, 2012	2012(Ref)	\$1,041,745,000	\$892,495,000	June 15, 2029
	Total	\$1,041,745,000	\$892,495,000	

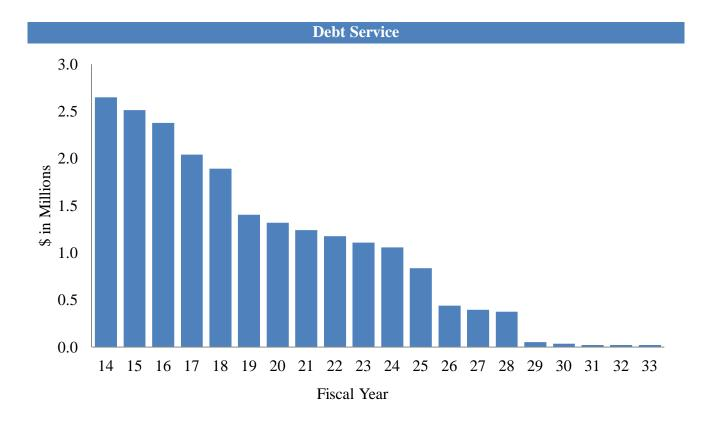




EDA – Department of		New Jersey Econ	DANIC DEVELOPMENT AUTHORITY			
Authorizing Legislation	CAFR Category	Underlying Ratings (as of June 30, 2014)				
(P.L. 1974, c. 80)	Installment Obligations	Moody'sS&PFitcN/R"A"N/F				
Overview						

The EDA has issued bonds to finance loans to various nonprofit corporations which provide certain social services, including mental health, youth and developmentally disabled. The payment of debt service on these bonds as well as the payment of certain other expenses incurred by the social service providers is made by the State pursuant to service contracts between the State Department of Human Services and these providers, subject to appropriation by the State Legislature. The contracts have one-year terms and are subject to annual renewal.

		Bonds Outstanding		
Date of Issue	Series	Par Amount Issued	Par Amount Outstanding	Final Maturity Date
December 15, 1999	1999A	\$8,810,000	\$3,805,000	July 1, 2024
December 15, 1999	1999B(Ref)	6,670,000	1,400,000	July 1, 2017
June 26, 2002	2002(Ref)	24,750,000	9,005,000	July 1, 2032
	Total	\$40,230,000	\$14,210,000	





EDA – Designated Industries Economic Growth and Development



Authorizing Legislation	CAFR Category	Underlying Ratings (as of June 30, 2014)				
(P.L. 2003, c, 166) (P.L. 2003, c. 274)	Installment Obligations		S&P N/A	Fitch N/A		
Overview						

The EDA has issued bonds to provide funds to certain designated industries that have the greatest potential to create jobs and promote State development strategies. Initiatives funded under this program include: encouraging the growth of certain high-technology and biotechnology industries; improving grants to targeted economic clusters; promoting smart growth strategies; and supporting economic growth along the Pennsylvania border. Debt service on the bonds is payable pursuant to a contract between the EDA and the State Treasurer, subject to appropriation by the State Legislature. These bonds reached final maturity during Fiscal Year 2014 and will not be included in future Debt Reports.

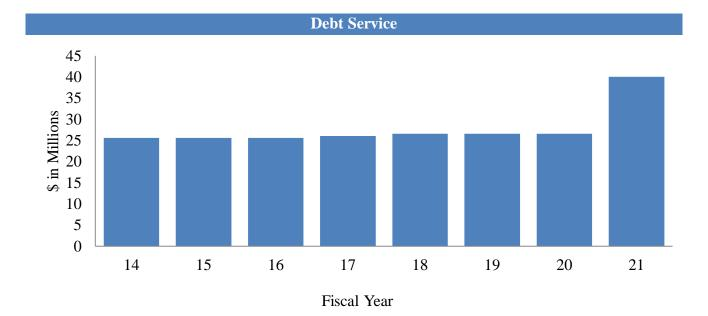
			Bonds	Outstandin	l <u>g</u> Par Am	ount	
Date of	Issue	Series	Par Amount	Issued	Outstan		Final Maturity Date
April 22	, 2004	2004A	\$50,6	50,000		\$0	March 1, 2014
		Total	\$50,6	50,000		\$0	
			Deb	t Service			
5							
4							
st							
\$ in Willions 3							
Mi							
.⊑ 2 ∻							
1							
1							
0							
	14	15	16	17	18	19	20
	Fiscal Year						



EDA – Economic Rec						
Authorizing Legislation	CAFR Category	Underlying Ratings (as of June 30, 2014)				
(P.L. 1992, c. 16)	Installment Obligations	ns Moody's S&P "A2" "A"		Fitch N/R		
Overview						

The Economic Recovery Fund Act of 1992 established the Economic Recovery Fund to provide a source of funds for economic development projects, to establish new programs to assist small business, and to leverage funds for economic recovery through such mechanisms as public-private partnerships, grants, guarantees and direct loans. The Act also authorized the EDA to issue bonds for the purposes of the Economic Recovery Fund. Pursuant to the Act, the EDA and the State Treasurer entered into an agreement through which the EDA has agreed to undertake the financing of certain projects and the State Treasurer has agreed to credit the Fund from the General Fund amounts equivalent to payments due to the State under an agreement with the Port Authority of New York and New Jersey. Debt service on the bonds is payable from such amounts provided under the State contract, subject to appropriation by the State Legislature.

		Bonds Outstanding		
Date of Issue	Series	Par Amount Issued	Par Amount Outstanding	Final Maturity Date
October 1, 1992	1992A	\$182,762,869	\$91,929,098	March 15, 2021
October 6, 2003	2003A(Ref)	62,021,361	40,971,361	March 15, 2021
	Total	\$244,784,230	\$132,900,459	





EDA – Economic Development (Lafayette Yard Hotel)

Authorizing Legislation	CAFR Category	Underlying Ratings (as of June 30, 2014)			
(P.L. 1974, c. 80)	Not Included in CAFR	Moody's "A2"	S&P "A"	Fitch "A"	
Overview					

The EDA has issued bonds to refund and defease a portion of the City of Trenton's outstanding Hotel/Conference Center Project Revenue Bonds, Refunding Series 2001 (City of Trenton Guaranteed). The original bonds funded a portion of the cost of constructing a hotel and conference center in the City of Trenton. The bonds are secured by Payments In Lieu Of Taxes (PILOT) made by the EDA in connection with certain real estate it owns to the City of Trenton, which has pledged and assigned its right to receive such payments to a trustee bank on behalf of the bondholders. Pursuant to a lease of the property between the State Treasurer and the EDA, the State makes additional rent payments to the EDA equivalent to the PILOT payment, subject to annual appropriation by the State Legislature.

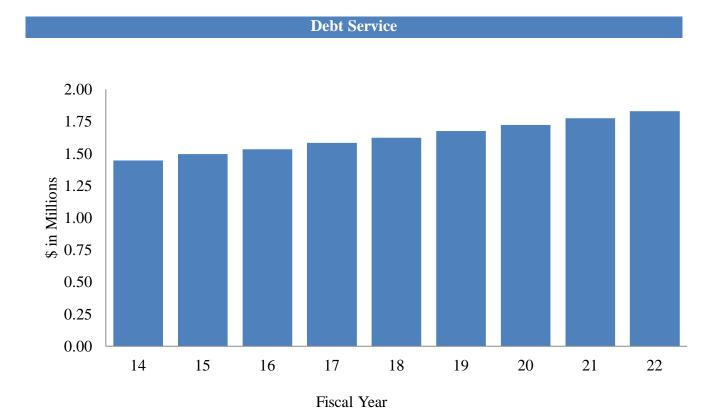
Date of Is	56110	Series	<u>Bonds (</u> Par Amount l	Dutstanding	g Par Amou Outstandir		Final Maturity	z Doto
March 29,		2007	\$18,25		\$11,940,	_	April 1, 20	
		Total	\$18,25	50,000	\$11,940,	000		
			Debt	Service				
3.0								
2.5								
su 2.0								
su 2.0 IIIII 1.5 IIII 1.0								
.≘ ∽ 1.0								
0.5								
0.0	14	15	16	17	10	10	20	
	14	15	16	17	18	19	20	
			Fis	cal Year				



EDA – Liberty State P		NEW JERSEY ECO			
Authorizing Legislation	CAFR Category	Underlying Ratings (as of June 30, 2014)		C	
(P.L. 1974, c. 80)	Installment Obligations	Moody's "A2"	S&P "A"	Fitch "A"	
Overview					

The EDA has issued bonds for (i) the construction of a parking lot adjacent to the Liberty Science Center, (ii) the expansion and renovation of another parking lot at Liberty State Park, (iii) the acquisition and development of a system for transporting park visitors between attractions and (iv) acquisition and construction of various infrastructure, landscaping, active recreation and open space elements in the park. Debt service on the bonds is payable pursuant to a lease between the EDA and the State Treasurer, subject to appropriation by the State Legislature.

		Bonds Outstanding		
Date of Issue	Series	Par Amount Issued	Par Amount Outstanding	Final Maturity Date
May 3, 1996	1996(Ref)	\$13,545,000	\$10,295,000	March 15, 2022
	Total	\$13,545,000	\$10,295,000	



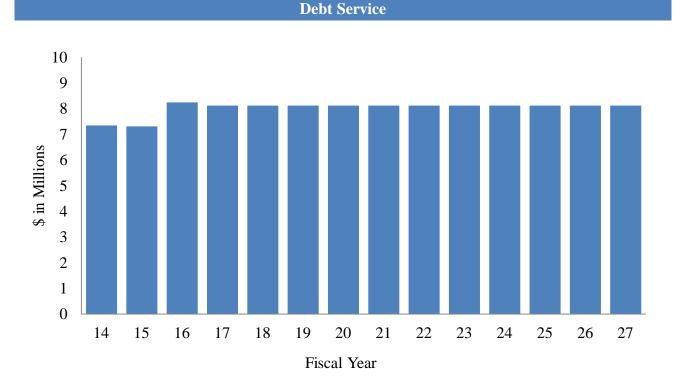


EDA – Liberty State Park – Science Center Projects

Authorizing Legislation	CAFR Category	Underlying Ratings (as of June 30, 2014)			
(P.L. 1974, c. 80)	Installment Obligations	Moody's "A2"	S&P "A"	Fitch "A"	
Overview					

The EDA has issued bonds for (i) the design, construction, renovation, expansion and acquisition of exhibits for the Liberty Science Center, which included the renovation of the existing building and the construction of a new addition, (ii) the renovation and improvement of the parking lot owned by the New Jersey Department of Environmental Protection (the "DEP"), which is leased to the NJEDA and subleased back to the DEP for operation and (iii) the improvement of the Central Railroad of New Jersey Terminal at Liberty State Park. Debt service on the bonds is payable pursuant to a lease between the EDA and the State Treasurer, subject to appropriation by the State Legislature.

		Bonds Outstanding		
Date of Issue	Series	Par Amount Issued	Par Amount Outstanding	Final Maturity Date
December 17, 2003	2003A	\$14,200,000	\$9,065,000	March 1, 2024
April 25, 2005	2005B	43,825,000	33,815,000	March 1, 2027
August 11, 2005	2005C	37,245,000	32,935,000	March 1, 2027
	Total	\$95,270,000	\$75,815,000	

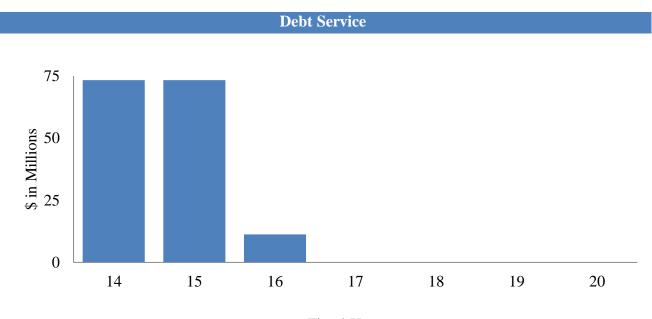




EDA – Motor Vehicle		New JERSEY ECC		
Authorizing Legislation	CAFR Category	Underlying Ratings (as of June 30, 2014)		
(P.L. 2003, c. 13)	Installment Obligations	Moody's "A1"	S&P "A"	Fitch N/R
	Overview			

The Motor Vehicle Security and Customer Service Act of 2003 authorized the EDA to issue bonds to pay the costs of capital improvements for New Jersey Motor Vehicle Commission facilities, and to provide \$10 million to the Administrative Office of the Courts for improvements to the automated traffic system. The legislation provides that bonds shall not be issued in an aggregate principal amount exceeding \$160 million without the prior approval of the Joint Budget Oversight Committee. Debt service on the bonds is payable <u>solely from</u> the pledged surcharge revenues pursuant to a contract between the EDA and the State Treasurer, subject to appropriation by the State Legislature.

		Bonds Outstanding	1	
			Par Amount	Final Maturity
Date of Issue	Series	Par Amount Issued	Outstanding	Date
June 19, 2003	2003A	\$159,998,107	\$55,490,185	July 1, 2015
	Total	\$159,998,107	\$55,490,185	



Fiscal Year

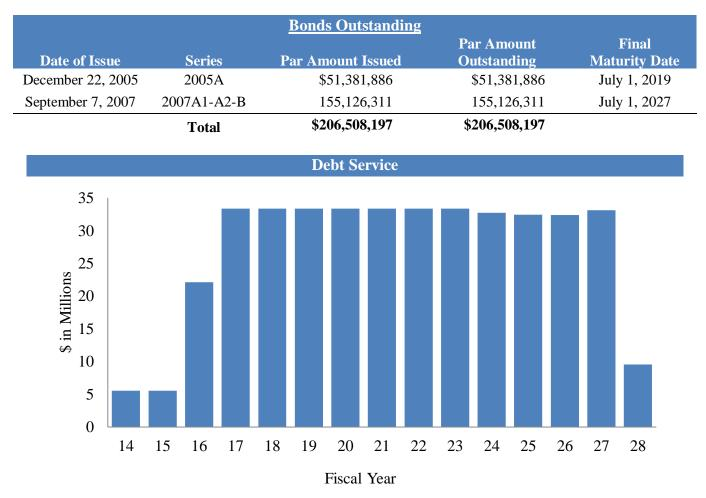


EDA – Motor Vehicle Surcharges (Special Needs Housing)



Authorizing Legislation	CAFR Category	Underlying Ratings (as of June 30, 2014)			
(P.L. 2005, c. 163) (P.L. 2004, c. 70)	Installment Obligations	Moody's "A3"	S&P "A"	Fitch N/R	
Overview					

The Special Needs Housing Trust Fund Act of 2005 amended the Motor Vehicle Surcharges Act of 2004 and authorized the EDA to issue bonds in an amount not to exceed \$200 million to fund grants and loans for the costs of special needs housing projects in the State. Upon issuance, proceeds of the bonds are delivered to the New Jersey Housing and Mortgage Finance Agency for expenditure pursuant to the Act. The bonds are payable from, and secured by, certain dedicated motor vehicle surcharge revenues. The pledge of certain of the surcharges is subject and subordinate to the Motor Vehicle Commission Bonds (described separately in this report.) Debt service on the bonds is payable <u>solely from</u> the pledged revenues pursuant to a contract between the EDA and the State Treasurer, subject to appropriation by the State Legislature.

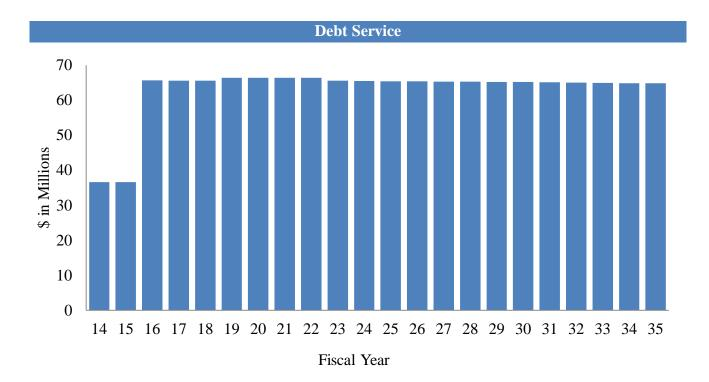




EDA – Motor Vehicle Surcharges			NEW JERSEY ECC	
Authorizing Legislation	CAFR Category	Underlying Ratings (as of June 30, 2014)		-
(P.L. 2004, C. 70)	Installment Obligations	Moody's "A3"	S&P "A"	Fitch N/R
	Overview			

The Motor Vehicle Surcharges Act of 2004 authorized the EDA to issue bonds payable from, and secured by, certain defined motor vehicle surcharge revenues. The Act also authorized the State Treasurer to use the proceeds of the bond issue for any legal purpose for which monies on deposit in the General Fund may be used. The pledge of certain of the surcharges is subject and subordinate to the Motor Vehicle Commission Bonds. Debt service on the bonds is payable <u>solely from</u> the pledged revenues pursuant to a contract between the EDA and the State Treasurer, subject to appropriation by the State Legislature. The Act was amended in 2005 to authorize the EDA to issue up to \$200 million of motor vehicle surcharge revenue bonds to fund grants and loans for special needs housing projects in the State. Those bonds are described separately in this report.

		Bonds Outstanding		
Date of Issue	Series	Par Amount Issued	Par Amount Outstanding	Final Maturity Date
August 25, 2004	2004A	\$807,502,356	\$779,772,356	January 1, 2034
	Total	\$807,502,356	\$779,772,356	

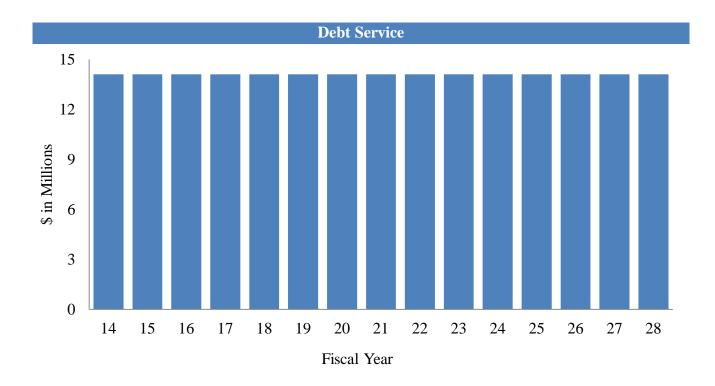




EDA – Municipal Rehabilitation			New JERSEY ECC		
Authorizing Legislation	CAFR Category	Underlying Ratings (as of June 30, 2014)		C	
(P.L. 2002, c. 43)	Installment Obligations	stallment Obligations Moody's S&P "A2" "A"		Fitch "A"	
Overview					

The Municipal Rehabilitation and Economic Recovery Act of 2002 authorized the EDA to issue bonds for the purpose of providing loans and grants to sustain economic activity in certain qualified municipalities as defined in the Act. Debt service on the bonds is paid pursuant to a contract between the EDA and the State Treasurer, subject to appropriation by the State Legislature.

		Bonds Outstanding		
Date of Issue	Series	Par Amount Issued	Par Amount Outstanding	Final Maturity Date
April 9, 2003	2003A	\$48,975,000	\$48,975,000	April 1, 2028
April 9, 2003	2003B	132,030,000	87,740,000	April 1, 2025
	Total	\$181,005,000	\$136,715,000	

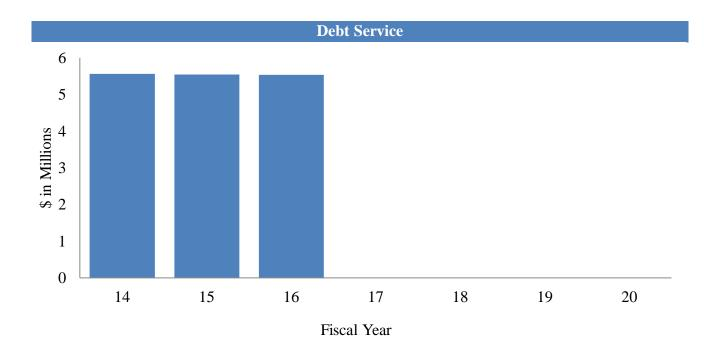




EDA – New Jersey Per	r	New JERSEY ECC			
Authorizing Legislation	CAFR Category	Underlying Ratings (as of June 30, 2014)		-	
(P.L. 1974, c. 80)	Installment Obligations	Moody's "A2"	S&P "A"	Fitch "A"	
Overview					

The EDA issued bonds for the purpose of constructing the New Jersey Performing Arts Center located in Newark. The Arts Center project consisted of site acquisition and development of a state-of-the-art center with multi-purpose theaters and support facilities, surface parking and open plazas. The original bonds were issued in 1996 with a par amount of \$62.91 million. The outstanding balance of this series was refunded in Fiscal Year 2010. Debt service is payable under a contract between the EDA and the State Treasurer, subject to appropriation by the State Legislature.

		Bonds Outstanding		
	a •		Par Amount	Final
Date of Issue	Series	Par Amount Issued	Outstanding	Maturity Date
December 14, 2009	2009 (Ref)	\$26,920,000	\$10,455,000	June 15, 2016
	Total	\$26,920,000	\$10,455,000	

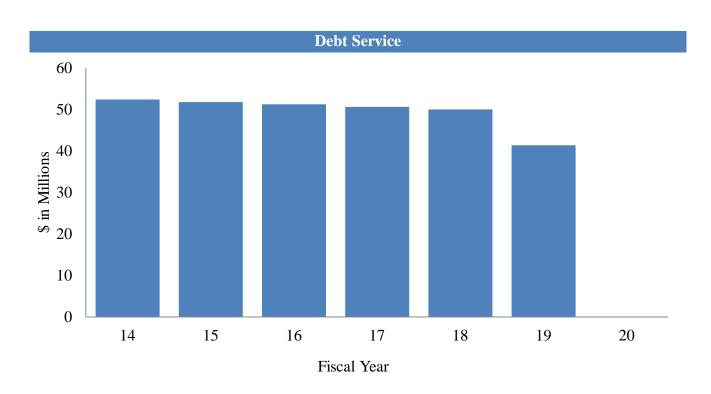




EDA – New Jersey Transit Light Rail System				
Authorizing Legislation	CAFR Category Underlying Ratings (as of June 30, 2014)			
(P.L. 1974, c. 80)	Not Included in CAFR	1120049 5 5002 23		Fitch "A"
Overview				

The EDA has issued bonds to finance portions of the costs of certain light rail projects of the New Jersey Transit Corporation. The projects included the design, acquisition, construction and equipping of the Hudson-Bergen Light Rail and the Southern New Jersey Light Rail Transit Systems. Pursuant to sublease agreements between the NJ Transit and the EDA, NJ Transit is required to make rental payments to the EDA in amounts sufficient to pay debt service on the bonds. These rental payments are in turn secured by amounts the Corporation receives from the State under Funding Agreements approved by the State Commissioner of Transportation. Pursuant to the Funding Agreements, the State makes payments to NJ Transit from amounts appropriated by the State Legislature to the Transportation Trust Fund Authority for such purposes.

		Bonds Outstanding		
			Par Amount	Final
Date of Issue	Series	Par Amount Issued	Outstanding	Maturity Date
August 14, 2008	2008 A (Ref)	\$342,115,000	\$213,400,000	May 1, 2019
	Total	\$342,115,000	\$213,400,000	





EDA – School Facilities Construction Image: Construction Authorizing Legislation CAFR Category Underlying Ratings (model for the second for the sec

Authorizing Legislation	CAFK Category	(as of	(as of June 30, 2014)		
(P.L. 2000 c. 72, §§ 1-30, 57-71) (P.L. 2008, c. 39)	Installment Obligations	Moody's "A2"	S&P "A"	Fitch "A"	
Overview					

The Education Facilities Construction and Financing Act authorized the EDA to issue bonds and other obligations to finance the State's share of costs for various school facilities projects being undertaken by, or for the benefit of, school districts throughout the State. Upon the issuance of bonds, the EDA delivers the proceeds of the bonds to the Schools Development Authority (the successor agency to the former Schools Construction Corporation), for expenditure in accordance with the Act. The Act originally provided that the aggregate principal amount of the bonds, notes or other obligations which may be issued by the Authority for the State's share of costs of school facilities projects shall not exceed: \$100 million for county vocational school districts, \$6.0 billion for "Abbott" districts, and \$2.5 billion for all other districts. The Act was amended in 2008 to authorize additional bonds for the State's share of costs of school facilities projects in an aggregate principal amount not to exceed \$50 million for county vocational school districts, and \$1.0 billion for all other districts. Debt service on the EDA's School Facilities Construction Bonds is payable pursuant to a contract between the EDA and the State Treasurer, subject to appropriation by the State Legislature.

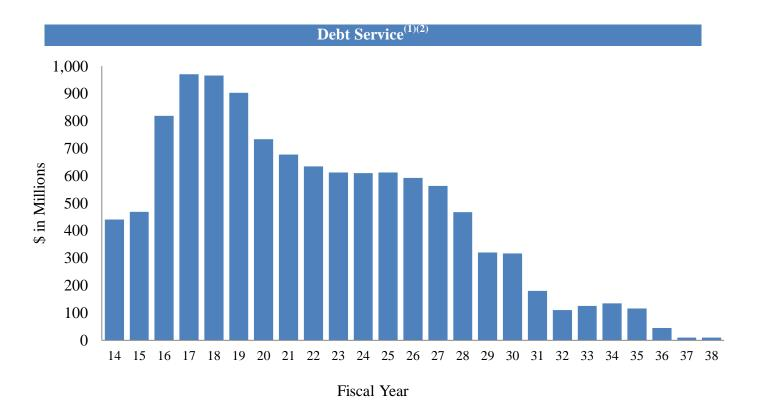
		Bonds Outstanding		
			Par Amount	Final
Date of Issue	Series	Par Amount Issued	Outstanding	Maturity Date
December 28, 2001	2001B QZAB	\$8,600,000	\$8,600,000	December 15, 2015
December 30, 2002	2002D QZAB	29,400,000	29,400,000	December 15, 2016
March 14, 2003	2003E QZAB	7,929,000	7,929,000	March 14, 2018
August 31, 2004	2004I	250,000,000	18,955,000	September 1, 2019
August 31, 2004	2004J	500,000,000	4,070,000	September 1, 2016
January 27, 2005	2005K (Ref)	700,000,000	350,450,000	December 15, 2021
April 6, 2005	2005L	150,000,000	0	N/A
May 23, 2005	2005N (Ref)	677,465,000	537,890,000	September 1, 2029
October 4, 2005	20050	750,000,000	0	N/A
December 15, 2005	2005P	175,000,000	0	N/A
December 21, 2005	2005Q	500,000,000	0	N/A
November 2, 2006	2006S	100,000,000	18,050,000	September 1, 2032
October 4, 2007	2007U	300,000,000	111,190,000	September 1, 2034
April 30, 2008	2008W (Ref)	455,940,000	60,895,000	March 1, 2019
June 3, 2008	2008Y	200,000,000	140,250,000	September 1, 2033
January 29, 2009	2009Z	175,000,000	35,040,000	December 15, 2030
June 4, 2009	2009AA (Ref)	183,670,000	183,670,000	December 15, 2033
August 20, 2009	2009BB	200,000,000	167,865,000	September 1, 2034
May 17, 2010	2010CC-1	104,115,000	104,115,000	December 15, 2035
May 17, 2010	2010CC-2	48,910,000	48,910,000	December 15, 2032



Prepared by: The Office of Public Finance of the State of New Jersey

	<u>B</u>	onds Outstanding		
Date of Issue	Series	Par Amount Issued	Par Amount	Final Maturity Data
May 17, 2010	2010DD-1 (Ref)	667,420,000	Outstanding 667,420,000	Maturity Date December 15, 2019
May 17, 2010	2010DD-2 (Ref)	35,740,000	35,740,000	December 15, 2015
January 20, 2011	2011C (Notes) (Ref)	65,620,000	65,620,000	February 1, 2018
January 20, 2011	2011C (Notes) (Ref)	150,000,000	150,000,000	February 1, 2018
January 20, 2011	2011E (Ref.)	777,260,000	738,375,000	September 1, 2025
January 20, 2011	2011EE (Ref.) 2011FF (Tax.)	123,220,000	8,785,000	September 1, 2025
February 22, 2011	2011E (Notes) (Ref)	267,495,000	267,495,000	February 1, 2018
February 22, 2011 February 22, 2011	2011E (Notes) (Ref)	45,000,000	45,000,000	February 1, 2018
February 22, 2011 February 22, 2011	2011GG (Ref)	498,035,000	444,305,000	September 1, 2027
•	2011HH (Ref)	63,530,000	444,303,000	N/A
February 22, 2011		407,135,000		
May 2, 2012	2012II (Ref)	· · ·	378,945,000	March 1, 2027
May 2, 2012	2012JJ (Tax)	34,950,000	12,145,000	March 1, 2015
October 3, 2012	2012G (Notes)	119,060,000	119,060,000	February 1, 2015
October 3, 2012	2012H (Notes)	119,060,000	119,060,000	February 1, 2017
October 3, 2012	2012KK	136,880,000	136,450,000	March 1, 2038
October 3, 2012	2012MM (Ref) (Tax)	24,365,000	24,365,000	September 1, 2017
January 31, 2013	2013I (Notes) (Ref)	380,515,000	380,515,000	March 1, 2028
January 31, 2013	2013NN (Ref)	1,629,710,000	1,629,710,000	March 1, 2031
January 31, 2013	2013OO (Tax) (Ref)	243,270,000	243,270,000	March 1, 2018
May 6, 2014	2014PP (Ref)	553,845,000	553,845,000	June 15, 2031
May 6, 2014	2014QQ (Tax) (Ref)	615,465,000	615,465,000	June 15, 2018
May 6, 2014	2014RR	60,000,000	60,000,000	June 15, 2035
May 6, 2014	2014SS (Dir. Purchas.)	197,140,000	197,140,000	June 15, 2024
May 6, 2014	2014TT (D. P.) (Tax)	52,860,000	52,860,000	June 15, 2018
	Total	\$12,783,604,000	\$8,772,849,000	





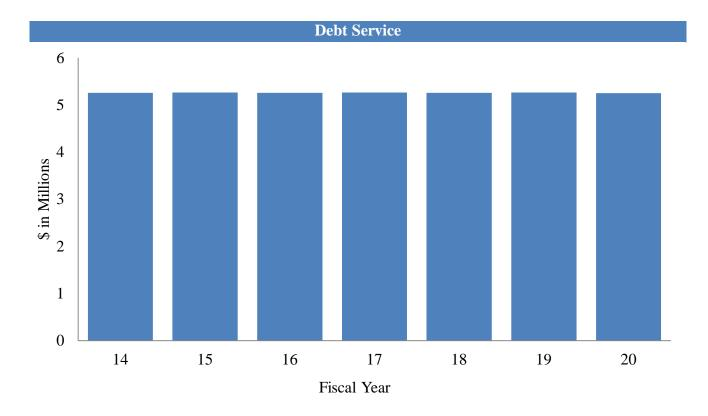
- (1) Interest on floating rate notes is modeled with rates as of June 30, 2014.
- (2) The debt service chart excludes all floating rate note principal as the EDA expects to refund these notes prior to maturity. The EDA's FRNs consist of the following: \$242.495 million 2011 Series E maturing in FY2016; \$285.62 million 2011 Series C, D, E and F maturing in FY2018; \$119.06 million Series G maturing in in FY2015; \$119.06 million Series H maturing in FY2017; and \$60.85, \$89.58 and \$230.085 Series I maturing in FY2025, FY2027 and FY2028, respectively.



EDA – State Office Buildings			New JERSEY ECO	
Authorizing Legislation	ion CAFR Category Underlying Ratings (as of June 30, 2014)		C	
(P.L. 1974, c. 80)	Capital Leases	Moody's "A2"	S&P "A"	Fitch "A"
	Overview			

The EDA has issued bonds to finance or refinance the acquisition, renovation and/or construction of certain land, office buildings and improvements in Asbury Park, Camden, Cherry Hill and Trenton. Debt service on the bonds is payable pursuant to lease agreements between the EDA and the State, subject to appropriation by the State Legislature.

		Bonds Outstanding		
			Par Amount	Final
Date of Issue	Series	Par Amount Issued	Outstanding	Maturity Date
November 16, 2004	2004 (Ref)	\$37,495,000	\$26,685,000	June 15, 2020
	Total	\$37,495,000	\$26,685,000	

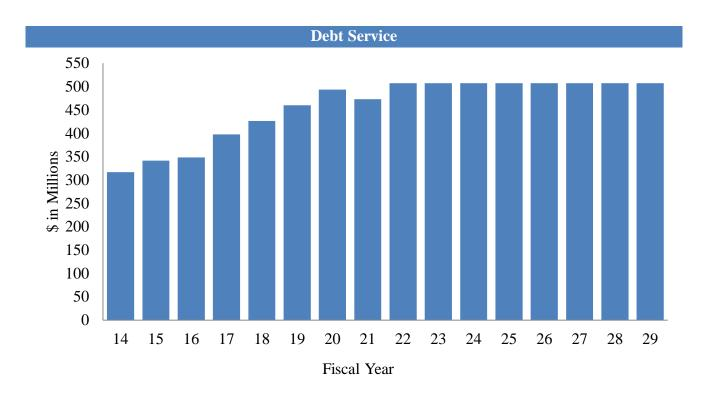




EDA – State Pension Funding				
Authorizing Legislation	CAFR Category	Underlying Ratings (as of June 30, 2014)		-
(P.L. 1997, c. 114)	Installment Obligations	112004,7.5		Fitch "A"
Overview				

The Pension Bond Funding Act of 1997 authorized the EDA to issue bonds to fund a portion of the unfunded accrued pension liability for the State's retirement systems. The proceeds of the bonds, together with amounts derived from the revaluation of pension assets pursuant to companion legislation enacted at the same time, were sufficient to fully fund the then unfunded accrued pension liability. Debt service on the bonds is payable pursuant to a contract between the State Treasurer and the EDA, subject to appropriation by the State Legislature.

		Bonds Outstanding		
Date of Issue	Series	Par Amount Issued	Par Amount Outstanding	Final Maturity Date
June 30, 1997	1997A & B	\$2,541,342,432	\$1,947,283,187	February 15, 2029
March 13, 2003	2003 (Ref)	375,000,000	375,000,000	February 15, 2029
	Total	\$2,916,342,432	\$2,322,283,187	

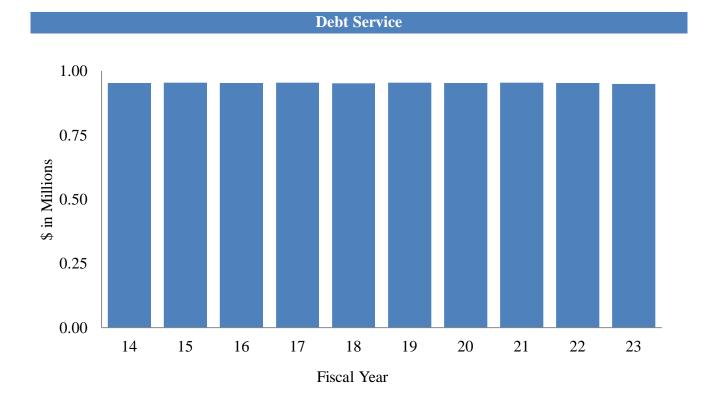




EDA – State Police Barracks			New JERSEY ECC	
Authorizing Legislation CAFR Category		Underlying Ratings (as of June 30, 2014)		
P.L. 1974, c. 80 Installment Obligations		Moody's N/R	S&P N/R	Fitch N/R
Overview				

The EDA issued bonds to finance (i) the acquisition of five parcels of land and the existing State Police Barracks buildings thereon; and (ii) the rehabilitation of such buildings, parking facilities and any other structures and improvements existing thereon. The facilities are located in the municipalities of Bellmawr, Franklin, Hope, Perryville, and Upper Deerfield. Debt service on the bonds is payable pursuant to a lease agreement between the EDA and the State Treasurer, subject to appropriation by the State Legislature.

		Bonds Outstanding		
			Par Amount	Final
Date of Issue	Series	Par Amount Issued	Outstanding	Maturity Date
August 9, 2011	2011	\$8,630,000	\$6,845,000	June 15, 2023
	Total	\$8,630,000	\$6,845,000	



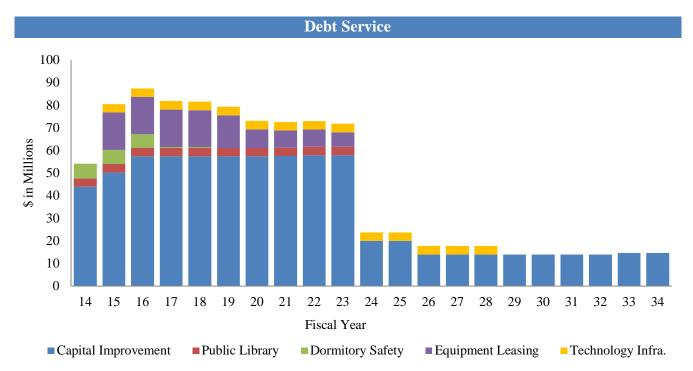


Educational Facilities Authority				
Authorizing LegislationCAFR CategoryUnderlying Ration(as of June 30, 2)				-
(P.L. 1967, c. 271) Installment Obligations		Moody's "A2"	S&P "A"	Fitch "A"
Overview				

The New Jersey Educational Facilities Authority (the "EFA") was created in the 1960's for the purpose of financing certain capital needs of the state's public and private colleges and universities. The EFA primarily serves as a financing conduit, and any such bonds issued by the EFA are secured solely by revenues pledged by the institution; these bonds have no state backing, there is no pledge of resources by the State, and there is no recourse to the State, legal, moral or otherwise. As such, these bonds are not included or discussed in this report. For more information on the EFA's client-supported financings and other activities, please visit their website: www.njefa.com.

The EFA is also authorized to issue bonds on behalf of county colleges under P.L. 1971, c. 12. Under this "Chapter 12" program, for bonds issued by county colleges (or by the EFA on behalf of county colleges) for certain capital expenses as defined in the statute, the State will cover 50% of the debt service, subject to annual appropriation. To date the EFA has one such bond issue on behalf of several county colleges. Those bonds are included in the "Chapter 12 – County College Bonds" profile in this report.

Beginning in 1993, the State from time to time enacted legislation authorizing the EFA to issue bonds supported by State revenues for certain capital programs as authorized in such legislation. Each such program and financing history is discussed on the following pages.





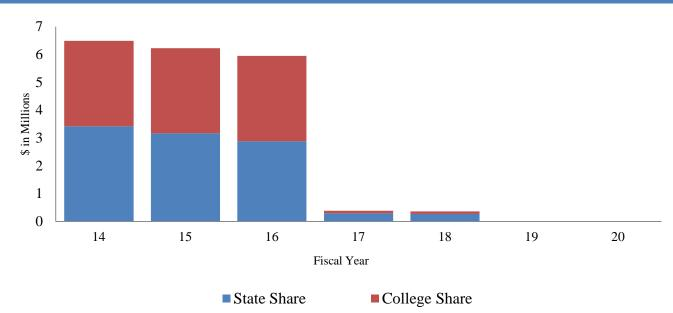
EFA - Dormitory Safety Trust Fund

EFA - Dormitory Safet			NJEFA NJEFA NJERA	
Authorizing Legislation	CAFR Category	Underlying Ratings (as of June 30, 2014)		
(P.L. 2000, c. 56)	Installment Obligations	1120000, 50 50020 210		Fitch: "A"
Overview				

The Dormitory Safety Trust Fund Act authorized the EFA to issue up to \$90 million in bonds to provide loans to educational institutions in the State for the installation of fire suppression systems at student residence buildings. The fund was created in response to a tragic dormitory fire at Seton Hall University. Loans provided to public and private institutions of higher education are at a zero percent interest rate. All loans provided to the schools and bonds issued by the EFA to finance the loans are required to have a term limit of no more than 15 years. In August 2001, the EFA issued \$73.8 million bonds, which provided loans to 27 institutions. In October 2003, the EFA issued a second series of bonds totaling \$5.44 million which provided loans to 12 institutions. Debt service on the bonds is payable pursuant to a contract between the State Treasurer and the EFA, subject to appropriation by the State Legislature. Although the State contract requires payments from the State equal to the entire debt service on the bonds, payments received from the institutions are used to offset the expense.

		Bonds Outstandin	g	
Date of Issue	Series	Par Amount Issued	Par Amount Outstanding	Final Maturity Date
August 14, 2001	2001A	\$67,970,000	\$9,710,000	March 1, 2016
August 14, 2001	2001B	5,800,000	820,000	March 1, 2016
October 9, 2010	2003A	5,440,000	1,440,000	March 1, 2018
	Total	\$79,210,000	\$17,970,000	





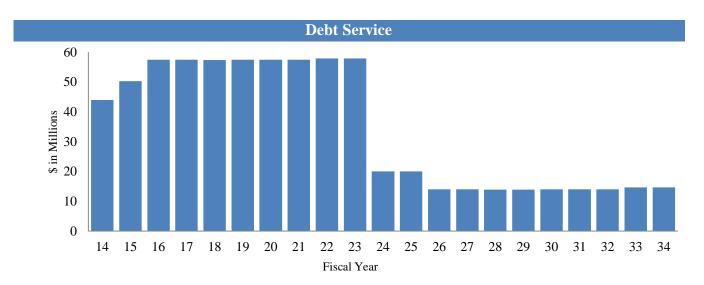


EFA - Higher Education Capital Improvement Fund

Authorizing Legislation	CAFR Category	Underlying Ratings (as of June 30, 2014)			
(P.L 1999, c. 217)	Installment Obligations	Moody's: "A2"	S&P: "A"	Fitch: "A"	
Overview					

The Higher Education Capital Improvement Fund Act authorized the EFA to issue up to \$550 million in bonds to fund grants to public and private four-year colleges and universities for certain capital improvements to their facilities and to improve and expand technological infrastructures. Debt service on the bonds is payable pursuant to a contract between the State Treasurer and the EFA, subject to appropriation by the State Legislature. Each participating public college or university agrees to pay an amount equal to one-third of the debt service on its representative share of the bonds, whereas each participating private institution agrees to pay one-half of the debt service on its representative share of the bonds. Although the State contract requires payments from the State equal to the entire debt service on the bonds, payments received from the colleges are used to offset the expense.

		Bonds Outstanding		
	S*	Dev America I	Par Amount	Final Maturity
Date of Issue	Series	Par Amount Issued	Outstanding	Date
November 21, 2002	2002A	\$194,590,000	\$3,140,000	September 1, 2022
April 14, 2004	2004A	76,725,000	3,710,000	September 1, 2024
August 10, 2005	2005A(Ref)	169,790,000	145,355,000	September 1, 2019
October 26, 2006	2006A(Ref)	155,460,000	151,695,000	September 1, 2024
April 29, 2014	2014A	164,245,000	164,245,000	September 1, 2033
April 29, 2014	2014B	14,345,000	14,345,000	September 1, 2033
April 29, 2014	2014C (Ref)	21,230,000	21,230,000	September 1, 2020
April 29, 2014	2014D (Ref)	3,490,000	3,490,000	September 1, 2020
	Total	\$799,875,000	\$507,210,000	





Prepared by: The Office of Public Finance of the State of New Jersey

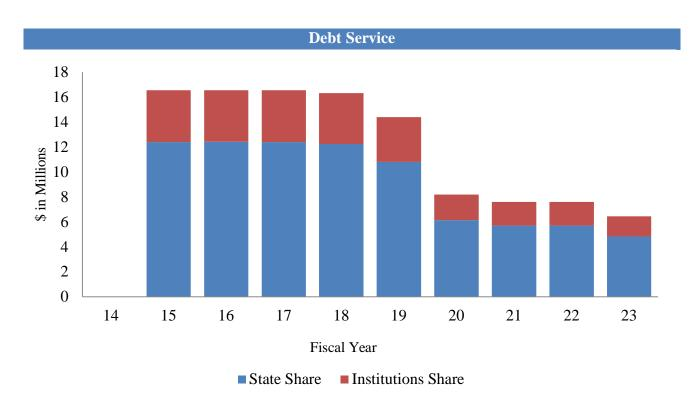
-(

NJEFA

K **EFA - Equipment Leasing Fund** NJEFA **Underlying Ratings Authorizing Legislation CAFR** Category (as of June 30, 2014) Fitch: Moody's: S&P: (P.L. 1993, c. 136) **Installment Obligations** "A2" "A" "A" **Overview**

The Equipment Leasing Fund Act of 1993 authorized the EFA to issue bonds to finance the purchase and installation of certain defined equipment consisting of or related to scientific, engineering, technical, computer, communications and instructional equipment to be leased to public and private higher education institutions. Debt service on the bonds is payable pursuant to a contract between the State Treasurer and the EFA, subject to appropriation by the State Legislature. Each participating institution agrees to pay 25% of the debt service on the bonds under its lease with the EFA. Although the State contract requires payments from the State equal to the entire debt service on the bonds, payments received from the institutions are used to offset the expense.

		Bonds Outstandin	g	
Date of Issue	Series	Par Amount Issued	Par Amount Outstanding	Final Maturity Date
January 30, 2014	2014A	\$82,235,000	\$82,235,000	June 1, 2023
January 30, 2014	2014B	\$7,105,000	\$7,105,000	June 1, 2023
	Total	\$89,340,000	\$89,340,000	





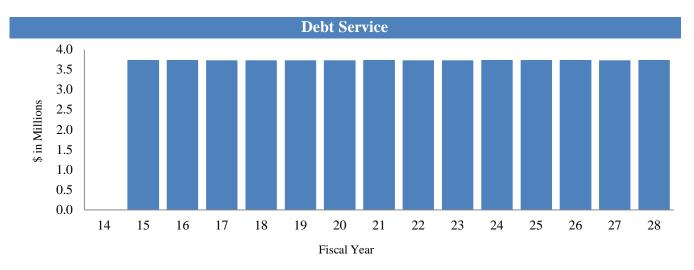
EFA - Higher Education Technology Infrastructure Fund

Authorizing Legislation	CAFR Category	Underlying Ratings (as of June 30, 2014)			
(P.L 1997, c. 238) (P.L. 2012, c. 42)	Installment Obligations	Moody's: "A2"	S&P: "A"	Fitch: "A"	
Overview					

The Higher Education Technology Infrastructure Act of 1997 authorized the EFA to issue bonds to finance grants to public and private institutions of higher education to develop the technology infrastructure of the institutions in order to provide access effectively and efficiently to information, educational opportunities and workforce training, and to enhance the connectivity of higher education institutions to libraries and elementary and secondary schools. Technology infrastructure is intended to include, video, voice, and data telecommunications equipment and linkages, including transport services and network connections. Debt service on the bonds is payable pursuant to a contract between the State Treasurer and the EFA, subject to appropriation by the State Legislature.

		Bonds Outstanding		
			Par Amount	Final Maturity
Date of Issue	Series	Par Amount Issued	Outstanding	Date
January 30, 2014	2014	\$38,110,000	\$38,110,000	June 1, 2028
	-			





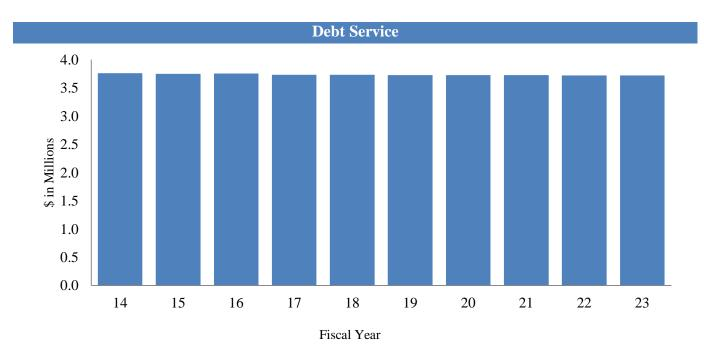


EFA - Public Library Grant Program

EFA - Public Library (Grant Program			NJEFA NJEFA	
Authorizing Legislation	CAFR Category	Underlying Ratings (as of June 30, 2014)			
(P.L. 1999, c. 184)	Installment Obligations	1120000 50 50020 210		Fitch: "A"	
Overview					

The Public Library Fund Act of 1999 authorized the EFA to issue up to \$45 million in bonds to provide grants to public libraries to finance the acquisition, expansion and rehabilitation of buildings to be used as public library facilities and the acquisition and installation of equipment to be located therein. In December 2002, the EFA issued the total authorized amount to fund grants to 68 public libraries. Debt service on the bonds is payable pursuant to a contract between the State Treasurer and the EFA, subject to appropriation by the State Legislature.

		Bonds Outstanding		
			Par Amount	Final Maturity
Date of Issue	Series	Par Amount Issued	Outstanding	Date
December 5, 2002	2002A	\$45,000 000	\$26,885,000	September 1, 2022
	Total	\$45,000,000	\$26,885,000	

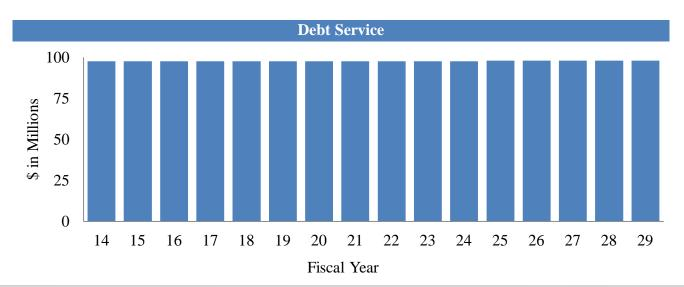




Garden State Preservation Trust									
Authorizing Legislation		erlying Ratir f June 30, 20	C						
(P.L. 1999, c. 152)	Moody's "Aa3"	S&P "AAA"	Fitch "A+"						
	Overview								

The Garden State Preservation Trust was created in 1999 in furtherance of the 1998 constitutional amendment that dedicates up to \$98 million annually from the Sales and Use Tax for the preservation of open space, farmland and historic properties. The dedication from Fiscal Year 2000 through Fiscal Year 2009 was \$6 million annually for historic preservation purposes, and \$92 million annually for open space and farmland preservation projects and for debt service on any bonds issued for such projects. From Fiscal Year 2010 through Fiscal Year 2029 the amount dedicated annually is the lesser of \$98 million or debt service on such bonds. The GSPT Act, as amended, authorized the GSPT to issue up to \$1.15 billion of bonds through Fiscal Year 2009 for open space and farmland preservation purposes. Thereafter, only refunding bonds may be issued. Proceeds of the bonds are held and disbursed by the State Treasurer. The Department of Environmental Protection and Department of Agriculture administer the open space and farmland preservation programs, respectively. Debt service on the bonds is payable from the dedicated amounts described above, subject to annual appropriation by the State Legislature.

		Bonds Outstand	ing	
Date of Issue	Series	Par Amount Issued	Par Amount Outstanding	Final Maturity Date
March 25, 2003	2003A	\$400,000,000	\$60,600,000	November 1, 2021
March 25, 2003	2003B	99,999,410	99,999,410	November 1, 2028
December 1, 2005	2005A	500,000,000	239,220,000	November 1, 2028
December 1, 2005	2005B	150,000,000	52,200,000	November 1, 2016
December 8, 2005	2005C(Ref)	209,590,000	209,455,000	November 1, 2021
April 26, 2012	2012A(Ref)	281,140,000	278,715,000	November 1, 2023
	Total	\$1,640,729,410	940,189,410	

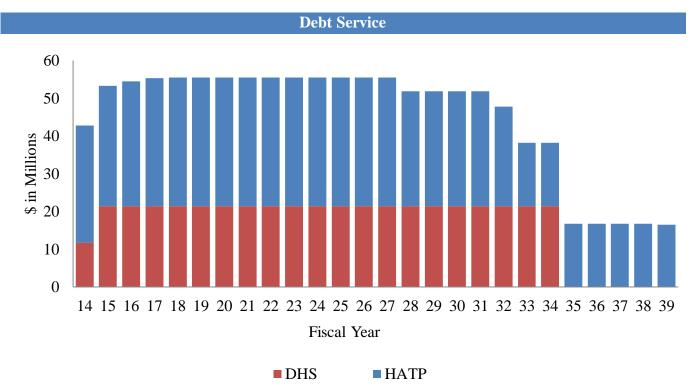




Health Care Facilities Financing Authority										
Authorizing Legislation		erlying Ratin f June 30, 20	C							
(P.L. 1972, c. 29)	Moody's Various	S&P Various	Fitch Various							
	Overview									

The New Jersey Health Care Facilities Financing Authority (the "HCFFA") was created in 1972 for the purpose of financing certain capital needs of the State's health care organizations. The HCFFA primarily serves as a financing conduit, and any such bonds issued by the HCFFA are secured solely by revenues pledged by the institution; these bonds have no state backing, there is no pledge of resources by the State, and there is no recourse to the State, legal, moral or otherwise. As such, these bonds are not included or discussed in this report. For more information on the HCFFA's client-supported financings and other activities, please visit their website: www.njhcffa.com.

Beginning in 2003, the State enacted legislation authorizing the HCFFA to issue bonds for certain capital projects and programs as authorized in such legislation: Department of Human Services projects, including the Greystone Park Psychiatric Hospital Project, the Marlboro Psychiatric Hospital Project, and the Hospital Asset Transformation Program. Provided below is a chart illustrating the aggregate debt service of these programs. Each program and its financing history are discussed on the following pages.





HCFFA - Department of Human Services (Greystone and Marlboro Hospital Projects)

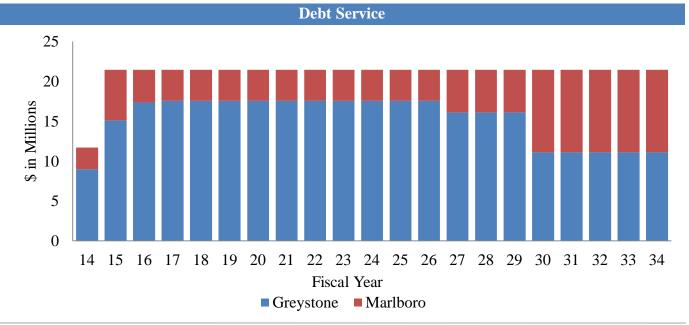


Authorizing Legislation	CAFR Category		erlying Ration Society June 30, 20	C
(P.L. 1972, c. 29)	Capital Leases	Moody's "A2"	S&P "A"	Fitch "A"
	Overview			

The HCFFA has issued bonds to fund the costs of renovation and construction of new and additional facilities, and the closure of existing facilities at or related to Greystone Park Psychiatric Hospital located in Morris County, New Jersey. The HCFFA has also issued bonds to finance the demolition and remediation of existing facilities at or related to Marlboro Psychiatric Hospital located in Monmouth County, New Jersey. Debt service on the bonds is payable pursuant to a lease agreement between the NJHCFFA, the Department of Human Services and the State Treasurer.

Greystone Bonds Outstanding											
Date of Issue	Series	Par Amount Issued	Par Amount Outstanding	Final Maturity Date							
April 18, 2013	2013A	\$50,730,000	\$50,730,000	September 15, 2033							
April 18, 2013	2013B (Ref.)	160,110,000	160,110,000	September 15, 2028							
	Total	\$210,840,000	\$210,840,000								

	N	Aarlboro Bonds Outstand	ing	
Date of Issue	Series	Par Amount Issued	Par Amount Outstanding	Final Maturity Date
April 18, 2013	2013	\$73,530,000	\$73,530,000	September 15, 2033
	Total	\$73,530,000	\$73,530,000	





HCFFA - Hospital Asset Transformation Program

Authorizing Legislation	CAFR Category		erlying Ratin f June 30, 20	C
(P.L. 2000, c. 98) (P.L. 2007, c. 110) (P.L. 2009, c. 2)	Installment Obligations	Moody's Various	S&P Various	Fitch Various
	Overview			

The Hospital Transformation Act of 2000 established within the HCFFA a program to provide financial assistance to nonprofit hospitals within the State, in connection with the termination of hospital acute care services. The Act authorizes HCFFA to issue bonds to retire or refinance bonds associated with the facility being closed. Subsequent amendments to the Act authorize bonds to pay the costs of construction, renovation, equipment, information technology, working capital and other costs associated with the closure or acquisition and improvement of a hospital facility. Debt service is payable from amounts paid under a contract between the Authority and the State Treasurer, subject to appropriation by the State Legislature.

										Bo	nds	Ou	tsta	ndi	ng		P	ar A	mo	unt			Fina	1 M	atur	·itv
Date of]	Issue	e			S	erie	S			F	Par A	4ma	ount	Issu	ıed				and				- 11161	Da		Ity
April 11,	200	7	2	007	'-1 (St. 1	Mar	y's)				\$27	,925	5,00	0		\$2	27,9	925,0	000	0 March				, 20	27
April 11,	200	7	2	2007	-2 (St. 1	Mar	y's)				17	7,500	0,00	0			7,3	95,0	000			Mar	ch 1	, 20	18
July 31,	2008	3	200)8-A	A (S	St. N	lich	ael'	s)			252	2,545	5,00	0		2	33,2	270,0	000		(Octo	ber	1, 20)38
June 18,	2009	Ð		20	09A	. (So	olari	s)				152	2,925	5,00	0		1:	50,5	520,0	000		(Octo	ber	1, 20	031
					T	'ota	l				Ś	\$45(),895	5,00	0		\$4	19,1	10,	000						
											De	bt S	erv	ice												
35																										
30																										
25																										
suo 20 15																										
U II Mil Mil																										
10																										
5																										
0																										
	14	15	16	17	18	19	20	21	22	23	24	25	26	27	28	29	30	31	32	33	34	35	36	37	38	39
											Fi	iscal	l Ye	ar												



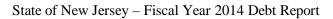
Sports and Exhibition Authority – State Contract Bonds

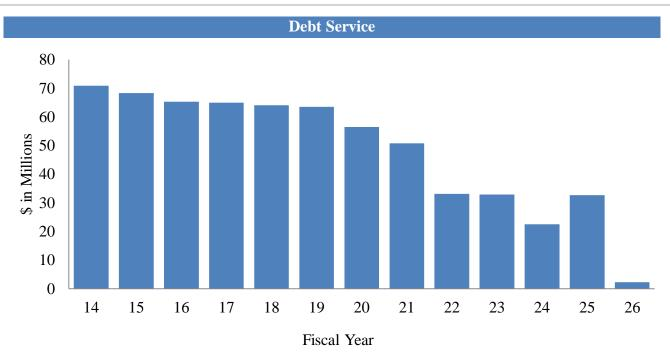
Authorizing Legislation	CAFR Category		erlying Ration Society June 30, 20	
(P.L. 1971, c. 137) (P.L. 1991, c. 375) (P.L. 1997, c. 273) (P.L. 2006, c. 302)	Installment Obligations	Moody's "A2"	S&P "A"	Fitch "A"
	Overview			

The New Jersey Sports and Exposition Act, as amended, created in the Sports and Exhibition Authority in 1971 and empowered it to acquire, own and operate racetracks, stadiums, arenas, other entertainment facilities and conventions centers. Under the Act and subsequent amendments, the Authority has financed facilities including the Meadowlands Sports Complex (racetrack, football stadium, arena), Monmouth Park Racetrack, the Atlantic City Convention Center, the Historic Boardwalk Hall in Atlantic City, Rutgers University Stadium and the Wildwoods Convention Center. The bonds originally issued by the Authority were secured by the Authority's revenues from operating the facilities. Over the subsequent years, the Authority's revenue bonds have been refinanced with bonds supported by payments from the State. Debt service on the bonds is payable pursuant to a contract between the State Treasurer and the NJSEA, subject to appropriation by the State Legislature.

		Bonds Outstanding		
Date of Issue	Series	Par Amount Issued	Par Amount Outstanding	Final Maturity Date
December 30, 1998	1998A (Ref)	\$86,665,000	\$9,975,000	March 1, 2017
June 15, 1999	1999A	49,105,000	0	March 1, 2014
February 16, 2000	2000B	43,645,000	0	March 1, 2014
December 3, 2003	2003A (Ref)	26,570,000	16,960,000	March 1, 2023
December 20, 2005	2005A	40,875,000	21,185,000	March 1, 2026
April 27, 2007	2007A	20,460,000	13,785,000	March 1, 2024
November 1, 2007	2007B1B3(Ref)	189,475,000	117,150,000	March 1, 2024
May 2, 2008	2008A (Ref)	96,915,000	68,460,000	March 1, 2023
September 11, 2008	2008B (Ref)	198,205,000	152,260,000	September 1, 2024
August 31, 2011	2011A (Ref.)	43,660,000	30,055,000	March 1, 2024
August 31, 2011	2011B (Ref.)	43,195,000	10,635,000	March 1, 2025
	Total	\$838,770,000	\$440,465,000	









Transportation Trust Fund Authority NJ Transportation Trust Fund Authority

Authorizing Legislation	CAFR Category	Underlying Ratings (as of June 30, 2014)				
(N.J.S.A. 27:1B-1 et seq.)	Revenue Bonds	Moody's "A2"	S&P "A"	Fitch "A"		
Overview						

The Transportation Trust Fund Authority was created in 1984 to provide a funding mechanism, including the issuance of bonds, for transportation system improvements undertaken by the New Jersey Department of Transportation. Transportation system improvements financed by the TTFA include expenditures for the planning, acquisition, engineering, construction, repair, maintenance and rehabilitation of public facilities for ground, water or air transportation of people or goods. The TTFA also finances State aid to counties and municipalities for transportation system improvements and certain mass transit capital projects of the NJ Transit Corporation.

Pursuant to the TTFA Act, the principal amount of the TTFA's bonds, as amended, notes or other obligations which could be issued in any fiscal year commencing with the fiscal year beginning July 1, 2006 and ending with the fiscal year beginning on July 1, 2010, generally could not exceed \$1,600,000,000 in any fiscal year. Such amount was required to be reduced in each of those fiscal years by the amount by which the appropriation of State funds to the Transportation Trust Fund Account for that fiscal year exceeded \$895,000,000; provided, however, that if a portion of that permitted amount of debt, less any reduction as provided above, was not incurred in a fiscal year, an amount not greater than the unused portion may be incurred in a subsequent fiscal year in addition to the amount otherwise permitted. No bond cap remains.

On June 29, 2012, the TTFA Act was amended by P.L. 2012, c. 13. Pursuant to this amendment (the "Reauthorization Act"), the principal amount of the TTFA's bonds, notes or other obligations which can be issued in any fiscal year generally cannot exceed: \$1,247,000,000 for the fiscal year beginning July 1, 2012, \$849,200,000 for the fiscal year beginning July 1, 2013, \$735,300,000 for the fiscal year beginning July 1, 2014, and \$626,800,000 for the fiscal year beginning July 1, 2015; except that if the permitted amount of debt, or any portion thereof, is not incurred in a fiscal year, it may be issued in a subsequent fiscal year. In addition, 30 percent of the permitted amount of Reauthorization Act bonds for a fiscal year may be issued in the fiscal year preceding such fiscal year, subject to certain restrictions. The payment of debt service on Reauthorization Act bonds, notes or other obligations must be paid solely from revenues dedicated pursuant to Article VIII, Section II, paragraph 4 of the State Constitution and other monies appropriated by the State. Bonds issued under the Reauthorization Act are known as Transportation Program Bonds.

Transportation System Bonds Outstanding						
Date of Issue	Series	Par Amount Issued	Par Amount Outstanding	Final Maturity Date		
October 6, 1999	1999A	450,000,000	\$158,795,000	June 15, 2020		
January 7, 2002	2001C (Ref)	1,191,450,000	164,055,000	December 15, 2018		
January 30, 2003	2003A (Ref)	333,100,000	233,020,000	December 15, 2016		
January 30, 2003	2003B (Ref)	345,000,000	345,000,000	December 15, 2019		

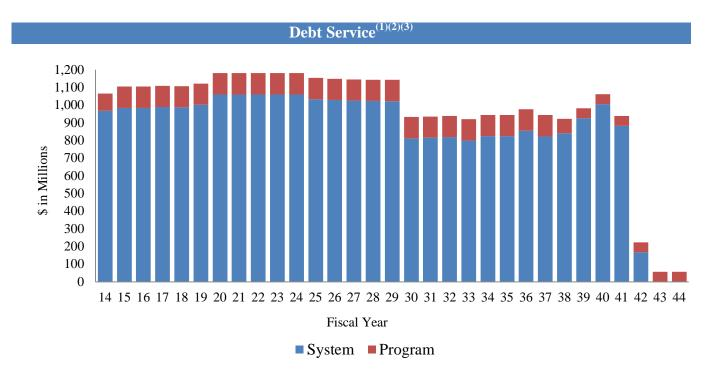


State of New Jersey - Fiscal Year 2014 Debt Report

Transportation System Bonds Outstanding						
			Par Amount	Final Maturity		
Date of Issue	Series	Par Amount Issued	Outstanding	Date		
September 2, 2004	2004A	471,655,000	107,495,000	June 15, 2025		
October 28, 2004	2004B (Ref)	849,800,000	428,115,000	December 15, 2017		
March 22, 2005	2005A (Ref)	566,785,000	90,790,000	December 15, 2014		
January 19, 2005	2005B (Ref)	1,213,140,000	838,125,000	December 15, 2023		
June 1, 2006	2006A (Ref)	1,580,540,000	1,576,785,000	December 15, 2023		
June 1, 2006	2006C	1,115,496,792	1,115,496,792	December 15, 2036		
September 27, 2007	2007A	1,171,055,000	871,055,000	December 15, 2037		
November 21, 2008	2008A	1,122,744,638	1,000,779,638	December 15, 2038		
June 3, 2009	2009A	142,730,924	142,730,924	December 15, 2039		
June 3, 2009	2009B BAB	273,500,000	273,500,000	December 15, 2039		
December 9, 2009	2009C VRDB	150,000,000	150,000,000	June 15, 2032		
December 23, 2009	2009D VRDB	147,500,000	147,500,000	June 15, 2032		
January 14, 2010	2010A	359,253,361	359,253,361	December 15, 2040		
January 14, 2010	2010B BAB	500,000,000	500,000,000	December 15, 2040		
October 21, 2010	2010C BAB	1,000,000,000	1,000,000,000	December 15, 2028		
October 21, 2010	2010C (Ref)	485,875,000	485,875,000	December 15, 2024		
October 21, 2010	2010E Tax (Ref)	14,100,000	14,100,000	December 15, 2017		
May 12, 2011	2011A	600,000,000	580,165,000	June 15, 2041		
December 1, 2011	2011B	1,315,000,000	1,274,660,000	June 15, 2042		
December 11, 2012	2012A	326,255,000	326,255,000	June 15, 2042		
April 25, 2013	2013A (Ref.)	538,845,000	532,885,000	June 15, 2024		
April 25, 2013	2013B (Ref.)	338,220,000	338,220,000	December 15, 2018		
	Total	\$16,602,045,715	\$13,054,655,716			

Transportation Program Bonds Outstanding						
Date of Issue	Series	Par Amount Issued	Par Amount Outstanding	Final Maturity Date		
December 11, 2012	2012AA	\$920,745,000	\$899,500,000	June 15, 2038		
August 29, 2013	2013AA	849,200,000	849,200,000	June 15, 2044		
	Total	\$920,745,000	\$1,748,700,000			





(1) Debt Service chart does not include debt service on certain obligations of other agencies that are payable from funds appropriated to the TTFA.

(2) Debt service does not reflect the anticipated receipt of Build America Bond interest subsidy.

(3) Interest on variable rate demand bonds is modeled with rates as of June 30, 2014.



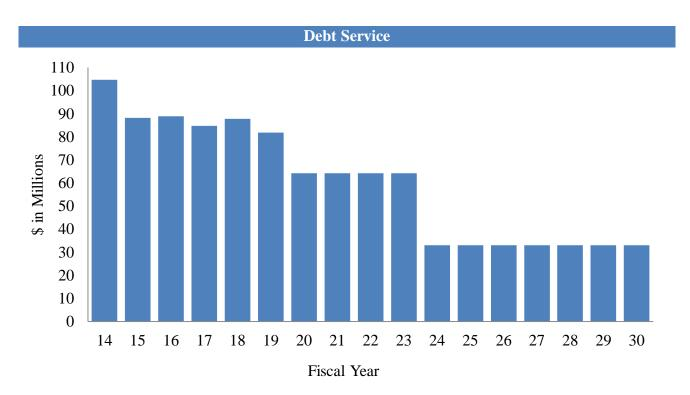
Certificates of Participation – NJ Transit Equipment Leases



Authorizing Legislation	CAFR Category	Underlying Ratings (as of June 30, 2014)				
-	Not Included in CAFR	Moody's N/R	S&P "A"	Fitch "A"		
Overview						

The acquisition of certain capital equipment and rolling stock of NJ Transit Corporation has been financed via Certificates of Participation in basic lease payments by the State as lessee pursuant to several equipment lease purchase agreements. The acquired equipment is subleased by the State to NJ Transit for its purposes. Equipment financed in this manner include: Light rail and subway rail cars, buses, diesel and dual-power locomotives, and multi-level rail cars. Debt service on the certificates is payable from the State's lease payments, subject to appropriation by the State Legislature.

		Certificates Outstanding		
Date of Issue	Series	Par Amount Issued	Par Amount Outstanding	Final Maturity Date
December 20, 2000	2000A(Ref)	\$151,990,000	\$0	June 15, 2014
April 8, 2004	2004	253,200,000	96,000,000	June 15, 2019
April 22, 2008	2008	309,240,000	221,765,000	June 15, 2023
April 23, 2009	2009	394,255,000	353,380,000	June 15, 2030
	Total	\$1,108,685,000	\$671,145,000	



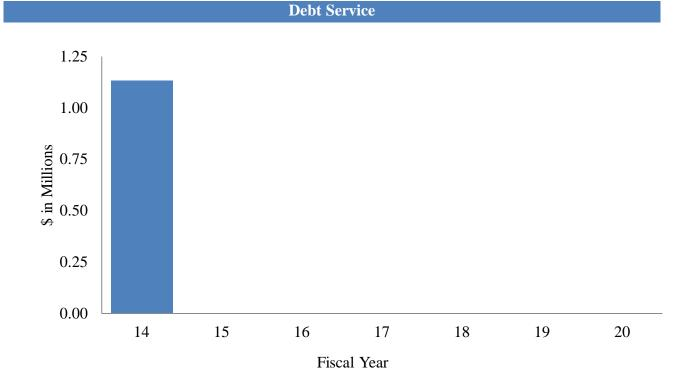


Certificates of Participation – James J. Howard Marine Sciences Laboratory

Authorizing Legislation	CAFR Category	Unde (as of	C				
-	Certificates of Participation	Moody's "A1"	S&P "A+"	Fitch "N/R"			
Overview							

The acquisition, construction, renovation and installation of the James J. Howard Marine Sciences Laboratory at Sandy Hook, New Jersey was financed in part by Certificates of Participation in lease payments by the State as lessee pursuant to a lease agreement. The facility houses research labs, administrative offices and conference rooms. A major portion of the facility is subleased to the federal General Services Administration for use by the National Oceanographic and Atmospheric Administration. Debt service on the certificates is payable from the State's lease payments, subject to appropriation by the State Legislature. These certificates reached final maturity during Fiscal Year 2014 and will not be included in future Debt Reports.

		<u>Certificates Outstanding</u>		
			Par Amount	Final
Date of Issue	Series	Par Amount Issued	Outstanding	Maturity Date
December 18, 1991	1991	\$11,010,000	\$0	December 15, 2013
	Total	\$11,010,000	\$0	





South Jersey Port Corp			SJPC			
Authorizing Legislation	CAFR Category	Underlying Ratings (as of June 30, 2014)				
(P.L. 1968, c. 60)	Not Included in CAFR	Moody's "A2"	S&P "BBB+"	Fitch N/R		
Overview						

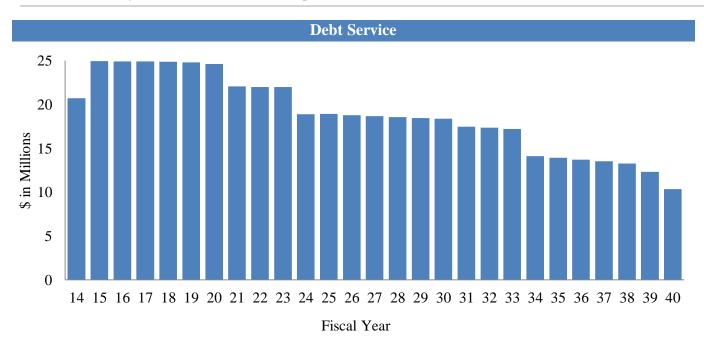
The South Jersey Port Corporation has issued bonds for the construction and improvement of various marine terminal and port facilities in Camden, Gloucester and Salem Counties. The bonds are secured by marine terminal revenues and a debt service reserve fund equal to maximum annual debt service. The authorizing legislation also provides that the State has a moral obligation to replenish the debt service reserve fund if such fund is drawn upon to pay debt service due to insufficient Corporation revenues. The payment from the State to replenish the fund is subject to appropriation by the State Legislature.

The Corporation's annual operating revenues consistently have been insufficient to cover the debt service on its bonds, requiring the use of the debt service reserve fund to cover a portion of the annual debt service. In all such cases, the State Legislature has appropriated and the State has made payments to the Corporation to replenish the reserve fund in furtherance of the moral obligation. Such payments have ranged from approximately \$7 million to approximately \$20 million over the past five years.

		Bonds Outstanding		
Date of Issue	Series	Par Amount Issued	Par Amount Outstanding	Final Maturity Date
October 29, 2003	2003M	\$11,305,000	\$8,535,000	January 1, 2030
November 11, 2007	2007 N	11,235,000	10,090,000	January 1, 2038
January 29, 2009	2009 O-1	19,770,000	19,770,000	January 1, 2039
January 29, 2009	2009 O-2	915,000	915,000	January 1, 2039
January 29, 2009	2009 O-3	5,200,000	2,910,000	January 1, 2019
December 30, 2009	2009 P-2	23,215,000	19,290,000	January 1, 2024
December 30, 2009	2009 P-3 (BAB)	129,740,000	129,740,000	January 1, 2040
October 17, 2012	2012Q	60,060,000	59,570,000	January 1, 2033
October 17, 2012	2012R (AMT)	16,050,000	15,470,000	January 1, 2024
	Total	\$277,490,000	\$266,290,000	



State of New Jersey - Fiscal Year 2014 Debt Report

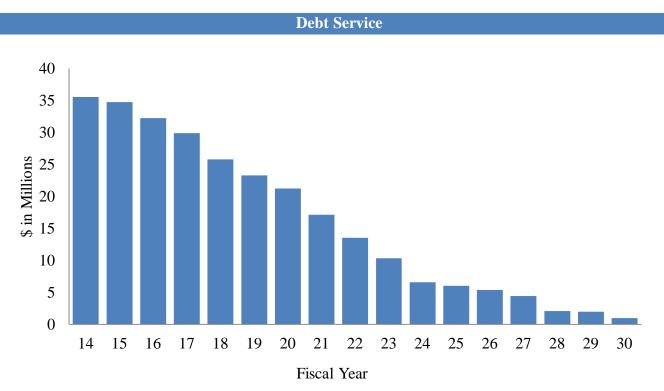




Chapter 12 - County College Bonds

Authorizing Legislation	CAFR Category	Underlying Ratings (as of June 30, 2014)				
(P.L. 1971, c. 12)	Not Included in CAFR	Moody's "A2"	S&P N/R	Fitch N/R		
Overview						

State support for county college capital projects is authorized, pursuant to statute, in a total principal amount not to exceed \$265,000,000. See N.J.S.A. 18A:64A-22 et seq. Codified as chapter 12 of the laws of 1971, the program is typically referred to as "Chapter 12." Under Chapter 12, bonds entitled to State debt-service support are issued by the individual counties (or by the NJEFA on behalf of counties) to fund capital projects at the various county colleges. As bond principal amortizes, additional State-supported bonds can be authorized up to the maximum \$265,000,000 (i.e. the program "recycles"). Under the program, the State Treasurer is responsible for determining the annual amount of borrowing that is available to the counties and, in consultation with the New Jersey Council of County Colleges, which projects should receive funding.





Capital Leases (Non-Bonded)

Overview

Capital Leases (Non-Bonded) represent long-term lease obligations between the State and various lessors for the use of office space and other facilities for State operations and programs. No bonds have been issued in connection with these leases. The figures below (\$ thousands) represent the "net rent," or the capital portion, of the annual rent payment, which is net of operating expense, maintenance, property taxes and other costs, if any.

		Expiration								Total
Address	Municipality	Date	2014	2015	2016	2017	2018	2019	2020	FY14-20
1601 Atlantic Ave	Atlantic City	2/28/2014	451	-	-	-	-	-	-	451
Tennessee Ave & Boardwalk	Atlantic City	9/30/2013	296	-	-	-	-	-	-	296
312-314 Front Street	Belvidere Twp.	1/31/2016	63	63	37	-	-	-	-	163
10 Washington Street	Bridgeton City	7/31/2014	88	7	-	-	-	-	-	95
14-16 Commerce St	Bridgeton City	8/31/2017	162	162	162	162	27	-	-	675
Rt. 49 & South Pearl	Bridgeton City	1/31/2019	1,083	1,083	1,083	1,083	1,083	632	-	6,045
Middlesex Avenue	Carteret Boro	5/30/2063	50	50	50	50	50	55	55	360
Middlesex Avenue	Carteret Boro	5/31/2063	30	30	30	30	30	33	33	217
2201 Route 38	Cherry Hill Twp.	3/31/2018	593	593	593	593	445	-	-	2,815
8861 Highland Avenue	Commercial Twp.	1/31/2017	112	112	112	65	-	-	-	401
33 Evergreen Place	East Orange City	5/31/2020	465	469	519	519	519	519	476	3,485
2511 Fire Rd. Suite B-12	Egg Harbor	6/30/2017	75	75	75	75	-	-	-	300
921 Elizabeth Ave	Elizabeth City	8/31/2019	418	451	457	457	457	457	76	2,773
25-39 Artic Parkway	Ewing Twp.	6/30/2015	958	958	-	-	-	-	-	1,917
820 Bear Tavern Road	Ewing Twp.	8/31/2018	308	308	308	308	308	51	-	1,589
Mercer County Airport	Ewing Twp.	6/30/2022	74	74	74	77	77	77	77	530
7 Broad St.	Freehold Boro	12/31/2013	134	-	-	-	-	-	-	134
7 Broad St.	Freehold Boro	12/31/2023	124	248	248	248	248	252	256	1,622
157 W Whitehorse Pike	Galloway Twp.	2/28/2021	236	242	249	253	253	253	253	1,740
60 State Street	Hackensack City	6/30/2014	995	-	-	-	-	-	-	995
121 First Ave	Hamilton Twp.	5/31/2015	499	457	-	-	-	-	-	957
5 Commerce Way	Hamilton Twp.	3/31/2018	811	811	811	811	608	-	-	3,851
Quakerbridge Plaza	Hamilton Twp.	12/31/2021	5,717	5,717	5,911	6,104	6,104	6,104	6,104	41,762
438 Summit Ave	Jersey City	11/30/2013	1,098	-	-	-	-	· -	-	1,098
438 Summit Ave	Jersey City	11/30/2025	2,995	2,995	3,170	3,294	3,294	3,294	3,294	22,338
1215 Highway 70	Lakewood Twp.	10/31/2015	630	645	217	-	-	· -	-	1,492
One Lawrence Park	Lawrence Twp.	11/30/2013	278	-	-	-	-	-	-	278
1622 Route 38	Lumberton Twp.	5/31/2020	455	455	455	455	455	455	417	3,148
40 Taylor Avenue	Neptune Twp.	10/31/2020	379	379	391	397	397	397	397	2,739
506 Jersey Avenue	New Brunswick City	11/30/2021	1.169	1.220	1,271	1,323	1.374	1,395	1,405	9,157
596 Jersey Avenue	New Brunswick City	10/31/2015	66	66	22	-	-	-	-	155
2 Gateway Center	Newark City	4/30/2015	2,383	1,986	-	-	-	-	-	4,368
31 Clinton Street	Newark City	12/31/2019	2,497	2,497	2,497	2,497	2,497	1,873	624	14,981
990-998 Broad Street	Newark City	10/31/2014	379	-	-	-	-	-	_	379
20 E Clinton & Mora	Newton Town	10/31/2013	138	-	-	-	-	-	-	138
20 E Clinton & Mora	Newton Town	10/31/2023	263	394	394	394	394	394	394	2,625
114 Prospect St	Passaic City	5/31/2016	300	300	275	-	-		-	876
25 Howe Ave	Passaic City	4/30/2016	497	497	414	-	-		_	1,409
100 Hamilton Plaza	Paterson City	9/30/2013	345	-	-	-	-	-	-	345
66 Hamilton Street	Paterson City	1/31/2014	237	-	-	-	-	-	-	237
110 E 5th Street	Plainfield City	12/31/2019	283	283	283	283	283	283	141	1,837
2 Main St	Pleasantville City	3/31/2014	300	-	- 205	- 205	- 205	-	-	300
680 Pheiffer Blvd.	Perth Amboy	4/30/2022	613	613	613	622	670	670	670	4,470
195 East Broadway	Salem City	3/31/2029	800	858	858	858	858	858	858	5,948
75 Veterans Memorial Drive	Somerville Boro	12/31/2016	924	924	924	462	-	-	-	3,233
/o veteralis menorial Diffe	Solici vilie Dolo	12/01/2010	724	724	724	402	-	-	-	5,255



		Expiration								Total
Address	Municipality	Date	2014	2015	2016	2017	2018	2019	2020	FY14-20
1005-1027 Hooper Ave	Toms River Township	6/30/2022	582	582	582	582	595	595	595	4,113
1510 Hooper Ave	Toms River Township	11/30/2013	399	-	-	-	-	-	-	399
1861 Hooper Ave	Toms River Township	8/31/2015	85	85	14	-	-	-	-	184
1 West State Street	Trenton City	12/31/2013	639	-	-	-	-	-	-	639
32 Front Street	Trenton City	12/31/2023	619	993	1,008	1,023	1,039	1,054	1,065	6,801
117 West State Street	Trenton City	3/31/2018	19	19	19	19	14	-	-	89
117 West State Street	Trenton City	3/31/2018	52	52	52	52	39	-	-	246
120 S Stockton St	Trenton City	3/31/2017	1,329	1,329	1,329	997	-	-	-	4,985
135 E State Street	Trenton City	11/30/2013	280	-	-	-	-	-	-	280
135 E State Street	Trenton City	11/30/2023	370	634	634	634	634	643	650	4,199
140 E Front Street	Trenton City	6/30/2021	1,889	1,889	1,889	2,022	2,022	2,022	2,022	13,756
171 Jersey Street	Trenton City	11/30/2013	270	-	-	-	-	-	-	270
171 Jersey Street	Trenton City	11/30/2013	228	-	-	-	-	-	-	228
171 Jersey Street	Trenton City	11/30/2013	60	-	-	-	-	-	-	60
200 Wolverton St	Trenton City	11/30/2013	366	-	-	-	-	-	-	366
200 Wolverton St	Trenton City	11/30/2023	471	808	808	808	808	847	875	5,427
210 South Broad	Trenton City	8/31/2019	1,247	1,247	1,247	1,247	1,247	1,247	208	7,691
221 West Hanover Street	Trenton City	12/31/2015	826	826	413		-,	-,		2,065
240 West State Street	Trenton City	12/31/2013	859		-	-		-	-	859
25 Market Street	Trenton City	6/30/2037	1,300	1,300	1,300	1,300	1,300	1,300	1,300	9,100
28 West State Street	Trenton City	6/30/2019	1,312	1,330	1,330	1,330	1,330	1,330	-,	7,961
33 West State Street	Trenton City	12/31/2022	3,339	3,380	3,421	3,461	3.516	3,571	3.612	24,300
428 East State Street	Trenton City	10/31/2013	273	-		-				273
428 East State Street	Trenton City	10/31/2023	497	746	746	746	746	772	785	5,036
433 East State Street	Trenton City	10/31/2013	11	-	-	-	-		-	11
436 East State Street	Trenton City	10/31/2013	51	_	_	-		-	-	51
436 East State Street	Trenton City	10/31/2023	93	140	140	140	140	145	147	944
440 East State Street	Trenton City	10/31/2013	96	-	-	-	-	-	-	96
440 East State Street	Trenton City	10/31/2023	172	258	258	258	258	267	271	1.742
50 Barracks Street	Trenton City	4/30/2022	691	691	691	691	691	691	691	4,834
50 East State St	Trenton City	12/31/2022	4,264	4.322	4,380	4,439	4.497	4,556	4.614	31,071
50 West State St	Trenton City	6/30/2019	3,641	3,641	3,641	3,641	3,641	3,641	-,014	21,846
503 John Fitch Way	Trenton City	1/31/2028	2,273	2,273	2,273	2,273	2,273	2,273	2,273	15,911
519-523 East State Street	Trenton City	10/31/2013	41	2,275	2,275	2,215	2,215	2,275	- 2,275	41
519-523 East State Street	Trenton City	10/31/2013	68	102	102	102	102	107	110	694
7-17 Ewing St	Trenton City	10/31/2023	187	281	281	281	281	291	295	1.896
John Fitch way	Trenton City	12/31/2026	4.850	4,850	4,850	4.850	4.850	4,850	4,850	33,950
110-116 S Warren Street	Trenton City	5/31/2015	4,850	4,850	4,050	4,050	4,050	4,050	4,050	425
171 Route 173 Suite 201	Union Twp.	7/31/2013	9		-	-	-	-	-	423
501 Landis Avenue	Vineland City	3/31/2013	256	-	-	-	-	-	-	256
415 E Washington Ave	Washington Twp.	1/31/2014	355	379	379	379	379	221	-	2,091
200 Campbell Dr	Willingboro Twp.	1/31/2019	505	519 519	529	529	221	221	-	2,091
200 Campben Di	winnigboro Twp.	Total	65,677	59,086	54,815	53,222	51,052	48,475	39,896	372,223
		Principal:	37,119	32,355	31,041	32,269	33,166	34,432	29,475	229,857
		Interest:	28,558	26,731	23,775	20,953	17,885	14,043	10,421	142,366



SECTION 6 State Comparisons



State Comparisons

The tables below have been excerpted from "2014 State Debt Medians Report" issued by Moody's Investors Service in May 2014. These tables show where New Jersey ranks relative to other states based on criteria used by municipal securities rating services in rating government obligations. Such comparisons can be useful in assessing the State's ability to incur additional debt and the likely impact on ratings and other measures relative to other states.

Ne	et Tax-Supported	Debt Per C	apita
			Rating
1	Connecticut	\$5,457	Aa3
2	Massachusetts	4,999	Aa1
3	Hawaii	4,727	Aa2
4	New Jersey	3,989	A1
5	New York	3,204	Aa2
6	Washington	2,924	Aa1
7	Illinois	2,580	A3
8	Delaware	2,485	Aaa
9	California	2,465	A1
10	Rhode Island	2,064	Aa2
11	Kentucky	2,037	Aa2
12	Oregon	1,920	Aa1
13	Wisconsin	1,845	Aa2
14	Maryland	1,791	Aaa
15	Mississippi	1,746	Aa2
16	Alaska	1,573	Aaa
17	Louisiana	1,464	Aa2
18	Minnesota	1,402	Aa1
19	Virginia	1,302	Aaa
20	New Mexico	1,208	Aaa

Net	Tax-Supported Debt as a % Personal Income	6 of 2012
1	Hawaii	10.6%
2	Connecticut	9.2%
3	Massachusetts	9.0%
4	New Jersey	7.3%
5	Washington	6.4%
6	New York	6.0%
7	Kentucky	5.7%
8	Delaware	5.7%
9	Illinois	5.6%
10	California	5.3%
11	Mississippi	5.2%
12	Oregon	4.9%
13	Rhode Island	4.5%
14	Wisconsin	4.4%
15	Louisiana	3.7%
16	Utah	3.4%
17	New Mexico	3.4%
18	Maryland	3.4%
19	Alaska	3.2%
20	Minnesota	3.0%



Tot	al Net Tax-Suj	oported Debt (\$	6000's)	G	Fross Tax-Sup	ported Debt (\$	000's)
			Rating				Gross to Net Ratio
1	California	\$94,486,000	A1	1	California	\$101,382,000	1.07
2	New York	62,967,546	Aa2	2	New York	63,047,500	1.00
3	New Jersey	35,495,064	A1	3	New Jersey	41,239,187	1.16
4	Massachuetts	33,455,411	Aa1	4	Texas	39,262,699	2.42
5	Illinois	33,229,742	A3	5	Illinois	35,918,702	1.08
6	Washington	20,386,128	Aa1	6	Massachusetts	34,970,561	1.05
7	Florida	19,703,400	Aa1	7	Washington	29,257,107	1.44
8	Connecticut	19,623,311	Aa3	8	Florida	28,027,800	1.42
9	Texas	16,242,854	Aaa	9	Connecticut	26,419,531	1.35
10	Pennsylvania	14,974,600	Aa2	10	Michigan	24,943,552	3.21
11	Ohio	12,572,156	Aa1	11	Minnesota	22,925,952	3.02
12	Virginia	10,753,755	Aaa	12	Pennsylvania	19,585,500	1.31
13	Georgia	10,630,498	Aaa	13	Ohio	18,116,375	1.44
14	Maryland	10,617,996	Aaa	14	Oregon	16,693,513	2.21
15	Wisconsin	10,596,200	Aa2	15	Virginia	15,085,356	1.40
16	Kentucky	8,951,945	Aa2	16	Wisconsin	13,625,202	1.29
17	North Carolina	7,936,108	Aaa	17	Kentucky	12,035,114	1.34
18	Michigan	7,764,300	Aa2	18	Colorado	11,281,114	4.15
19	Minnesota	7,600,497	Aa1	19	Georgia	10,630,498	1.00
20	Oregon	7,544,999	Aa1	20	Maryland	10,617,996	1.00

Net	Tax-Supported Debt as % of (State Domestic Product	Gross
		Ratio
1	Hawaii	9.2%
2	Connecticut	8.6%
3	Massachusetts	8.3%
4	New Jersey	7.0%
5	Washington	5.4%
6	New York	5.2%
7	Kentucky	5.2%
8	Mississipi	5.1%
9	Illinois	4.8%
10	California	4.7%
11	Rhode Island	4.3%
12	Wisconsin	4.1%
13	Oregon	3.8%
14	Delaware	3.5%
15	Maryland	3.3%
16	New Mexico	3.1%
17	West Virginia	2.8%
18	Louisiana	2.8%
19	Utah	2.6%
20	Minnesota	2.6%



SECTION 7 Glossary



Glossary

Accumulated Sick and Vacation Payable

Pursuant to GASB Statement No. 16, *Accounting for Compensated Balances*, Accumulated Sick and Vacation payable represents the liability due to employees for unused sick and vacation time.

Bond Premium

The amount by which the price of a security exceeds its principal amount.

Bonded Obligations

Bonded Obligations are those long-term obligations that are evidenced by publicly tradable, financial securities issued by or on behalf of the State or any of its Authorities or other State-created entities.

Business-Type Activities

Large Lottery prizes are paid out to winners over a period of multiple years. Current Lottery proceeds are used to purchase deposit fund contracts which will provide sufficient amounts for future payment of installment prizes. The present value of future payments of installment prizes are recorded as non-current liabilities in both the fund financial statements and the government-wide statements. The repayment of advances from the Federal Government for unemployment insurance is payable from assessments on employers and employees, not state revenues.

Capital Leases (Bonded)

These represent long-term lease obligations for State facilities, offices and other uses for which the rent payments have been pledged to secure the payment of debt service on bonds issued by an Authority.

Capital Leases (Non-Bonded)

These Capital Leases represent long-term lease obligations for State facilities, offices and other uses. No State or Authority bonds are connected with these leases.

Certificates of Participation

Certificates of Participation are publicly traded financial securities similar to bonds, but which represent proportionate shares in rent payments under a lease between the State and one or more lessors.

General Obligations

General obligation bonds of the State are authorized from time to time by enacted legislation that must also be approved by public referenda. Such bonds are direct obligations of the State and are secured by the State's full faith and credit.



Installment Obligations

This category represents contractual agreements between the State and several authorities which have issued bonds for State or Authority projects or other purposes. Under such contracts, the State agrees to make payments equal to the corresponding debt service on the Authority's bonds.

Loans Payable

The New Jersey Automobile Insurance Guaranty Fund has received a \$1.3 billion loan from the New Jersey Property-Liability Insurance Guaranty Association. The loan was made in an effort to depopulate the New Jersey Automobile Insurance Guaranty Fund and to help satisfy its unfunded liability.

Net Pension Obligation

Net Pension Obligation (NPO) represents the pension fund liability due to the Judicial Retirement System, the State Police Retirement System, the Consolidated Police and Firemen's Retirement System, and the Teachers' Pension and Annuity Fund. Financial reporting requirements for net pension fund obligations fall under the purview of GASB Statement No. 27, *Accounting for Pensions by State and Local Governmental Employers*.

Non-Bonded Obligations

Non-Bonded Obligations define long-term obligations that result from loans, leases, or other contractual or statutory commitments, but for which no financial securities have been issued.

Obligations not Supported by State Revenues

This category includes certain obligations issued by State-related entities for which there is no financial backing or pledge of support, legal, moral or otherwise, from the State. GASB requires the inclusion of certain such obligations in the State's CAFR when the bonds are issued by State-related entities, despite there being no repayment obligation or other security interest provided by the State. These obligations are presented in this debt report to preserve consistency with the CAFR.

Obligations Subject to Appropriation

This category includes all bonded obligations for which the payment of debt service by the State is subject to, and dependent upon, annual legislative appropriations. The Legislature has no legal obligation to make any such appropriations.

Obligations Supported by Dedicated State Revenues

This category includes certain bonded obligations, the debt service on which is payable solely from certain State revenues that have been constitutionally and/or statutorily dedicated and appropriated for such purpose.

Obligations Supported by General State Revenues

This category includes obligations, the debt service on which is payable from amounts available and appropriated from the general fund of the State.



Other

Obligations categorized as "Other" represent unamortized long-term claims which are required to be reported under National Council on Governmental Accounting Statement No. 1 as a general long-term liability of the State. These include Medicaid benefit claims which have been incurred but not reported. This obligation also includes capitalized software liability which is required to be reported in accordance with GASB Statement No. 51, *Accounting and Financial Reporting for Intangible Assets*.

Other Postemployment Benefits

GASB Statement No. 45, Accounting and Financial Reporting by Employers for Postemployment Benefits Other Than Pensions, requires the reporting of the estimated future Other Postemployment Benefits (OPEB) as a general long-term obligation of the State.

Pollution Remediation Obligation

GASB Statement No. 49, *Accounting and Financial Reporting for Pollution Remediation Obligations*, requires the reporting of Pollution Remediation Obligations as a general long-term obligation of the State. The Pollution Remediation Obligation represents contractual commitments of the State of New Jersey with either vendors to clean up hazardous waste contaminated sites or the administrative authorization to proceed to clean up identified hazardous waste contaminated sites.

Revenue Bonds

This category includes certain bonded obligations for which the debt service is payable solely from certain restricted revenues of the Authority that issued the bonds.

Unamortized Bond Premium

GASB Statement No. 34, *Basic Financial Statements – and Management's Discussion and Analysis – for State and Local Governments*, requires bond premiums to be deferred and amortized over the life of the refunding bonds.

Unamortized Deferral on Refunding

Under GASB Statement No. 23, Accounting and Financial Reporting for Refundings of Debt Reported by *Proprietary Activities*, the unamortized deferral on refunding shows the actual gain or loss on refunding transactions. Gains are shown as an asset and amortized over the shorter of the life of the refunding bonds or the bonds that were refunded. GASB Statement No. 23 defines a gain/loss as the total outstanding amount of the old bonds minus the new refunding bonds issued minus the cost of issuance on the new refunding bonds.

Unamortized Interest on Capital Appreciation Bonds

Unamortized Interest on Capital Appreciation Bonds represents the unaccreted interest value on zero coupon bonds that have been issued.



SECTION 8 Supplemental Information



Bonds Issued Subsequent to June 30, 2014*							
Date Issued	Issuer	Program/Use	Par Amount	Type of Credit	Source of Support	Use of Funds	
September 24, 2014	Educational Facilities Authority	Higher Education Facilities Trust Fund Bonds, Series 2014	\$199,855,000	Subject to Appropriation	General State Revenues	New Money	
October 17, 2014	Economic Development Authority	Schools Facilities Construction Refunding Notes, 2014 Series K (SIFMA Index Notes)	\$119,060,000	Subject to Appropriation	General State Revenues	Refunding	
October 17, 2014	Economic Development Authority	Schools Facilities Construction Bonds, 2014 Series UU	\$525,000,000	Subject to Appropriation	General State Revenues	New Money	
November 25, 2014	Transportation Trust Fund Authority	Transportation Program Bonds, 2014 Series AA	\$764,055,000	Subject to Appropriation	Dedicated State Revenues	New Money	
November 25, 2014	Transportation Trust Fund Authority	Transportation Program Notes (SIFMA Index Multimodal Notes), 2014 Series BB-1 & BB-2	\$297,500,000	Subject to Appropriation	Dedicated State Revenues	New Money	
November 25, 2014	Transportation Trust Fund Authority	Transportation System Bonds, 2009 Series C & D	\$297,500,000	Subject to Appropriation	Dedicated State Revenues	Remarketing	
December 18, 2014	State of New Jersey	General Obligation Bonds (Various Purposes)	\$525,000,000	General Obligation	General State Revenues	New Money	

*Includes all bonds issued through February 1, 2015.



GASB Statement No. 67

Government Accounting Standards Board ("GASB") Statement No. 67, which supersedes financial reporting requirements for pension plans under GASB Statement No. 25, becomes effective for financial statements for periods beginning after June 15, 2013. The Fiscal Year 2014 Division of Pensions and Benefits financial statements are in compliance with this new accounting standard. The Plans' actuaries have completed preliminary audit reports that reflect the new required calculations, as summarized in the table below. As expected, these changes increase pension liabilities and decrease funded levels for financial reporting purposes. The State notes that GASB statements solely govern financial reporting. The chart below reflects this new method of calculation pursuant to GASB Statement No. 67. This new method does not cause a change with respect to the calculation of the State's statutory liabilities or its funding or budgetary requirements.

GASB STATEMENT NO. 67 Net Pension Liability/Plan Fiduciary Net Position* As of June 30, 2014 (In Millions)

Pension	Plan Fiduciary	Total Pension	Plan Net Pension	Plan Fiduciary Net as a % of	Depletion
Plan	Net Position	Liability	Liability	TPL	Depletion Date**
State		2	j		
PERS	\$8,649.7	\$30,976.2	\$22,326.5	27.92%	6/30/2024
TPAF	27,327.0	80,139.8	52,812.8	34.10%	6/30/2027
PFRS	1,887.8	6,622.1	4,734.3	28.51%	6/30/2027
CP&FPF	3.3	5.1	1.7	65.38%	6/30/2024
SPRS	1,937.9	4,185.8	2,247.9	46.30%	6/30/2032
JRS	231.5	885.7	654.2	26.14%	6/30/2021
POPF	7.4	4.2	(3.2)	176.77%	***
Total	40,044.6	122,818.8	82,774.2	32.60%	

* Based on market value actuarially determined.

** The date that projected assets will no longer be available to cover projected benefit payments.

*** The Plan's fiduciary net position was projected to be sufficient to make all projected future benefit payments of current Plan members.



As discussed above, the Fiscal Year 2014 information is based on GASB Statement No. 67, which specifies certain significant changes for financial reporting purposes, including but not limited to:

- 1. Valuation of assets at market value of assets, not actuarial value of assets as required under prior GASB Statement No. 25.
- 2. Calculation of plan liabilities based on the Entry Age Normal actuarial cost method as distinct from the Projected Unit Credit method currently required under New Jersey law.
- 3. Calculation of a "depletion date" based on a projection as to the length of time assets will cover projected benefit payments over a 99-year projection period under certain assumptions. Under GASB Statement No. 67, the State must assume that the amount that it contributes to each Plan for each future year is equal to the average of its contributions for the most recent five years.
- 4. For purposes of valuing the Plans' liabilities after the depletion date, use of a discount rate tied to a municipal bond index. As of June 30, 2014, the GASB Statement No. 67 discount rate applied by the actuaries was 4.29%. The Plans' current discount rate for funding purposes pursuant to the State Treasurer's statutory authority (as well as the discount rate for GASB Statement No. 67 purposes before the depletion date) is 7.90%.

Accordingly, the calculation of the Plans' funded ratios (now referred to as Plan Fiduciary Net Position as a Percentage of Total Pension Liability) for financial reporting purposes, as distinct from statutory funding requirements, has changed significantly under GASB Statement No. 67.



State of New Jersey Debt Report Fiscal Year 2014



Andrew P. Sidamon-Eristoff State Treasurer

Robert A. Romano Deputy State Treasurer Steven M. Petrecca Assistant State Treasurer

Report Prepared By:

New Jersey Department of the Treasury Office of Public Finance

> James M. Petrino Director

David K. Moore Deputy Director Anthony M. Longo, Jr. Manager Ryan M. Feeney Manager