
State of New Jersey Debt Report Fiscal Year 2020



Submitted to: New Jersey Commission on Capital Budgeting and Planning

April 23, 2021

Table of Contents

Section		Page
1.	Introduction	1
2.	Legislative Requirement	4
3.	Outstanding Obligations	
	- Summary Tables	8
	- Summary Charts	9
	- Changes in Long-Term Obligations	10
	- 10-Year History of Outstanding Obligations	15
	- Legislatively Authorized but Unissued Debt	17
4.	Annual Debt Service Supported by State Revenues	
	- Summary Tables	18
	- Summary Charts	19
	- Annual Debt Service Supported by State Revenues	20
5.	Obligation Profiles	22
6.	State Comparisons	61
7.	Glossary	63
8.	Supplemental Information	67



SECTION 1 Introduction



INTRODUCTION

The following is an annual report on the debt of the State of New Jersey and the obligations of its various bond-issuing authorities ("Authorities") for which the State, by contract or other means, provides payments that secure the debt service on such obligations. The Office of Public Finance ("OPF") in the Department of the Treasury, at the direction of the State Treasurer, manages the issuance of such State-backed bonds for the State.

This report has been prepared annually by OPF since 1996 following enactment of legislation requiring the Commission on Capital Budgeting and Planning to include a report of the State's debt in its annual State Capital Improvement Plan. A legislative change in 2010 expanded the content of the debt report to include certain non-bonded obligations and other items not typically included in discussions of debt.

It is important to distinguish the State-supported debt from the obligations of the Authorities that are not State-supported. Many of the State's Authorities provide financing via bonds, notes or other obligations on behalf of their respective client bases. The State plays no role in the security of the bonds or the payment of debt service. Some of those same Authorities and various others issue bonds to fund certain State projects, for which the State does provide security for the bonds and a payment stream to cover the debt service. The following paragraphs define what is, and is not, included in this report:

WHAT IS COVERED

This report primarily concerns the bonded obligations of the State and certain State-created Authorities that issue bonds supported, in whole or in part, by State revenues.

For the "General Obligations" of the State, the full faith and credit of the State is pledged. Debt service is paid from the General Fund of the State.

For "Obligations Subject to Appropriation" that are issued by State Authorities, the State, via lease or other contract, agrees to make payments to the Authority in amounts sufficient to cover the debt service on the Authority's bonds. All such contractual payments are subject to appropriation by the State Legislature.

In addition to the bonded obligations described above, the State, in its Comprehensive Annual Financial Report ("CAFR"), reports on certain long-term non-bonded obligations which have not been financed with bonds or other publicly traded financial securities. To establish consistency with the "Long-Term Obligations" Footnote to the State's financial statements as reported in the CAFR, such non-bonded obligations are included in this report.

This report also includes certain data related to the State's obligation to fund pension benefits and other post-employment benefits ("OPEB"). For financial reporting and disclosure purposes, the pension and OPEB liabilities are determined based on Governmental Accounting Standards Board ("GASB") requirements. The results of the GASB actuarial valuation reports prepared as of July 1, 2019 are presented in this report. The pension and OPEB liabilities determined by the actuaries based on the July 1, 2019 valuations are recognized by the State in Fiscal Year 2020. Also included in the report are the results of the recently completed GASB valuations for the pension plans as of July 1, 2020. The liabilities based on the 2020 actuarial valuations will be reflected in the State's audited financial reports in Fiscal Year 2021.

This report also includes certain data related to the State's Unfunded Actuarial Accrued Liability ("UAAL") related to the State's pension plans. Such data is based on actuarial valuation reports prepared as of July 1, 2019 based on



Prepared by: The Office of Public Finance of the State of New Jersey

the statutory requirements. These actuarial valuations are prepared to determine the annual employer contribution requirements and financial status of the pension plans based on the statutory funding provisions. The actuarial methods and assumptions used to develop the UAALs are different from those used to develop the GASB pension liabilities. The inclusion of this data complies with the requirement resulting from a legislative amendment enacted in 2010.

Government Accounting Standards Board ("GASB") Statement No. 67, Financial Reporting for Pension Plans, which supersedes financial reporting requirements for pension plans under GASB Statement No. 25, became effective for financial statements for periods beginning after June 15, 2013. The Division of Pensions and Benefits financial statements have been in compliance with this new accounting method since Fiscal Year 2014. GASB Statement No. 68, Accounting and Financial Reporting for Pensions, replaces GASB Statements No. 27 and No. 50, and revises and establishes new financial reporting requirements for governmental employers that provide their employers with pension benefits. The provisions in the new GASB Statement No. 68 are effective for fiscal years beginning after June 25, 2014. The State notes that GASB statements solely govern financial reporting. These new methods do not cause a change with respect to the calculation of the State's statutory liabilities or its funding or budgetary requirements.

Beginning in Fiscal Year 2018, the State is required to calculate and disclose its obligation to pay post-retirement medical benefits based on new GASB requirements. GASB Statement No. 74, *Financial Reporting for Postemployment Benefit Plans Other Than Pension Plans*, and GASB Statement No. 75, *Accounting and Financial Reporting for Postemployment Benefits Other Than Pensions*, reflect a fundamental overhaul in the standards for accounting and financial reporting for postemployment benefits other than pensions ("OPEB") and replace the current statements, GASB 43 and 45. GASB 74 is for OPEB plans and is effective for plan fiscal years beginning after June 15, 2016. GASB 75 applies to employers that sponsor OPEB plans and is effective for employer fiscal years beginning after June 15, 2017. For the State and local participating employers who report on a fiscal year basis, the new GASB 75 reporting and disclosure requirements are effective beginning with the issuance of their financial reports for the fiscal year ending June 30, 2018. The new standards do not enforce OPEB funding or impact the State's current practice of funding retiree health benefits on a pay-as-you-go basis as benefits become due.

WHAT IS NOT COVERED

Only the obligations of the State and certain State-created Authorities are covered by this report. The obligations of New Jersey's counties, municipalities, school districts, and other locally created authorities and districts are <u>not</u> included in this report.

The New Jersey Economic Development Authority frequently issues bonds on behalf of private companies to promote and foster economic development within the State. Such bonds are payable solely from the private company that benefits from the financing; there is no recourse, legal, moral or otherwise, to the EDA or to the State. Similarly, the New Jersey Educational Facilities Authority issues bonds on behalf of and secured by the public and private colleges and universities in the State, the New Jersey Health Care Facilities Financing Authority issues bonds on behalf of and secured by the State's hospitals and other medical facilities, etc. In all such cases, the Authority acts as a conduit to provide low-cost financing for its authorized purposes. Since there is no recourse to the State or support from State revenues, such conduit bonds are <u>not</u> included in this report.

Several other State Authorities finance capital projects with bonds that are secured by their operating revenue. The New Jersey Turnpike Authority and South Jersey Transportation Authority are two examples that fall into this



category as their bonds are secured solely by their toll revenues from the roadways they operate and other operating income. Since there is no recourse to the State or support of such debt by State revenues, these bonds are <u>not</u> included in this report.

The State participates by compact in several bi-state authorities that generate revenues from the operation of facilities and issue bonds supported by such revenues for capital needs. The Port Authority of New York and New Jersey, Delaware River Port Authority and Delaware River Joint Toll Bridge Commission are examples of such bi-state agencies. Since there is no recourse to the State or support of such debt by State revenues, these bonds are <u>not</u> included in this report.

The State since 1991 has annually issued its Tax and Revenue Anticipation Notes to fund the timing imbalances in the State's annual cash flow. All such Notes mature before the end of the fiscal year in which they are issued; therefore the State has never had a balance of Notes payable on its balance sheet at fiscal year end. Such intra-year, short-term obligations are <u>not</u> included in this report.

Ancillary expenses payable in connection with certain series of Authority bonds covered by this report, such as trustee and escrow fees, letter of credit fees, bond remarketing fees and net payments under interest rate exchange agreements, are not included within the debt service tables in this report.

MORAL OBLIGATIONS

Certain Authorities have issued what are referred to as "Moral Obligation" bonds. A moral obligation bond is authorized in limited circumstances by the statutes that govern the New Jersey Housing and Mortgage Finance Agency ("HMFA"), the New Jersey Higher Education Student Assistance Authority ("HESAA") and the South Jersey Port Corporation ("SJPC"). These statutes provide that if the Authority's revenues are insufficient to pay debt service and the debt service reserve fund created in connection with the Authority's revenue bond is drawn upon to pay debt service, the State has a moral obligation to replenish such debt service reserve fund, subject to appropriation by the State Legislature.

The moral obligation bonds of the HMFA are secured by mortgages. Currently, no moral obligation bonds of the HMFA are outstanding. The moral obligation bonds of the HESAA are secured by student loans, the revenues for which have always been sufficient to pay debt service. Thus, the debt service reserve fund has not been drawn upon, and the moral obligation has not been exercised. Since there has been no State assistance provided to date with respect to these bonds, and there is no expectation that such assistance will be needed in the future, they are <u>not</u> included in this report.

The moral obligation bonds of the SJPC are secured by revenues from the operation of its port facilities. Consistently, a portion of the annual debt service has been paid from the debt service reserve fund due to insufficient operating revenues. The State, in turn, has regularly honored its moral obligation to replenish the SJPC's debt service reserve fund as needed via appropriation. Therefore, these bonds <u>are</u> included in this report.



SECTION 2 Legislative Requirement



TITLE 52. STATE GOVERNMENT, DEPARTMENTS AND OFFICERS SUBTITLE 1. GENERAL PROVISIONS CHAPTER 9S. COMMISSION ON CAPITAL BUDGETING AND PLANNING

§ 52:9S-1. Definitions

As used in this act, the following words and terms shall have the following meanings, unless the context shall indicate another or different meaning or intent:

- a. "Capital project" means any undertaking which is to be financed or funded or is proposed to be financed or funded by the issuance of bonds, notes or other evidences of indebtedness of the State or any public authority thereof; or any undertaking which is to be financed or funded or is requested to be financed or funded by an appropriation in the annual budget, where the expenditure therefor is, by statute, or under standards as they may be prescribed from time to time by the Department of the Treasury, a capital expenditure.
- b. "Commission" means the New Jersey Commission on Capital Budgeting and Planning created by section 2 of this act;
 - c. "Plan" means the State Capital Improvement Plan provided for by subsection a. of section 3. of this act.
- d. "State agency" means an executive or administrative department, office, public authority or other instrumentality of State Government.

L.1975, c. 208, s. 1, eff. Sept. 23, 1975.



TITLE 52. STATE GOVERNMENT, DEPARTMENTS AND OFFICERS SUBTITLE 1. GENERAL PROVISIONS CHAPTER 9S. COMMISSION ON CAPITAL BUDGETING AND PLANNING

§ 52:9S-2. New Jersey Commission on Capital Budgeting and Planning

2. There is hereby created a New Jersey Commission on Capital Budgeting and Planning. The commission shall consist of 12 members selected as follows: the State Treasurer and any three other members of the Executive Branch designated by the Governor to so serve at his pleasure, two members of the General Assembly, two members of the Senate and four public members from the State at large.

The members from the General Assembly shall be appointed by the Speaker of the General Assembly. The members of the Senate shall be appointed by the President of the Senate. No more than one of the members appointed by the Speaker or President shall be from the same political party. Legislative members shall serve while members of their respective houses for the term for which they have been elected.

Of the four public members two shall be appointed by the Governor with advice and consent of the Senate, no more than one of whom shall be of the same political party, and two by the Legislature, one each by the President of the Senate and the Speaker of the General Assembly, for a term of six years and until their successors are qualified, provided that the members serving on the effective date of this 1995 amendatory act shall continue to serve until the expiration of their appointments. The President of the Senate shall make the first appointment of a public member upon the expiration of the term of the public member first occurring after the effective date of this 1995 amendatory act, and the Speaker of the General Assembly shall make the second appointment of a public member upon the expiration of the term of the public member next occurring after the effective date of this act. The public members shall be chosen based upon their experience and expertise in public finance and the capital improvement process. Any vacancy among the public members shall be filled in the same manner as the original appointment, but for the unexpired term only. A member shall be eligible for reappointment.

A chairman of the commission shall be selected annually by the membership of the commission from among the public members.

Members of the commission shall serve without compensation, but public members shall be entitled to reimbursement for expenses incurred in the performance of their duties.

L.1975,c.208,s.2; amended 1995,c.398,s.1.



TITLE 52. STATE GOVERNMENT, DEPARTMENTS AND OFFICERS SUBTITLE 1. GENERAL PROVISIONS CHAPTER 9S. COMMISSION ON CAPITAL BUDGETING AND PLANNING

§ 52:9S-3 Preparation of State Capital Improvement Plan.

- 3. a. The commission shall each year prepare a State Capital Improvement Plan containing its proposals for State spending for capital projects, which shall be consistent with the goals and provisions of the State Development and Redevelopment Plan adopted by the State Planning Commission and shall be prepared after consultation with the New Jersey Council of Economic Advisors, created pursuant to P.L.1993, c.149 (C.52:9H-34 et seq.). Copies of the plan shall be submitted to the Governor and the Legislature no later than December 1 of each year. The plan shall provide:
- (1) A detailed list of all capital projects of the State which the commission recommends be undertaken or continued by any State agency in the next three fiscal years, together with information as to the effect of such capital projects on future operating expenses of the State, and with recommendations as to the priority of such capital projects and the means of funding them;
- (2) The forecasts of the commission as to the requirements for capital projects of State agencies for the four fiscal years next following such three fiscal years and for such additional periods, if any, as may be necessary or desirable for adequate presentation of particular capital projects, and a schedule for the planning and implementation or construction of such capital projects;
- (3) A schedule for the next fiscal year of recommended appropriations of bond funds from issues of bonds previously authorized;
- (4) A review of capital projects which have recently been implemented or completed or are in process of implementation or completion;
 - (5) Recommendations as to the maintenance of physical properties and equipment of State agencies;
- (6) Recommendations which the commission deems appropriate as to the use of properties reported in subsection c. of this section;
- (7) A report on the State's overall debt. This report shall include information on the outstanding general obligation debt and debt service costs for the prior fiscal year, the current fiscal year, and the estimated amount for the subsequent five fiscal years. In addition, the report shall provide similar information on capital leases and installment obligations. In addition, the report shall provide similar information on the following long-term obligations: all items comprising long-term liabilities as recorded in a schedule of long-term debt changes (bonded and non-bonded) in the State's annual comprehensive financial report prepared pursuant to section 37 of article 3 of P.L.1944, c.112 (C.52:27B-46), the unfunded actuarial accrued liability for State administered retirement systems, and the unfunded actuarial accrued liabilities for post-retirement medical and other benefits;
 - (8) An assessment of the State's ability to increase its overall debt and a recommendation on the amount




of any such increase. In developing this assessment and recommendation, the commission shall consider those criteria used by municipal securities rating services in rating governmental obligations; and

- (9) Such other information as the commission deems relevant to the foregoing matters.
- b. Each State agency shall no later than August 15 of each year provide the commission with:
- (1) A detailed list of capital projects which each State agency seeks to undertake or continue for its purposes in the next three fiscal years, together with information as to the effect of such capital projects on future operating expenses of the State, and with such relevant supporting data as the commission requests;
- (2) Forecasts as to the requirements for capital projects of such agency for the four fiscal years next following such three fiscal years and for such additional periods, if any, as may be necessary or desirable for adequate presentation of particular capital projects, and a schedule for the planning and implementation or construction of such capital projects;
- (3) A schedule for the next fiscal year of requested appropriations of bond funds from issues of bonds previously authorized;
- (4) A report on capital projects which have recently been implemented or completed or are in process of implementation or completion;
 - (5) A report as to the maintenance of its physical properties and capital equipment;
 - (6) Such other information as the commission may request.
- c. Each State agency shall, when requested, provide the commission with supplemental information in addition to that to be available to the commission under the computerized record keeping of the Department of the Treasury, Bureau of Real Property Management, concerning any real property owned or leased by the agency including its current or future availability for other State uses.
- d. A copy of the plan shall also be forwarded to the Division of Budget and Accounting each year upon its completion, and the portion of the plan relating to the first fiscal year thereof shall, to the extent it treats of capital appropriations in the annual budget, constitute the recommendations of the commission with respect to such capital appropriations in the budget for the next fiscal year.

L.1975, c.208, s.3; amended 1979, c.320, s.1; 1985, c.398, s.13; 1995, c.398, s.2; 2009, c.304.



SECTION 3 Outstanding Obligations



Aggregate Bonded and Non-Bonded Obligations (in Millions)							
as of as of Change From Percent of							
Category	June 30, 2019	June 30, 2020	Prior Year	June 30, 2020			
General Obligations (p. 10)	\$1,550.690	\$1,598.665	\$47.975	0.8%			
Obligations Subject to Appropriation (p. 11 & 12)	32,090.832	32,138.819	47.987	15.7%			
CAFR Reconciliation (p. 13)	10,770.911	10,641.268	(129.643)	5.2%			
Total CAFR Reconciled Bonded Obligations (p. 13)	44,412.433	44,378.753	(33.680)	21.7%			
Non-Bonded Obligations (p. 14)	173,268.501	159,864.150	(13,404.351)	78.3%			
Report Total:	\$217,680.934	\$204,242.903	(\$13,438.031)	100.0%			

Aggregate Bonded Obligations Supported by State Revenues							
	(in Millions)						
	as of	as of	Change From	Percent of Total			
Category	June 30, 2019	June 30, 2020	Prior Year	June 30, 2020			
General Obligations (p. 10)	\$1,550.690	\$1,598.665	\$47.975	4.7%			
Obligations Subject to Appropriation (p. 10 &11)	32,090.832	32,138.819	47.987	95.3%			
Report Total:	\$33,641.522	\$33,737.484	\$95.962	100.0%			

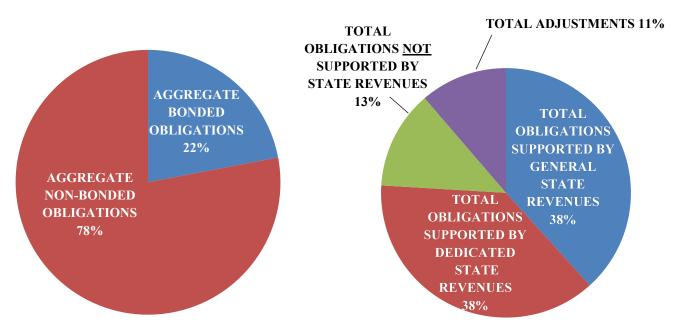
Aggregate Bonded Obligations by Source of State Support								
	(in Millions)							
	as of	as of	Change From	Percent of Total				
Category	June 30, 2019	June 30, 2020	Prior Year	June 30, 2020				
General State Revenues (p. 10 & 11)	\$17,024.636	\$17,014.398	(\$10.239)	50.4%				
Dedicated State Revenues (p. 12)	16,616.886	16,723.087	106.201	49.6%				
Report Total:	\$33,641.522	\$33,737.484	\$95.962	100.00%				



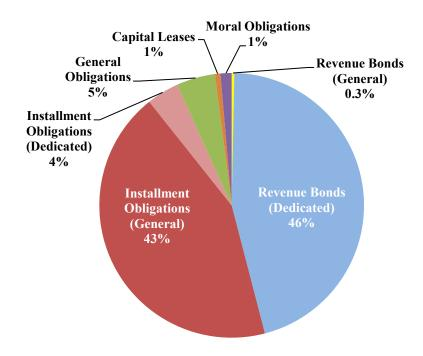
<u>Outstanding Obligations – Summary Charts</u> (AS OF JUNE 30, 2020)

AGGREGATE BONDED AND NON-BONDED OBLIGATIONS

AGGREGATE BONDED OBLIGATIONS BY REVENUE SOURCE



AGGREGATE OBLIGATIONS SUPPORTED BY GENERAL AND DEDICATED STATE REVENUES





CHANGES IN LONG-TERM OBLIGATIONS

(all amounts \$ in millions)

BONDED OBLIGATIONS

OBLIGATIONS SUPPORTED BY GENERAL STATE REVENUES GENERAL OBLIGATIONS

BOND ACT (year of enactment in parentheses)	Outstanding June 30, 2019	Additions	Deductions	Outstanding June 30, 2020	Change From Prior Year
Building Our Future (2012)	656.920	-	27.710	629.210	(27.710)
Clean Waters (1976)	0.010	-	0.010	-	(0.010)
Dam, Lake, Stream, Flood Control, Water Resources, and Wastewater Treatment Project (2003)	3.860	-	1.255	2.605	(1.255)
Green Acres, Farmland, Blue Acres, and Historic Preservation (2007)	44.830	-	8.705	36.125	(8.705)
Green Acres, Farmland and Historic Preservation, and Blue Acres (1995)	2.360	-	0.125	2.235	(0.125)
Green Acres, Water Supply and Floodplain Protection, and Farmland and Historic Preservation (2009)	262.130	33.500	12.125	283.505	21.375
Hazardous Discharge (1986)	7.880	11.000	0.420	18.460	10.580
Library Construction (2017)		75.000	-	75.000	75.000
New Jersey Green Acres, Clean Water, Farmland and Historic Preservation (1992)	0.535	-	0.535	-	(0.535)
New Jersey Open Space Preservation (1989)	4.470	-	0.325	4.145	(0.325)
Pinelands Infrastructure Trust (1985)	0.060	-	0.060	-	(0.060)
Port of New Jersey Revitalization, Dredging, Environmental Cleanup, Lake Restoration, and Delaware Bay Area Economic Development (1996)	35.745	10.500	1.885	44.360	8.615
Refunding (1985)	527.995	-	222.580	305.415	(222.580)
Securing Our Children's Future (2018)		175.000	-	175.000	175.000
Stormwater Management and Combined Sewer Overflow Abatement (1989)	2.905	5.000	0.300	7.605	4.700
Water Supply (1981)	0.990	15.000	0.990	15.000	14.010
TOTAL GENERAL OBLIGATIONS (Subtotal A)	1,550.690	325.000	277.025	1,598.665	47.975



BONDED OBLIGATIONS (continued)

OBLIGATIONS SUPPORTED BY GENERAL STATE REVENUES (continued) OBLIGATIONS SUBJECT TO APPROPRIATION

	Outstanding June 30, 2019	Additions	Deductions	Outstanding June 30, 2020	Change From Prior Year
REVENUE BONDS					
BUILDING AUTHORITY					
State Building Revenue	131.185	-	21.880	109.305	(21.880)
TOTAL REVENUE BONDS	131.185	-	21.880	109.305	(21.880)
CAPITAL LEASES					
ECONOMIC DEVELOPMENT AUTHORITY					
State Office Buildings Projects	0.790	_	0.790	_	(0.790)
HEALTH CARE FACILITIES FINANCING AUTHORITY					(====)
Greystone/ Marlboro Psychiatric Hospital Projects	236.390	_	11.075	225.315	(11.075)
TOTAL CAPITAL LEASES	237.180	-	11.865	225.315	(11.865)
INSTALLMENT OBLIGATIONS					
CHAPTER 12 - COUNTY COLLEGE BONDS Various County Bond Issues	210.651	61.216	31.678	181.113	(29.538)
•	210.001	01.210	31.070	101.113	(23.550)
ECONOMIC DEVELOPMENT AUTHORITY Biomedical Research Facilities	44.500		1.600	42.900	(1.600)
Department of Human Services Programs	4.468	-	0.746	3.722	(0.746)
Economic Development (Lafayette Yard Hotel)	2.560	_	2.560	0.722	(2.560)
Economic Recovery Fund	48.223	_	18.692	29.531	(18.692)
Liberty State Park Projects	58.055	_	7.060	50.995	(7.060)
Municipal Rehabilitation	94.615	_	4.030	90.585	(4.030)
NJ Transit Corporation Projects	613.810	500.000	56.960	1,056.850	443.040
School Facilities Construction	9,790.365	1,362.092	1,551.160	9,601.297	(189.068)
State House Project	335.075	-	7.890	327.185	(7.890)
State Government Buildings	369.295	-	6.595	362.700	(6.595)
State Pension Obligation Bonds	2,010.835	-	68.265	1,942.570	(68.265)
State Police Barracks	3.380	-	0.785	2.595	(0.785)
EDUCATIONAL FACILITIES AUTHORITY					
Capital Improvement Fund	459.445	-	50.495	408.950	(50.495)
Equipment Leasing Fund	26.665	-	6.880	19.785	(6.880)
Facilities Trust Fund	155.785	-	12.430	143.355	(12.430)
Public Library Project Grant Program	13.495	-	3.120	10.375	(3.120)
Technology Infrastructure Fund	27.675	-	2.535	25.140	(2.535)
HEALTH CARE FACILITIES FINANCING AUTHORITY					
Hospital Asset Transformation Program	170.475	-	-	170.475	-
SPORTS AND EXPOSITION AUTHORITY					
State Contract	197.105	-	43.225	153.880	(43.225)
TOTAL INSTALLMENT OBLIGATIONS	14,636.476	1,923.308	1,876.706	14,624.003	(12.474)
MORAL OBLIGATIONS					
SOUTH JERSEY PORT CORPORATION					
Marine Terminal Revenue	469.105	-	11.995	457.110	(11.995)
TOTAL MORAL OBLIGATIONS	469.105	-	11.995	457.110	(11.995)
TOTAL OBLIGATIONS SUPPORTED BY GENERAL					
STATE REVENUES Subject to Appropriation (Subtotal B)	15,473.946	1,923.308	1,922.446	15,415.733	(58.214)



BONDED OBLIGATIONS (continued)

OBLIGATIONS SUPPORTED BY DEDICATED STATE REVENUES

OBLIGATIONS SUBJECT TO APPROPRIATION (continued)

<u>-</u>	Outstanding June 30, 2019	Additions	Deductions	Outstanding June 30, 2020	Change From Prior Year
REVENUE BONDS					
GARDEN STATE PRESERVATION TRUST					
Open Space Preservation	630.869	-	71.455	559.414	(71.455)
TRANSPORTATION TRUST FUND AUTHORITY					
Transportation Program	3,903.765	1,000.000	77.285	4,826.480	922.715
Transportation System	10,637.576	1,566.110	2,193.660	10,010.026	(627.550)
TOTAL REVENUE BONDS	15,172.210	2,566.110	2,342.400	15,395.920	223.710
INSTALLMENT OBLIGATIONS					
ECONOMIC DEVELOPMENT AUTHORITY					
Cigarette Tax Revenue	562.645	-	64.100	498.545	(64.100)
Motor Vehicle Surcharges Revenue	702.268	-	32.533	669.735	(32.533)
Motor Vehicle Surcharges Revenue - Special Needs					
Housing	179.763	-	20.876	158.887	(20.876)
TOTAL INSTALLMENT OBLIGATIONS	1,444.676	-	117.509	1,327.167	(117.509)
TOTAL OBLIGATIONS SUPPORTED BY DEDICATED					
STATE REVENUES Subject to Appropriation (Subtotal C)	16,616.886	2,566.110	2,459.909	16,723.087	106.201
AGGREGATE OBLIGATIONS SUPPORTED BY					
GENERAL AND DEDICATED STATE REVENUES					
(Subtotal A+B+C)	33,641.522	4,814.418	4,659.380	33,737.484	95.962
(Subtotal A+B+C)	33,641.522	4,814.418	4,659.380	33,/3/.484	95.962



BONDED OBLIGATIONS (continued)

CAFR RECONCILIATION

	Outstanding June 30, 2019	Additions	Deductions	Outstanding June 30, 2020	Change From Prior Year
OBLIGATIONS NOT SUPPORTED BY STATE REVE	NUES				
TOBACCO SETTLEMENT FINANCING CORPORATION Master Settlement Bonds	3,037.770	-	104.400	2,933.370	(104.400)
TRANSPORTATION TRUST FUND AUTHORITY Federal Grant Anticipation Bonds	2,937.800	-	202.670	2,735.130	(202.670)
TOTAL NOT SUPPORTED BY STATE REVENUES	5,975.570	-	307.070	5,668.500	(307.070)
OBLIGATIONS RECORDED ON OTHER ENTITIES' E	BOOKS				
INSTALLMENT OBLIGATIONS CHAPTER 12 - COUNTY COLLEGE BONDS					
Various County Bond Issues ECONOMIC DEVELOPMENT AUTHORITY	(210.651)	(61.216)	(31.678)	(181.113)	29.538
Economic Development (Lafayette Yard Hotel) EDUCATIONAL FACILITIES AUTHORITY	(2.560)	-	(2.560)	-	2.560
Capital Improvement Fund Equipment Leasing Fund	(162.223) (6.750)	- -	(17.682) (1.736)	(144.541) (5.014)	17.682 1.736
TOTAL RECORDED ON OTHERS' BOOKS	(382.184)	(61.216)	(53.656)	(330.668)	51.516
MORAL OBLIGATIONS					
SOUTH JERSEY PORT CORPORATION Marine Terminal Revenue	(469.105)	-	(11.995)	(457.110)	11.995
TOTAL MORAL OBLIGATIONS	(469.105)	-	(11.995)	(457.110)	11.995
OTHER BOND ADJUSTMENTS					
BOND ACCRETION	7,734.372	-	339.979	7,394.393	(339.979)
UNAMORTIZED BOND ACCRETION	(4,337.271)	-	(350.855)	(3,986.416)	350.855
UNAMORTIZED BOND PREMIUM	2,113.782	358.333	243.517	2,228.597	114.815
STATE LINES OF CREDIT	135.747	35.122	46.898	123.971	(11.776)
TOTAL OTHER BOND ADJUSTMENTS	5,646.630	393.455	279.539	5,760.546	113.916
TOTAL CAFR RECONCILIATION (Subtotal D)	10,770.911	332.239	520.958	10,641.268	(129.643)
AGGREGATE BONDED OBLIGATIONS	44,412.433	5,146.657	5,180.338	44,378.753	(33.680)
(Subtotal A+B+C+D)	44,412.433	5, 140.057	5, 160.536	44,370.753	(33.000)



NON-	-RON	IDED	ORL	IGATI	ONS

<u>-</u>	Outstanding June 30, 2019	Additions	Deductions	Outstanding June 30, 2020	Change From Prior Year
GOVERNMENTAL ACTIVITIES					
Compensated Absences	495.038	313.664	317.449	491.253	(3.785)
Capital Leases	204.600	16.447	37.471	183.576	(21.023)
Loans Payable	1,279.358	-	-	1,279.358	-
Net Pension Liability	93,738.048	-	2,925.979	90,812.068	(2,925.979)
Pollution Remediation Obligation	52.482	-	8.964	43.518	(8.964)
OPEB Liability	75,961.589	-	10,470.027	65,491.562	(10,470.027)
Other	1,537.387	366.987	341.559	1,562.814	25.428
TOTAL GOVERNMENTAL ACTIVITIES	173,268.501	697.098	14,101.449	159,864.150	(13,404.351)
TOTAL NON-BONDED OBLIGATIONS (Subtotal E)	173,268.501	697.098	14.101.449	159.864.150	(13.404.351)

AGGREGATE BONDED & NON- BONDED OBLIGATIONS (Subtotal A+B+C+D+E)	217,680.934	5,843.755	19,281.787	204,242.903	(13,438.031)
BUSINESS-TYPE ACTIVITIES					
Compensated Absences	0.542	0.338	0.351	0.529	0.014
Deposit Fund Contracts	235.069	12.656	18.698	229.027	6.042
TOTAL BUSINESS-TYPE ACTIVITIES	235.611	12.993	19.049	229.555	6.056



10-Year H	istory of Outst	anding Obligati	ons		
	2020	2019	2018	2017	2016
Bonded Obligations					
General Obligation Bonds	\$ 1,598.665	\$ 1,550.690	\$ 1,795.260	\$ 2,039.985	\$ 1,991.645
Revenue Bonds Payable	23,859.180	23,860.020	24,232.075	24,930.080	22,418.610
Less: Unamortized Interest on CABs	(3,619.602)	(3,829.168)	(4,027.520)	(4,215.266)	(4,392.980)
Revenue Bonds Payable, Net	20,239.578	20,030.852	20,204.555	20,714.814	18,025.630
Capital Leases	225.315	237.180	247.725	271.295	285.190
Installment Obligations Payable	17,396.070	17,814.518	18,219.489	18,668.628	18,199.887
Less: Unamortized Interest on CABs	(366.814)	(508.103)	(668.067)	(843.211)	(1,029.216)
Installment Obligations Payable, Net	17,029.256	17,306.415	17,551.422	17,825.417	17,170.671
Certificates of Participation and State Lines of Credit	123.971	135.747	137.412	96.335	79.015
Tobacco Settlement Financing Corporation Bonds	2,933.370	3,037.770	3,146.655	3,977.100	4,223.335
Less: Unamortized Interest on CABs				(792.979)	(965.095)
Tobacco Settlement Financing Corporation Bonds, Net	2,933.370	3,037.770	3,146.655	3,184.121	3,258.240
Unamortized Premium	2,228.597	2,113.782	2,081.477	1,969.095	1,916.723
Aggregate Bonded Obligations	\$ 44,378.753	\$ 44,412.436	\$ 45,164.506	\$ 46,101.062	\$ 42,727.114
Annual Percent Change	-0.08%	-1.67%	-2.03%	7.90%	-1.17%
Non-Bonded Obligations					
Compensated Absences	\$ 491.253	\$ 495.038	\$ 486.868	\$ 505.422	\$ 547.613
Capital Leases	183.576	204.599	215.462	243.916	256.874
Loans Payable	1,279.358	1,279.358	1,279.358	1,279.358	1,279.358
Pollution Remediation	43.518	52.482	68.649	99.238	83.660
Other	1,562.814	1,537.387	1,697.172	1,442.936	1,345.159
Total OPEB Liability/Obligation	65,491.562	75,961.589	90,487.141	97,114.402	32,282.700
Net Pension Liability/Obligation	90,812.068	93,738.048	99,641.657	115,113.590	93,195.876
Aggregate Non-Bonded Obligations	159,864.150	173,268.501	193,876.307	215,798.862	128,991.239
Aggregate Bonded and Non-Bonded Obligations	\$ 204,242.903	\$217,680.937	\$ 239,040.813	\$ 261,899.924	\$ 171,718.353



10-Year F	listo	ory of Outsta	ındi	ing Obligati	ons			
		2015		2014		2013	2012	2011
Bonded Obligations								
General Obligation Bonds	\$	2,372.695	\$	2,157.465	\$	2,400.910	\$ 2,384.665	\$ 2,566.895
Revenue Bonds Payable		22,421.135		21,956.915		21,544.905	20,698.950	19,770.565
Less: Unamortized Interest on CABs		(4,561.200)		(4,720.464)		(4,871.211)	(5,013.954)	 (5,149.095)
Revenue Bonds Payable, Net		17,859.935		17,236.451		16,673.694	15,684.996	14,621.470
Capital Leases		298.420		311.055		314.775	212.700	232.565
Installment Obligations Payable		18,504.712		18,081.143		18,243.358	18,293.915	18,714.603
Less: Unamortized Interest on CABs		(1,221.531)		(1,417.686)		(1,618.202)	(1,821.163)	 (2,024.671)
Installment Obligations Payable, Net		17,283.181		16,663.457		16,625.156	16,472.752	16,689.932
Certificates of Participation and State Lines of Credit		79.957		84.964		92.906	100.314	85.413
Tobacco Settlement Financing Corporation Bonds		4,272.855		4,296.685		4,293.892	4,444.092	4,469.033
Less: Unamortized Interest on CABs		(982.349)		(998.657)		(1,014.077)	(1,028.653)	 (1,042.433)
Tobacco Settlement Financing Corporation Bonds, Net		3,290.506		3,298.028		3,279.815	3,415.439	3,426.600
Unamortized Premium		2,050.188		2,083.864		2,119.262	1,518.506	 1,403.949
Aggregate Bonded Obligations	\$	43,234.882	\$	41,835.284	\$	41,506.518	\$ 39,789.372	\$ 39,026.824
Annual Percent Change		3.35%	_	0.79%		4.32%	 1.95%	 3.56%
Non-Bonded Obligations								
Compensated Absences	\$	556.751	\$	568.802	\$	574.724	\$ 606.047	\$ 623.185
Capital Leases		285.188		316.975		353.929	379.352	311.219
Loans Payable		1,279.358		1,279.358		1,279.358	1,279.358	1,279.358
Pollution Remediation		80.903		73.964		86.162	92.175	80.401
Other		1,226.135		1,218.495		1,219.207	982.145	340.255
Total OPEB Liability/Obligation		27,973.800		23,573.700		20,176.700	16,818.300	13,501.000
Net Pension Liability/Obligation		78,881.827		74,773.688		14,515.981	12,838.529	 10,857.719
Aggregate Non-Bonded Obligations		110,283.962		101,804.982		38,206.061	 32,995.906	 26,993.137
Aggregate Bonded and Non-Bonded Obligations	\$	153,518.844	\$	143,640.266	\$	79,712.579	\$ 72,785.278	\$ 66,019.961



	7.7				TT .		c .		
Debt Program	Year Authorized		mount thorized	6/2	<u>Unissu</u> 0/2020		30/2019	D:	ifferenc
neral Obligation Bonds	Authorizeu	Au	unorizeu	0/3	0/2020	U/	30/2019	ועו	merenc
Clean Waters	1976		120.0		3.4		3.4		
Dam, Lake, Stream, Flood Control, Water Resources, and Wastewater	-,,,,						-		
Treatment Project	2003		200.0		38.7		38.7		
Energy Conservation	1980		50.0		1.6		1.6		
Green Acres, Cultural Centers and Historic Preservation	1987		100.0		1.0		1.0		
Green Acres, Farmland, Blue Acres, and Historic Preservation	2007		200.0		13.5		13.5		
Green Acres, Farmland and Historic Preservation, and Blue Acres	1995		340.0		18.0		18.0		
Green Acres, Water Supply and Floodplain Protection, and Farmland									
and Historic Preservation	2009		400.0		55.3		88.8		(3
Hazardous Discharge	1981		100.0		43.0		43.0		(5
Hazardous Discharge	1986		200.0		27.0		38.0		(1
Library Construction	2017		125.0		50.0		125.0		(7
Natural Resources	1980		145.0		9.6		9.6		(,
New Jersey Green Acres	1983		135.0		14.5		14.5		
New Jersey Green Acres, Clean Water, Farmland and Historic	1703		133.0		14.5		14.5		
Preservation	1992		345.0		12.9		12.9		
New Jersey Open Space Preservation	1989		300.0		18.0		18.0		
Pinelands Infrastructure Trust	1985		30.0		6.8		6.8		
Port of New Jersey Revitalization, Dredging, Environmental Cleanup,	1703		30.0		0.0		0.0		
Lake Restoration, and Delaware Bay Area Economic Development	1996		300.0		62.3		72.8		(1
Public Purpose Buildings and Community-Based Facilities Construction	1989		125.0		5.0		5.0		(1
Securing Our Children's Future	2018		500.0		325.0		500.0		(17
Stormwater Management and Combined Sewer Overflow Abatement	1989		50.0		4.5		9.5		(17
Water Supply	1981		350.0		58.1		73.1		(1
Total General Obligation Bonds	1501	\$	4,115.0	\$	768.2	\$	1,093.2	\$	(32
enue Bonds Payable									
Transportation Trust Fund Authority									
Transportation Program Bonds	2016	\$	12,000.0	\$ 1	0,094.0	\$	11,213.0	\$	(1,11
Total Revenue Bonds Payable	- -	\$	12,000.0	\$ 1	0,094.0	\$	11,213.0	\$	(1,11
allment Obligations									
Economic Development Authority	1004	Φ.	750.0	Φ.	44.7	Φ	44.7	Φ.	
Market Transition Facility	1994	\$	750.0	\$	44.7	\$	44.7	\$	
School Facilities Construction	2000		8,600.0		454.1		454.1		<i>(</i> 2.5
School Facilities Construction	2008		3,950.0		594.1		944.1		(35
Stem Cell, Life Sciences, and Biomedical Research Facilities	2006		270.0		223.2		223.2		
Educational Facilities Authority									
Dormitory Safety Trust Fund	2000		90.0		10.8		10.8		
Higher Education Capital Improvement Fund	1999		550.0		272.2		260.3		1
Higher Education Equipment Leasing Fund	1993		100.0		80.2		73.3		
Higher Education Facilities Trust Fund	1993		220.0		76.6		64.2		1
Higher Education Technology Infrastructure Fund	1997		55.0		29.9		27.3		
Public Library Project Fund Total Installment Obligations	1999	\$	45.0 14,630.0	\$	34.6 1,820.4	\$	31.5 2,133.5	\$	(31
		_		_				_	
Grand Total		2	30,745.0	\$ 1	2,682.6	Q.	14,439.7	•	(1.74



SECTION 4 Annual Debt Service Supported by State Revenues



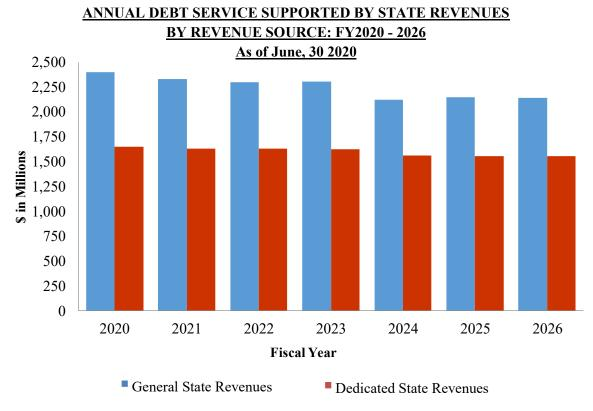
Summary of Annual Debt Service Supported by State Revenues by Revenue Source ⁽¹⁾⁽²⁾ (in Millions) As of June 30, 2020												
Category	2020	2021	2022	2023	2024	2025	2026					
Total Debt Service Supported by General State Revenues	\$2,401.690	\$2,331.071	\$2,301.066	\$2,306.071	\$2,127.560	\$2,152.004	\$2,141.739					
Total Debt Service Supported by <u>Dedicated</u> State Revenues	1,649.298	1,632.468	1,629.679	1,627.783	1,564.526	1,559.646	1,555.547					
Report Total:	\$4,050.988	\$3,963.539	\$3,930.745	\$3,933.854	\$3,692.086	\$3,711.651	\$3,697.286					

Summary o	f Annual	Debt Ser	vice Supp	orted by	State Rev	enues					
by Obligation Type ⁽¹⁾⁽²⁾ (in Millions)											
As of June 30, 2020											
Category	2020	2021	2022	2023	2024	2025	2026				
General Obligations	\$347.391	\$281.198	\$200.638	\$155.145	\$113.458	\$113.311	\$113.390				
Revenue Bonds (General)	27.756	19.401	19.376	22.703	9.279	9.275	9.544				
Capital Leases	22.264	21.434	21.436	21.433	21.435	21.434	21.434				
Installment Obligations (General)	1,915.868	1,940.130	1,996.571	2,055.130	1,942.071	1,968.227	1,957.584				
Certificates of Participation	51.018	34.070	28.297	16.897	6.793	5.192	5.352				
Moral Obligation	37.393	34.837	34.749	34.763	34.523	34.565	34.435				
Revenue Bonds (Dedicated)	1,437.980	1,444.433	1,444.402	1,444.390	1,392.817	1,394.269	1,396.614				
Installment Obligations											
(Dedicated)	211.318	188.035	185.277	183.393	171.709	165.378	158.933				
Report Total:	\$4,050.988	\$3,963.539	\$3,930.745	\$3,933.854	\$3,692.086	\$3,711.651	\$3,697.286				

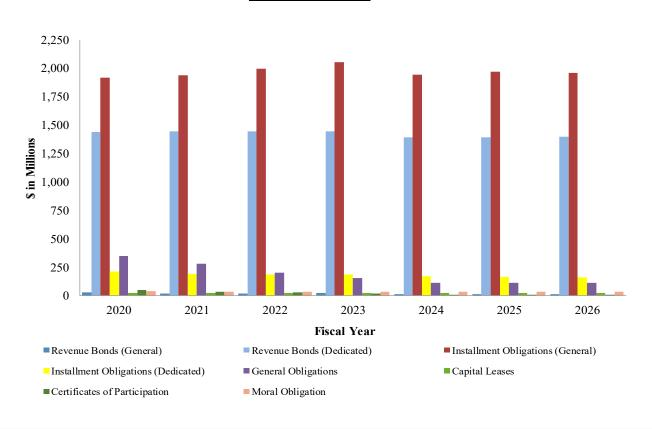
⁽¹⁾ For variable rate bonds, interest amounts were calculated with rates in effect on June 30, 2020.



⁽²⁾ Except for fiscal year 2020, debt service does not reflect the anticipated receipt of Build America Bond interest subsidy.



ANNUAL DEBT SERVICE SUPPORTED BY STATE REVENUES BY OBLIGATION TYPE: FY2020 - 2026 As of June 30, 2020





ANNUAL DEBT SERVICE SUPPORTED BY STATE REVENUES (\$ in Millions)

DEBT SERVICE SUPPORTED BY GENERAL STATE REVENUES As of June 30, 2020 2020 2021 2022 2023 2024 2025 2026 **GENERAL OBLIGATIONS** 347.391 200.638 281.198 155.145 113.458 113.311 113.390 **OBLIGATIONS SUBJECT TO APPROPRIATION REVENUE BONDS BUILDING AUTHORITY** 19.401 22.703 9.279 9.275 State Building Revenue 27.756 19.376 9.544 **TOTAL REVENUE BONDS** 27 756 19.401 19 376 22.703 9.279 9 275 9 544 **CAPITAL LEASES** ECONOMIC DEVELOPMENT AUTHORITY State Office Buildings Projects 0.830 HEALTH CARE FACILITIES FINANCING AUTHORITY 21.434 Greystone/Marlboro Psychiatric Hospital Proj. 21.434 21.436 21.433 21.435 21.434 21.434 **TOTAL CAPITAL LEASES** 22.264 21.434 21.436 21.433 21.435 21.434 21.434 **INSTALLMENT OBLIGATIONS** CHAPTER 12 - COUNTY COLLEGE BONDS Various County College Bonds 37.759 36.188 32.066 26.559 22.646 20.086 17.317 **ECONOMIC DEVELOPMENT AUTHORITY** Biomedical Research Facilities 3.465 3.463 3.467 3.466 3.466 3.465 3.465 0.914 Department of Human Services Program 0.972 0.874 0.690 0.707 0.346 0.302 2.700 Economic Development (Lafayette Yard Hotel) Economic Recovery Fund 26.600 40.099 9.938 8.108 8.115 8.111 8.104 Liberty State Park - Park Projects 9.829 9.881 Municipal Rehabilitation 8.627 14.106 14.108 14.109 14.106 14.108 14.108 N.J. Transit Corporation Projects 92.171 108.652 108.651 108.653 108.649 108.651 108.649 School Facilities Construction (1)(2) 1,025.288 1,036.025 1,119.162 1,186.594 1,137.913 1,157.504 1,184.259 24.570 State Government Buildings 24.562 24.571 24.570 24 568 24.572 24 572 23.798 23.798 23.798 23.796 23.798 23.798 23.796 State House Project State Pension Funding 493.391 472.678 506.963 506.963 506.963 506.963 506.963 State Police Barracks 0.954 0.955 0.954 0.950 **EDUCATIONAL FACILITIES AUTHORITY** 68.560 68.479 69.201 69.268 30.271 29.603 25.408 Capital Improvement Fund Equipment Leasing Fund 8.213 7.629 7.637 6.473 Facilities Trust Fund 19.696 19.694 19.697 19.691 19.692 19.692 19.694 Public Library Project Grant Program 3.725 3.727 3.723 3.721 Technology Infrastructure Fund 3.731 3.735 3.731 3.732 3.735 3.736 3.735 HEALTH CARE FACILITIES FINANCING AUTHORITY Hospital Asset Transformation Program 8.524 14.749 14.893 14.896 14.891 14.897 14.894 SPORTS AND EXPOSITION AUTHORITY State Contract 53.303 50.786 33.141 32.892 22.551 32.697 2.317 **TOTAL INSTALLMENT OBLIGATIONS** 1,915.868 1.940.130 1,996.571 2,055.130 1,942.071 1.968.227 1,957.584 **CERTIFICATES OF PARTICIPATION** Non-Bonded State Lines of Credit 51.018 34.070 28.297 16.897 6.793 5.192 5.352 TOTAL CERTIFICATES OF PARTICIPATION 51.018 34.070 28.297 16.897 6.793 5.192 5.352 MORAL OBLIGATIONS SOUTH JERSEY PORT CORPORATION 37.393 34.837 34.749 34.763 Marine Terminal Revenue 34.523 34.565 34.435 37.393 34.837 34.749 34.523 **TOTAL MORAL OBLIGATIONS** 34.763 34.565 34.435



TOTAL DEBT SERVICE SUPPORTED BY

GENERAL STATE REVENUES 2,401.690

2,331.071

2,301.066

2,306.071

2,127.560

2,152.004

DEBT SERVICE SUPPORTED BY DEDICATED STATE REVENUES

As of June 30, 2020

_	2020	2021	2022	2023	2024	2025	2026
OBLIGATIONS SUBJECT TO APPROPRIATION	<u>ON</u>						
REVENUE BONDS							
GARDEN STATE PRESERVATION TRUST							
Open Space Preservation	97.640	97.641	97.641	97.640	97.641	97.998	97.997
TRANSPORTATION TRUST FUND AUTHORITY							
Transportation System (2)	1,050.523	1,039.720	1,039.700	1,039.692	988.183	989.174	991.544
Transportation Program (1)	289.818	307.073	307.060	307.058	306.994	307.096	307.072
TOTAL REVENUE BONDS	1,437.980	1,444.433	1,444.402	1,444.390	1,392.817	1,394.269	1,396.614
INSTALLMENT OBLIGATIONS							
ECONOMIC DEVELOPMENT AUTHORITY							
Motor Vehicle Surcharges Revenue	77.683	62.413	62.408	59.626	65.361	61.656	57.462
Motor Vehicle Surcharges Revenue - Special							
Needs Housing	41.893	39.580	39.577	43.057	32.751	32.462	32.399
Cigarette Tax Revenue	91.742	86.042	83.292	80.710	73.598	71.260	69.073
TOTAL INSTALLMENT OBLIGATIONS	211.318	188.035	185.277	183.393	171.709	165.378	158.933
TOTAL DEBT SERVICE SUPPORTED BY							
DEDICATED STATE REVENUES	1,649.298	1,632.468	1,629.679	1,627.783	1,564.526	1,559.646	1,555.547

AGGREGATE DEBT SERVICE SUPPORTED BY STATE REVENUES	4,050.988	3,963.539	3,930.745	3,933.854	3,692.086	3,711.651	3,697.286
BREAKDOWN:							
TOTAL PRINCIPAL	2,121.213	2,100.524	2,135.969	2,233.047	2,080.718	2,053.626	2,291.043
TOTAL INTEREST	1,929.775	1,863.014	1,794.776	1,700.806	1,611.368	1,658.025	1,406.243

⁽¹⁾ For variable rate bonds, interest amounts were calculated with rates in effect on June 30, 2020.



⁽²⁾ Except for fiscal year 2020, debt service does not reflect the anticipated receipt of Build America Bond interest subsidy.

SECTION 5 Obligation Profiles



State of New Jersey - General Obligations



"A"

"A-"

"A-"

Authorizing Legislation

CAFR Category

Underlying Ratings
(as of June 30, 2020)

Various Bond Acts

General Obligations

Woody's S&P Fitch KBRA

"A3"

Overview

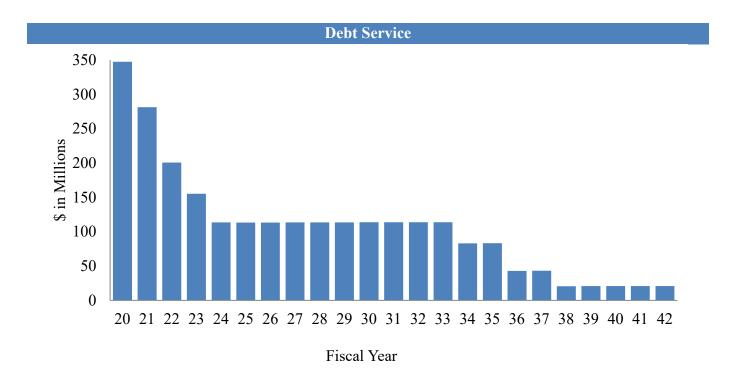
General Obligations of the State are authorized from time to time by acts of the State Legislature, subject to approval by voter referendum. Each such "Bond Act" sets forth the authorized amounts and purposes of the bonds, as well as certain parameters for issuing the bonds, such as maximum term. Purposes for bond issues have included open space and farmland preservation, water supply protection, transportation, higher education, port development, economic development, hazardous waste remediation, and many other public purposes.

Certain decisions relating to the bond sale, including the setting of interest rates and amortization of the bonds, are delegated to the "Issuing Officials" of the State, comprising the Governor, Treasurer and Director of the Division of Budget and Accounting. The State Treasurer is directed to hold and invest the proceeds of the bond sale pending their expenditure in separate funds as established in the Bond Act. The Refunding Bond Act of 1985 sets forth the procedures and parameters for issuing refunding bonds issued under any other Bond Act.

The Bond Acts provide that the bonds authorized represent a debt of the State, and the faith and credit of the State are pledged to their repayment.

		Bonds Outstanding		
Date of Issue	Series	Par Amount Issued	Par Amount Outstanding	Final Maturity Date
June 12, 2009	Refunding O	\$228,760,000	\$40,490,000	August 1, 2022
October 13, 2010	Refunding Q	523,330,000	176,220,000	August 15, 2021
May 23, 2013	Various Purposes	350,000,000	261,050,000	June 1, 2033
December 18, 2014	Various Purposes	525,000,000	436,565,000	June 1, 2035
March 31, 2016	Refunding T	131,325,000	88,705,000	June 1 2023
December 21, 2016	Various Purposes	300,000,000	270,635,000	June 1, 2037
January 23, 2020	Various Purposes	325,000,000	325,000,000	June 1, 2042
	Total	\$2,383,415,000	\$1,598,665,000	





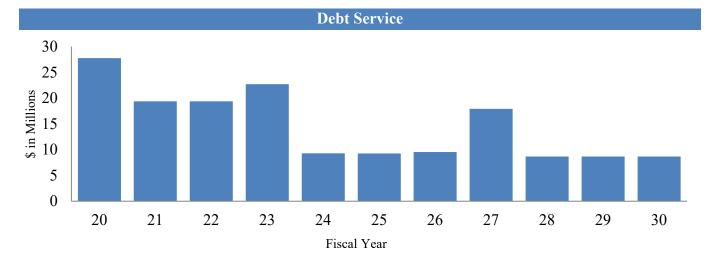


Building Authority

Authorizing Legislation	CAFR Category	Underlying Ratings (as of June 30, 2020)			
(P.L. 1981, c. 120)	Revenue Bonds	Moody's "Baa1"	S&P "BBB+"	Fitch "BBB+"	KBRA N/R
	Overview				

The New Jersey Building Authority was created in 1981 and established in the Department of the Treasury for the purpose of financing, acquiring, constructing, reconstructing, rehabilitating, and improving office buildings and related facilities for use by State agencies. The NJBA's role has since been expanded to include the design and construction of correctional facilities as well as the restoration and renovation of historic public buildings. Debt service on the bonds is payable pursuant to a lease between the State Treasurer and the Authority, subject to appropriation by the State Legislature.

		Bonds Outstandi	ng	
Date of Issue	Series	Par Amount Issued	Par Amount Outstanding	Final Maturity Date
June 11, 2009	2009A (Ref)	\$90,470,000	\$17,895,000	December 15, 2026
December 1, 2009	2009B (Ref)	30,925,000	9,575,000	December 15, 2022
November 22, 2013	2013A (Ref)	258,580,000	27,575,000	June 15, 2027
March 31, 2016	2016A (Ref)	97,585,000	54,260,000	June 15, 2030
	Total	\$477,560,000	\$109,305,000	





EDA – Biomedical Research Facilities



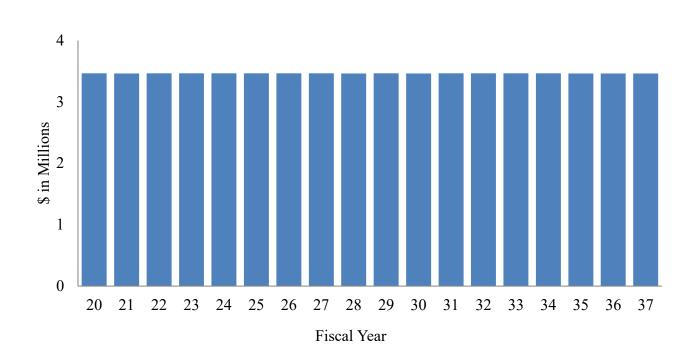
Authorizing Legislation	CAFR Category	Underlying Ratings (as of June 30, 2020)			
(P.L. 2006, c. 102)	Installment Obligations	Moody's	S&P	Fitch	KBRA
()		"Baa1"	"BBB+"	"BBB+"	N/R

Overview

The EDA has issued bonds for land acquisition, construction, development and equipping of a 65,000 square foot Health Sciences Center located on .86 acres of land in the City of Camden, Camden County, New Jersey. The Health Sciences Center will house a biomedical research facility, including instructional and clinical space, research offices and laboratories. Debt service on the bonds is payable pursuant to a lease between the EDA and the State Treasurer, subject to appropriation by the State Legislature.

		Bonds Outstanding		
		Par Amount	Par Amount	
Date of Issue	Series	Issued	Outstanding	Final Maturity Date
September 8, 2016	2016A	\$46,850,000	\$42,900,000	July 15, 2036
	Total	\$46,850,000	\$42,900,000	

Debt Service





EDA – Cigarette Tax Revenue Program

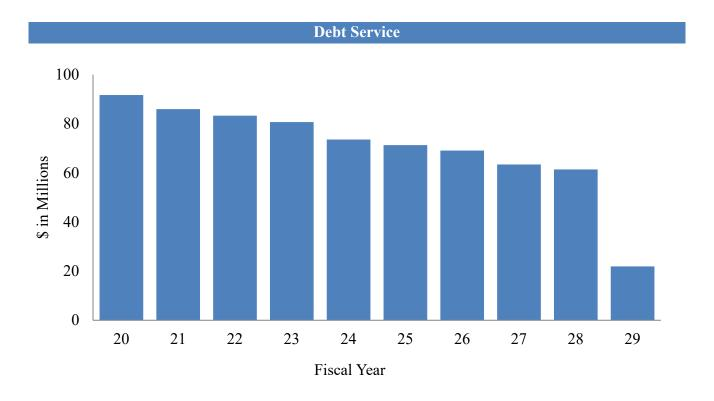


Authorizing Legislation	CAFR Category	Underlying Ratings (as of June 30, 2020)			
(D.I. 2004 a 69)	Installment Obligations	Moody's	S&P	Fitch	KBRA
(P.L. 2004, c.68)		"Baa2"	"BBB+"	"BBB"	N/R

Overview

The Cigarette Tax Securitization Act authorized the EDA to issue bonds payable from, and secured by, a dedicated portion of cigarette tax revenues received by the State each fiscal year. The dedicated portion is equivalent to the revenue collected by the State from \$0.0325 per cigarette. The Act also authorized the State Treasurer to use the proceeds of the bond issue for any legal purpose for which moneys on deposit in the General Fund may be used. Debt service on the bonds is payable pursuant to a contract between the EDA and the State Treasurer, subject to appropriation by the State Legislature.

		Bonds Outstanding		
			Par Amount	
Date of Issue	Series	Par Amount Issued	Outstanding	Final Maturity Date
April 18, 2012	2012(Ref)	\$1,041,745,000	\$498,545,000	June 15, 2029
	Total	\$1,041,745,000	\$498,545,000	





EDA – Department of Human Services

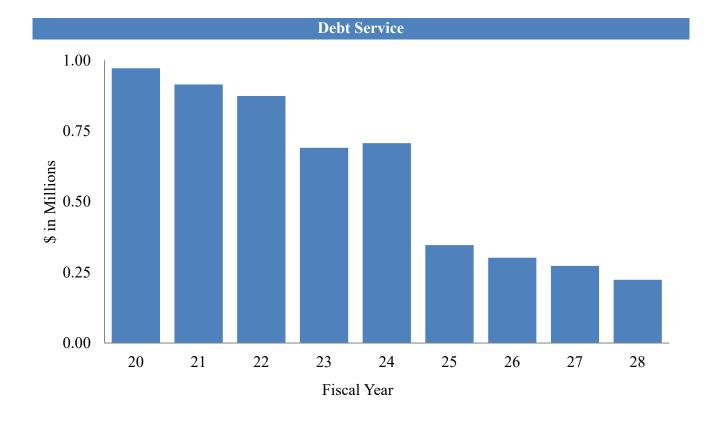


Authorizing Legislation	CAFR Category	Underlying Ratings (as of June 30, 2020)			
(P.L. 1974, c. 80)	Installment Obligations	Moody's N/R	S&P "BBB-"	Fitch N/R	KBRA N/R

Overview

The EDA has issued bonds to finance loans to various nonprofit corporations which provide certain social services, including mental health services, youth services and services for the developmentally disabled. The payment of debt service on these bonds as well as the payment of certain other expenses incurred by the social service providers is made by the State pursuant to service contracts between the State Department of Human Services and these providers, subject to appropriation by the State Legislature. The contracts have one-year terms and are subject to annual renewal.

		Bonds Outstanding		
Date of Issue	Series	Par Amount Issued	Par Amount Outstanding	Final Maturity Date
December 15, 1999	1999A	\$8,810,000	\$1,260,000	July 1, 2023
June 26, 2002	2002(Ref)	24,750,000	2,462,000	July 1, 2027
	Total	\$33,560,000	\$3,722,000	





EDA – Economic Recovery Fund

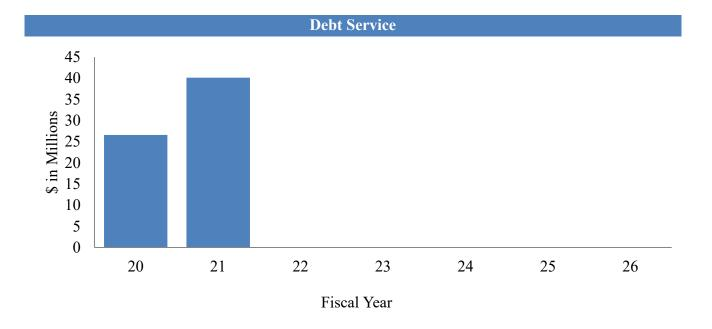


Authorizing Legislation	CAFR Category	Underlying Ratings (as of June 30, 2020)			
(P.L. 1992, c. 16)	Installment Obligations	Moody's	S&P	Fitch	KBRA
(1.L. 1)/2, C. 10)		"Baa1"	"BBB+"	"BBB+"	N/R

Overview

The Economic Recovery Fund Act of 1992 established the Economic Recovery Fund to provide a source of funds for economic development projects, to establish new programs to assist small businesses, and to leverage funds for economic recovery through such mechanisms as public-private partnerships, grants, guarantees and direct loans. The Act also authorized the EDA to issue bonds for the purposes of the Economic Recovery Fund. Pursuant to the Act, the EDA and the State Treasurer entered into an agreement through which the EDA has agreed to undertake the financing of certain projects and the State Treasurer has agreed to credit the Fund from the General Fund amounts equivalent to payments due to the State under an agreement with the Port Authority of New York and New Jersey. Debt service on the bonds is payable from such amounts provided under the State contract, subject to appropriation by the State Legislature.

		Bonds Outstanding		
Date of Issue	Series	Par Amount Issued	Par Amount Outstanding	Final Maturity Date
October 1, 1992	1992A	\$182,762,869	\$37,100,000	March 15, 2021
August 6, 2003	2003A(Ref)	62,021,361	11,122,725	March 15, 2021
	Total	\$244,784,230	\$48,222,725	





EDA – Liberty State Park – Park Projects



Authorizing Legislation	CAFR Category	Underlying Ratings (as of June 30, 2020)			
(P.L. 1974, c. 80)	Installment Obligations	Moody's "Baa1"	S&P "BBB+"	Fitch "BBB+"	KBRA "A-"

Overview

The EDA has issued bonds for (i) the construction of a parking lot adjacent to the Liberty Science Center, (ii) the expansion and renovation of another parking lot at Liberty State Park, (iii) the acquisition and development of a system for transporting park visitors between attractions and (iv) acquisition and construction of various infrastructure, landscaping, active recreation and open space elements in the park. Debt service on the bonds is payable pursuant to a lease between the EDA and the State Treasurer, subject to appropriation by the State Legislature.

		Bonds Outstanding		
			Par Amount	Final Maturity
Date of Issue	Series	Par Amount Issued	Outstanding	Date
November 24, 2015	2015A(Ref)	\$79,670,000	\$50,995,000	June 15, 2027
	Total	\$79,670,000	\$50,995,000	

Debt Service

\$ in Millions

Fiscal Year



EDA – Motor Vehicle Surcharges (Special Needs Housing)

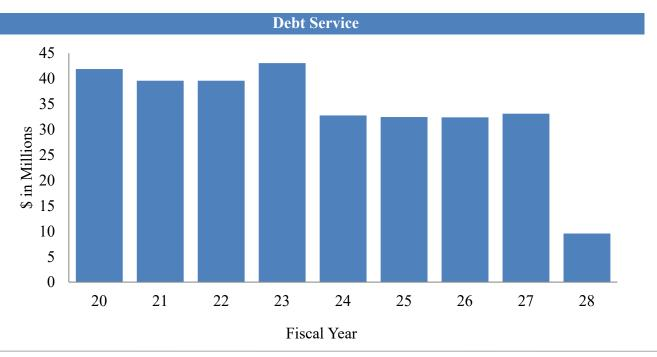


Authorizing Legislation	CAFR Category	Underlying Ratings (as of June 30, 2020)			
(P.L. 2005, c. 163) (P.L. 2004, c. 70)	Installment Obligations	Moody's Senior: "Baa1" Sub.: "Baa2"	S&P "BBB+"	Fitch N/R	KBRA N/R

Overview

The Special Needs Housing Trust Fund Act of 2005 amended the Motor Vehicle Surcharges Act of 2004 and authorized the EDA to issue bonds in an amount not to exceed \$200 million to fund grants and loans for the costs of special needs housing projects in the State. Upon issuance, proceeds of the bonds are delivered to the New Jersey Housing and Mortgage Finance Agency for expenditure pursuant to the Act. The bonds are payable from, and secured by, certain dedicated motor vehicle surcharge revenues. The pledge of certain of the surcharges is subject and subordinate to the Motor Vehicle Commission bonds, which have since matured. Debt service on the bonds is payable solely from the pledged revenues pursuant to a contract between the EDA and the State Treasurer, subject to appropriation by the State Legislature.

Bonds Outstanding					
Date of Issue	Series	Par Amount Issued	Par Amount Outstanding	Final Maturity Date	
September 7, 2007	2007A1-A2-B	155,126,311	\$138,091,736	July 1, 2027	
September 20, 2017	2017B (Sub.)	28,430,000	20,795,000	July 1, 2022	
	Total	\$234,938,197	\$158,886,736		





EDA – Motor Vehicle Surcharges

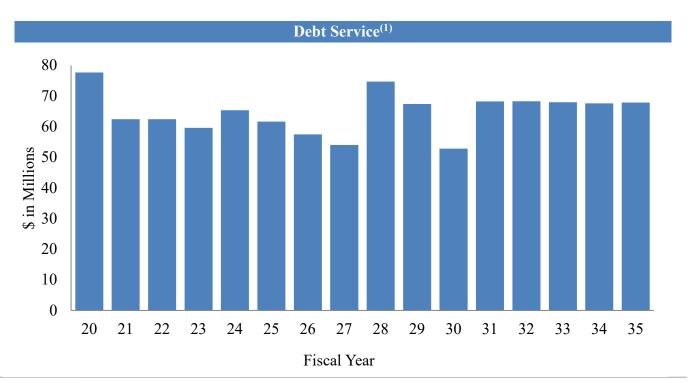


Authorizing Legislation	CAFR Category	Underlying Ratings (as of June 30, 2020)		
(P.L. 2004, C. 70)	Installment Obligations	Moody's Senior: "Baa1" Sub.: "Baa2" Sub.:		

Overview

The Motor Vehicle Surcharges Act of 2004 authorized the EDA to issue bonds payable from, and secured by, certain defined motor vehicle surcharge revenues. The Act also authorized the State Treasurer to use the proceeds of the bond issue for any legal purpose for which monies on deposit in the General Fund may be used. The pledge of certain of the surcharges is subject and subordinate to the Motor Vehicle Commission Bonds, which have since matured. Debt service on the bonds is payable solely from the pledged revenues pursuant to a contract between the EDA and the State Treasurer, subject to appropriation by the State Legislature. The Act was amended in 2005 to authorize the EDA to issue up to \$200 million of motor vehicle surcharge revenue bonds to fund grants and loans for special needs housing projects in the State. Those bonds are described separately in this report.

		Bonds Outstanding		
Date of Issue	Series	Par Amount Issued	Par Amount Outstanding	Final Maturity Date
August 25, 2004	2004A	\$807,502,356	\$152,993,309	July 1, 2026
September 20, 2017	2017A (Sub.)	549,275,000	549,275,000	July 1, 2034
	Total	\$1,356,777,356	\$669,734,860	





EDA – Municipal Rehabilitation

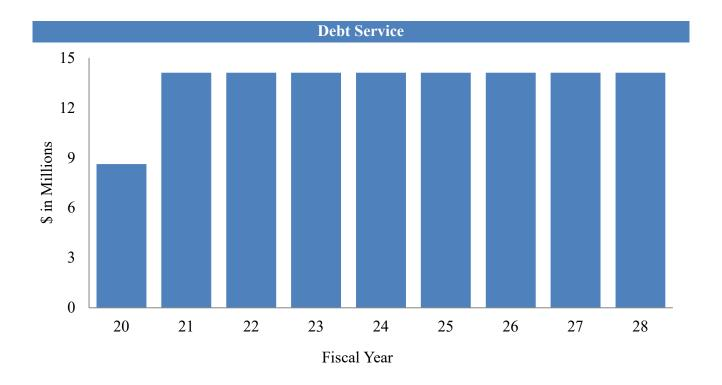


Authorizing Legislation	CAFR Category	Underlying Ratings (as of June 30, 2020)			
(P.L. 2002, c. 43)	Installment Obligations	Moody's "Baa1"	S&P "BBB+"	Fitch "BBB+"	KBRA N/R

Overview

The Municipal Rehabilitation and Economic Recovery Act of 2002 authorized the EDA to issue bonds for the purpose of providing loans and grants to sustain economic activity in certain qualified municipalities as defined in the Act. Debt service on the bonds is paid pursuant to a contract between the EDA and the State Treasurer, subject to appropriation by the State Legislature.

	Bonds Outstanding					
Date of Issue	Series	Par Amount Issued	Par Amount Outstanding	Final Maturity Date		
April 4, 2003	2003B	\$132,030,000	\$41,565,000	April 1, 2025		
June 10, 2019	2019A (Ref.) (Dir. Purch.)	43,730,000	43,730,000	April 1, 2028		
June 10, 2019	2019B (Ref.) (Tax.) (Direct Purchase)	5,290,000	5,290,000	April 1, 2027		
	Total	\$181,050,000	\$90,585,000			





⁽¹⁾ Debt service in fiscal year 2020 includes turbo bond principal payment of \$15.275 million on September 1, 2019.

EDA – New Jersey Transit Corporation Projects

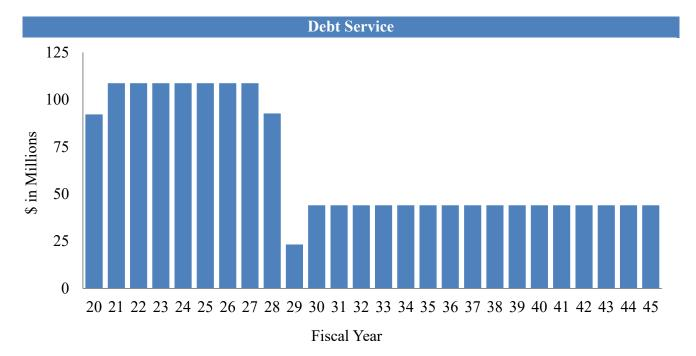


Authorizing Legislation	CAFR Category	Underlying Ratings (as of June 30, 2020)			
(P.L. 1974, c. 80)	Installment Obligations	Moody's "Baa1"	S&P "BBB+"	Fitch "BBB+"	KBRA N/R

Overview

In 2017, the EDA issued bonds to finance certain NJ Transit projects and to refund certificates of participation in basic lease payments by the State as lessee pursuant to several equipment lease purchase agreements (Series 2004A, 2008A & 2009A). In 2020, the EDA issued bonds to finance the acquisition of commuter busses and locomotives by NJ Transit. Pursuant to sublease agreements between the NJ Transit and the EDA, NJ Transit is required to make rental payments to the EDA in amounts sufficient to pay debt service on the bonds. These rental payments are in turn secured by amounts the Corporation receives from the State under Funding Agreements approved by the State Commissioner of Transportation. Pursuant to the Funding Agreements, the State makes payments to NJ Transit from amounts appropriated by the State Legislature to the Transportation Trust Fund Authority for such purposes.

		Bonds Outstanding		
Date of Issue	Series	Par Amount Issued	Par Amount Outstanding	Final Maturity Date
January 23, 2017	2017 A	\$64,060,000	\$64,060,000	November 1, 2027
January 23, 2017	2017 B (Ref)	563,595,000	492,790,000	November 1, 2027
January 16, 2020	2020 A	500,000,000	500,000,000	November 1, 2044
	Total	\$1,127,655,000	\$1,056,850,000	





EDA – School Facilities Construction



Authorizing Legislation

CAFR Category

Underlying Ratings
(as of June 30, 2020)

(P.L. 2000 c. 72, §§ 1-30, 57-71)
(P.L. 2008, c. 39)

Installment Obligations

"Baa1" "BBB+" "BBB+" N/R

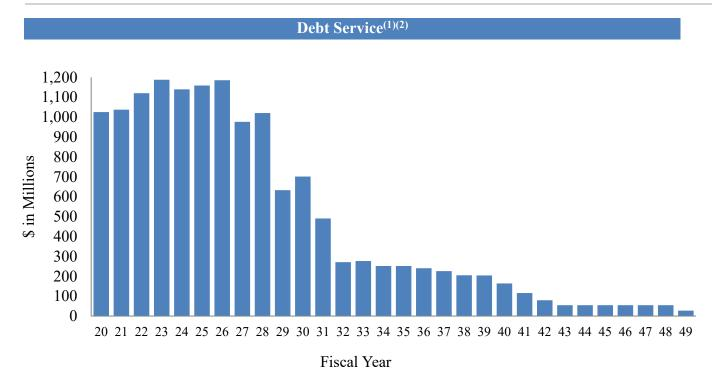
Overview

The Education Facilities Construction and Financing Act authorized the EDA to issue bonds and other obligations to finance the State's share of costs for various school facilities projects being undertaken by, or for the benefit of, school districts throughout the State. Upon the issuance of bonds, the EDA delivers the proceeds of the bonds to the Schools Development Authority (the successor agency to the former Schools Construction Corporation), for expenditure in accordance with the Act. The Act originally provided that the aggregate principal amount of the bonds, notes or other obligations which may be issued by the Authority for the State's share of costs of school facilities projects shall not exceed: \$100 million for county vocational school districts, \$6.0 billion for "Abbott" districts, and \$2.5 billion for all other districts. The Act was amended in 2008 to authorize additional bonds for the State's share of costs of school facilities projects in an aggregate principal amount not to exceed \$50 million for county vocational school districts, \$2.9 billion for SDA (formerly "Abbott") districts, and \$1.0 billion for all other districts. Debt service on the EDA's School Facilities Construction Bonds is payable pursuant to a contract between the EDA and the State Treasurer, subject to appropriation by the State Legislature.

Bonds Outstanding							
			Par Amount	Final			
Date of Issue	Series	Par Amount Issued	Outstanding	Maturity Date			
January 27, 2005	2005K (Ref.)	\$700,000,000	\$180,375,000	December 15, 2021			
May 23, 2005	2005N (Ref.)	677,465,000	537,770,000	September 1, 2029			
January 20, 2011	2011EE (Ref.)	777,260,000	298,390,000	September 1, 2025			
February 22, 2011	2011GG (Ref.)	498,035,000	265,715,000	September 1, 2027			
May 2, 2012	2012II (Ref.)	407,135,000	180,875,000	March 1, 2027			
October 3, 2012	2012KK	136,880,000	49,770,000	March 1, 2038			
January 31, 2013	2013I (Notes) (Ref.)	380,515,000	380,515,000	March 1, 2028			
January 31, 2013	2013NN (Ref.)	1,629,710,000	1,400,750,000	March 1, 2031			
May 6, 2014	2014PP (Ref.)	553,845,000	335,240,000	June 15, 2031			
May 6, 2014	2014RR	60,000,000	60,000,000	June 15, 2035			
May 6, 2014	2014SS (Dir. Purchas.)	197,140,000	197,140,000	June 15, 2024			
October 17, 2014	2014 Series UU	525,000,000	430,050,000	June 15, 2040			
August 31, 2015	2015WW	500,000,000	492,040,000	June 15, 2040			
August 31, 2015	2015XX (Ref.)	1,259,625,000	1,083,300,000	June 15, 2027			
December 8, 2016	2016AAA	342,850,000	325,240,000	June 15, 2041			
December 8, 2016	2016BBB (Ref.)	553,970,000	553,970,000	June 15, 2031			
December 8, 2016	2016CCC (Tax.) (Ref.)	180,210,000	91,305,000	June 15, 2031			
October 5, 2017	2017DDD	350,000,000	333,775,000	June 15, 2042			



	Bonds Outstanding					
Date of Issue	Series	Par Amount Issued	Par Amount Outstanding	Final Maturity Date		
November 28, 2018	2018EEE	\$350,000,000	\$350,000,000	June 15, 2048		
November 28, 2018	2018FFF (Ref.)	50,505,000	50,505,000	June 15, 2029		
June 5, 2019	2019GGG (Ref.) (Crossover) (D.P.)	434,765,000	434,765,000	September 1, 2027		
June 5, 2019	2019HHH-1 (Ref.) (Tax.) (Direct Purch.)	21,060,000	21,060,000	September 1, 2022		
June 5, 2019	2019HHH-2 (Ref.) (Tax.) (Direct Purch.)	31,225,000	31,225,000	September 1, 2022		
April 29, 2019	2019III (Ref.) (D.P.)	111,980,000	111,980,000	December 15, 2031		
June 6, 2019	2019JJJ (Ref.) (D.P.)	43,450,000	43,450,000	September 1, 2027		
March 24, 2020	2019KKK (Ref.) (D.P.)	68,962,000	68,962,000	December 15, 2032		
November 19, 2020	2019LLL	350,000,000	350,000,000	June 15, 2049		
November 19, 2020	2019MMM (Ref.)	98,945,000	98,945,000	June 15, 2036		
November 19, 2020	2019NNN (Ref.) (Tax.)	246,730,000	246,730,000	June 15, 2037		
June 15, 2020	2020OOO (D.P.)	299,250,000	299,250,000	June 15, 2025		
June 15, 2020	2020PPP (D.P.) (Tax.)	298,205,000	298,205,000	June 15, 2025		
	Total	\$12,134,717,000	\$9,601,297,000			



- (1) Except for fiscal year 2020, debt service does not reflect the anticipate receipt of Build America Bond interest subsidy.
- (2) Interest on floating rate notes is modeled with rates as of June 30, 2020.

EDA – State Government Buildings Projects

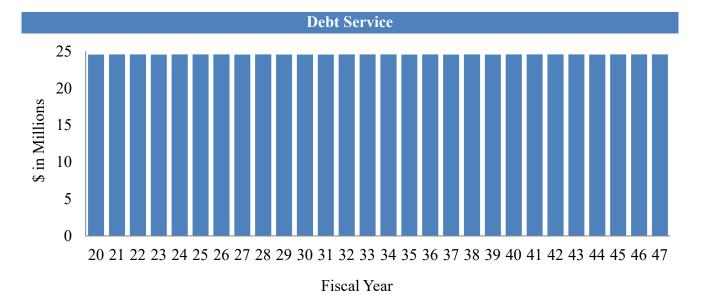


Authorizing Legislation	CAFR Category	Underlying Ratings (as of June 30, 2020)			
(P.L. 1974, c. 80)	Installment Obligations	Moody's "Baa1"	S&P "BBB+"	Fitch "BBB+"	KBRA N/R

Overview

The EDA issue bonds to finance the Health Department Office Project, the Taxation Division Office Project and the Juvenile Justice Commission Facilities Projects. Debt service on the bonds is payable pursuant to lease agreements between the EDA and the State, subject to appropriation by the State Legislature.

Bonds Outstanding					
Date of Issue	Series	Par Amount Issued	Par Amount Outstanding	Final Maturity Date	
January 8, 2018	2018 Series A	\$196,280,000	\$196,280,000	June 15, 2047	
January 8, 2018	2018 Series B (Tax.)	19,075,000	6,095,000	June 15, 2021	
January 8, 2018	2018 Series C	160,325,000	160,325,000	June 15, 2047	
	Total	\$375,680,000	\$362,700,000		





EDA – State House Project

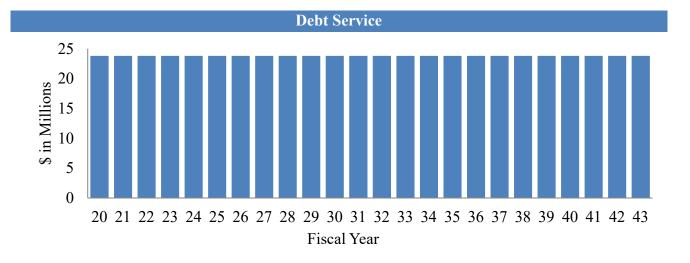


Authorizing Legislation	CAFR Category	Underlying Ratings (as of June 30, 2020)			
(P.L. 1974, c. 80)	Installment Obligations	Moody's "Baa1"	S&P "BBB+"	Fitch" BBB+"	KBRA N/R

Overview

The EDA issued bonds to (i) finance the costs of the historic rehabilitation, renovation and improvement of the Executive State House, including, but not limited to the design, planning, construction, reconstruction, relocation, installation, removal, establishment, repair or rehabilitation thereof; (ii) finance the costs of the renovation and improvement to the Legislative State House; (iii) refund all or a portion of bonds of the New Jersey Building Authority that financed or refinanced projects at the State House Complex (as defined in N.J.S.A. 52:31-36). The State Capitol Joint Management Commission ("JMC") leased the Executive and Legislative State House (the "State House") to the EDA pursuant to a lease between the JMC, as lessor, and the EDA, as lessee. The EDA subleased the State House to the JMC pursuant to an agreement and sublease between the EDA, as sublessor, and the JMC, as sublessee (the "Sublease"). The 2017 Bonds will be payable from rent to be paid, subject to appropriation, by the JMC pursuant to the sublease.

Bonds Outstanding						
Date of Issue	Series	Par Amount Issued	Par Amount Outstanding	Final Maturity Date		
May 11, 2017	2017A (Notes) (Tax.)(Ref.) (Direct Purchase)	\$42,775,000	\$27,185,000	June 15, 2024		
May 11, 2017	2017B (Notes) (Direct Purchase)	300,000,000	300,000,000	June 15, 2043		
	Total	\$342,775,000	\$327,185,000			





EDA – State Pension Funding

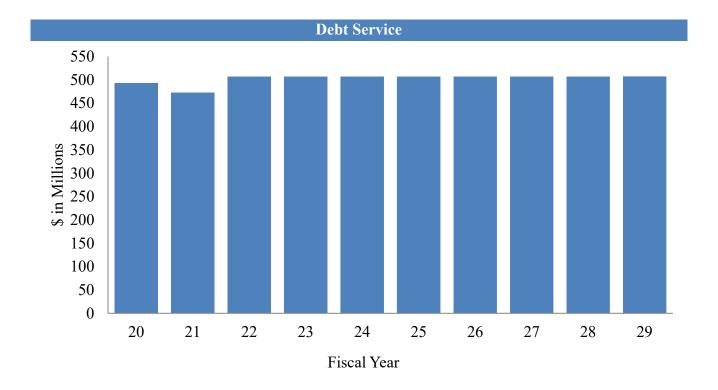


Authorizing Legislation	CAFR Category	Underlying Ratings (as of June 30, 2020)			
(P.L. 1997, c. 114)	Installment Obligations	Moody's "Baa1"	S&P "BBB+"	Fitch "BBB+"	KBRA N/R

Overview

The Pension Bond Funding Act of 1997 authorized the EDA to issue bonds to fund a portion of the unfunded accrued pension liability for the State's retirement systems. The proceeds of the bonds, together with amounts derived from the revaluation of pension assets pursuant to companion legislation enacted at the same time, were sufficient to fully fund the then unfunded accrued pension liability. Debt service on the bonds is payable pursuant to a contract between the State Treasurer and the EDA, subject to appropriation by the State Legislature.

		Bonds Outstanding		
Date of Issue	Series	Par Amount Issued	Par Amount Outstanding	Final Maturity Date
June 30, 1997	1997A & B	\$2,541,342,432	\$1,567,570,030	February 15, 2029
March 13, 2003	2003 (Ref)	375,000,000	375,000,000	February 15, 2029
	Total	\$2,916,342,432	\$1,942,570,030	





EDA – State Police Barracks



Authorizing Legislation	CAFR Category	Underlying Ratings (as of June 30, 2020)			
P.L. 1974, c. 80	Installment Obligations	Moody's N/R	S&P N/R	Fitch N/R	KBRA N/R

Overview

The EDA issued bonds to finance (i) the acquisition of five parcels of land and the existing State Police Barracks buildings thereon; and (ii) the rehabilitation of such buildings, parking facilities and any other structures and improvements existing thereon. The facilities are located in the municipalities of Bellmawr, Franklin, Hope, Perryville, and Upper Deerfield. Debt service on the bonds is payable pursuant to a lease agreement between the EDA and the State Treasurer, subject to appropriation by the State Legislature.

		Bonds Outstanding		
			Par Amount	Final
Date of Issue	Series	Par Amount Issued	Outstanding	Maturity Date
August 9, 2011	2011	\$8,630,000	\$2,595,000	June 15, 2023
	Total	\$8,630,000	\$2,595,000	

0.75 0.75 0.25 0.00 20 21 22 23 24 25 26 Fiscal Year



Educational Facilities Authority



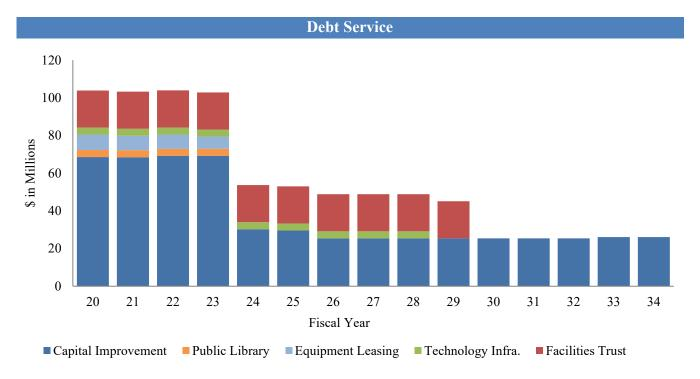
Authorizing Legislation	CAFR Category	Underlying Ratings (as of June 30, 2020)			
(P.L. 1967, c. 271)	Installment Obligations	Moody's "Baa1"	S&P "BBB+"	Fitch" BBB+"	KBRA N/R

Overview

The New Jersey Educational Facilities Authority (the "EFA") was created in the 1960's for the purpose of financing certain capital needs of the state's public and private colleges and universities. The EFA primarily serves as a financing conduit, and any such bonds issued by the EFA are secured solely by revenues pledged by the institution; these bonds have no state backing, there is no pledge of resources by the State, and there is no recourse to the State, legal, moral or otherwise. As such, these bonds are not included or discussed in this report. For more information on the EFA's client-supported financings and other activities, please visit their website: www.njefa.com.

The EFA is also authorized to issue bonds on behalf of county colleges under P.L. 1971, c. 12. Under this "Chapter 12" program, for bonds issued by county colleges (or by the EFA on behalf of county colleges) for certain capital expenses as defined in the statute, the State will cover 50% of the debt service, subject to annual appropriation. To date the EFA has one such bond issue on behalf of several county colleges. Those bonds have since matured.

Beginning in 1993, the State from time to time enacted legislation authorizing the EFA to issue bonds supported by State revenues for certain capital programs as authorized in such legislation. Each such program and financing history is discussed on the following pages.





EFA - Higher Education Capital Improvement Fund

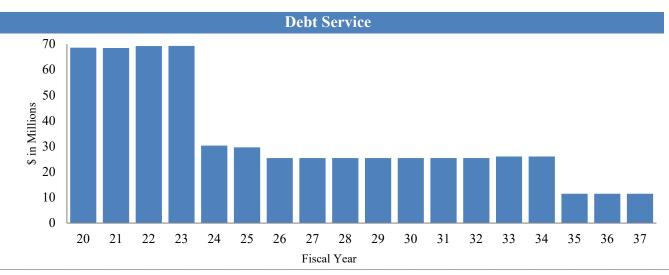


Authorizing Legislation	CAFR Category	Underlying Ratings (as of June 30, 2020)			
(P.L 1999, c. 217)	Installment Obligations	Moody's	S&P	Fitch	KBRA
(I.L 1999, C. 217)		"Baa1"	"BBB+"	"BBB+"	N/R

Overview

The Higher Education Capital Improvement Fund Act authorized the EFA to issue up to \$550 million in bonds to fund grants to public and private four-year colleges and universities for certain capital improvements to their facilities and to improve and expand technological infrastructures. Debt service on the bonds is payable pursuant to a contract between the State Treasurer and the EFA, subject to appropriation by the State Legislature. Each participating public college or university agrees to pay an amount equal to one-third of the debt service on its representative share of the bonds, whereas each participating private institution agrees to pay one-half of the debt service on its representative share of the bonds. Although the State contract requires payments from the State equal to the entire debt service on the bonds, payments received from the colleges are used to offset the expense.

		Bonds Outstanding		
Date of Issue	Series	Par Amount Issued	Par Amount Outstanding	Final Maturity Date
November 21, 2002	2002A	\$194,590,000	\$1,640,000	September 1, 2022
April 29, 2014	2014A	164,245,000	134,160,000	September 1, 2033
April 29, 2014	2014B	14,345,000	11,715,000	September 1, 2033
April 29, 2014	2014C (Ref)	21,230,000	4,015,000	September 1, 2020
April 29, 2014	2014D (Ref)	3,490,000	660,000	September 1, 2020
July 26, 2016	2016A (Direct Purch.) (Ref.)	252,270,000	126,465,000	September 1, 2024
December 20, 2016	2016B	142,715,000	130,295,000	September 1, 2036
	Total	\$792,885,000	\$408,950,000	





EFA - Equipment Leasing Fund

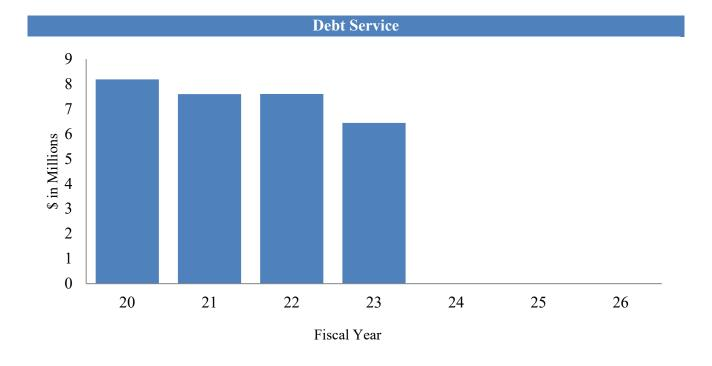


Authorizing Legislation	CAFR Category	Underlying Ratings (as of June 30, 2020)			
(P.L. 1993, c. 136)	Installment Obligations	Moody's "Baa1"	S&P "BBB+"	Fitch "BBB+"	KBRA N/R

Overview

The Equipment Leasing Fund Act of 1993 authorized the EFA to issue bonds to finance the purchase and installation of certain defined equipment consisting of or related to scientific, engineering, technical, computer, communications and instructional equipment to be leased to public and private higher education institutions. Debt service on the bonds is payable pursuant to a contract between the State Treasurer and the EFA, subject to appropriation by the State Legislature. Each participating institution agrees to pay 25% of the debt service on the bonds under its lease with the EFA. Although the State contract requires payments from the State equal to the entire debt service on the bonds, payments received from the institutions are used to offset the expense.

		Bonds Outstanding		
Date of Issue	Series	Par Amount Issued	Par Amount Outstanding	Final Maturity Date
January 30, 2014	2014A	\$82,235,000	\$17,665,000	June 1, 2023
January 30, 2014	2014B	7,105,000	2,120,000	June 1, 2023
	Total	\$89,340,000	\$19,785,000	





EFA - Higher Education Technology Infrastructure Fund

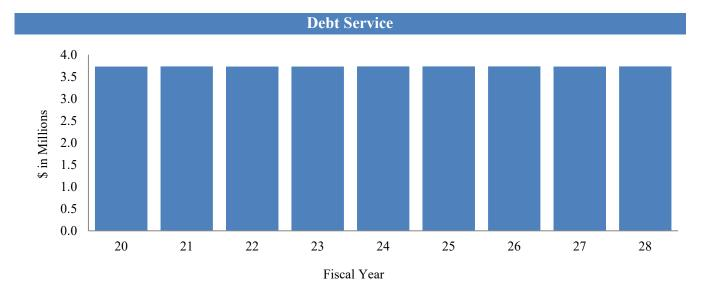


Authorizing Legislation	CAFR Category	Underlying Ratings (as of June 30, 2020)			
(P.L 1997, c. 238) (P.L. 2012, c. 42)	Installment Obligations	Moody's "Baa1"	S&P "BBB+"	Fitch "BBB+"	KBRA N/R

Overview

The Higher Education Technology Infrastructure Act of 1997 authorized the EFA to issue bonds to finance grants to public and private institutions of higher education to develop the technology infrastructure of the institutions in order to provide access effectively and efficiently to information, educational opportunities and workforce training, and to enhance the connectivity of higher education institutions to libraries and elementary and secondary schools. Technology infrastructure is intended to include, video, voice, and data telecommunications equipment and linkages, including transport services and network connections. Debt service on the bonds is payable pursuant to a contract between the State Treasurer and the EFA, subject to appropriation by the State Legislature.

		Bonds Outstanding		
D	g .		Par Amount	Final Maturity
Date of Issue	Series	Par Amount Issued	Outstanding	Date
January 30, 2014	2014	\$38,110,000	\$25,140,000	June 1, 2028
	Total	\$38.110.000	\$25.140.000	





EFA - Public Library Grant Program

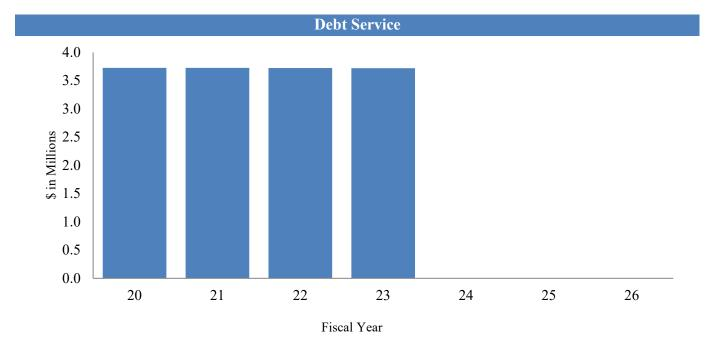


Authorizing Legislation	CAFR Category	Underlying Ratings (as of June 30, 2020)			
(P.L. 1999, c. 184)	Installment Obligations	Moody's "Baa1"	S&P "BBB+"	Fitch "BBB+"	KBRA N/R

Overview

The Public Library Fund Act of 1999 authorized the EFA to issue up to \$45 million in bonds to provide grants to public libraries to finance the acquisition, expansion and rehabilitation of buildings to be used as public library facilities and the acquisition and installation of equipment to be located therein. In December 2002, the EFA issued the total authorized amount to fund grants to 68 public libraries. Debt service on the bonds is payable pursuant to a contract between the State Treasurer and the EFA, subject to appropriation by the State Legislature.

		Bonds Outstanding		
			Par Amount	Final Maturity
Date of Issue	Series	Par Amount Issued	Outstanding	Date
December 5, 2002	2002A	\$45,000 000	\$10,375,000	September 1, 2022
	Total	\$45,000,000	\$10,375,000	





EFA – Higher Education Facilities Trust Fund



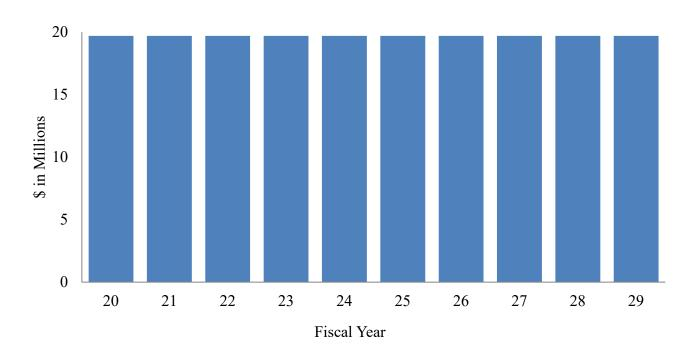
Authorizing Legislation	CAFR Category	Underlying Ratings (as of June 30, 2020)			
(P.L. 1993, c. 375)	Installment Obligations	Moody's "Baa1"	S&P "BBB+"	Fitch "BBB+"	KBRA N/R

Overview

The Higher Education Facilities Trust Fund Act of 1993 authorized the EFA to issue bonds in a total outstanding principal amount of \$220 million to provide grants to the State's public and private institutions of higher education for the construction, reconstruction, development, extension, and improvement of instructional, laboratory, communication, and research facilities. Debt service on the bonds is payable pursuant to a contract between the State Treasurer and the EFA, subject to appropriation by the State Legislature.

		Bonds Outstanding		
			Par Amount	
Date of Issue	Series	Par Amount Issued	Outstanding	Final Maturity Date
September 24, 2014	2014	\$199,855,000	\$143,355,000	June 15, 2029
	Total	\$199,855,000	\$143,355,000	

Debt Service





Garden State Preservation Trust





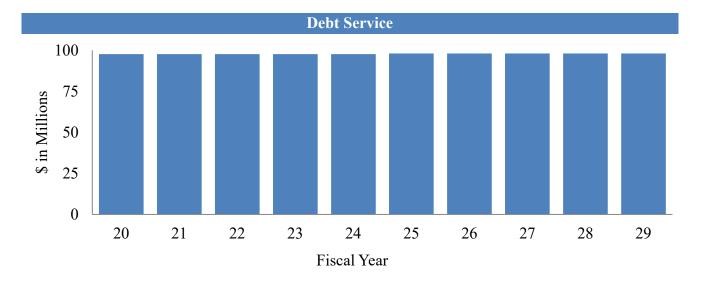


Authorizing Legislation	CAFR Category	Underlying Ratings (as of June 30, 2020)			
(P.L. 1999, c. 152)	Revenue Bonds	Moody's "A3"	S&P "BBB+"	Fitch "A-"	KBRA N/R

Overview

The Garden State Preservation Trust was created in 1999 in furtherance of the 1998 constitutional amendment that dedicates up to \$98 million annually from the Sales and Use Tax for the preservation of open space, farmland and historic properties. The dedication from Fiscal Year 2000 through Fiscal Year 2009 was \$6 million annually for historic preservation purposes, and \$92 million annually for open space and farmland preservation projects and for debt service on any bonds issued for such projects. From Fiscal Year 2010 through Fiscal Year 2029 the amount dedicated annually is the lesser of \$98 million or debt service on such bonds. The GSPT Act, as amended, authorized the GSPT to issue up to \$1.15 billion of bonds through Fiscal Year 2009 for open space and farmland preservation purposes. Thereafter, only refunding bonds may be issued. Proceeds of the bonds are held and disbursed by the State Treasurer. The Department of Environmental Protection and Department of Agriculture administer the open space and farmland preservation programs, respectively. Debt service on the bonds is payable from the dedicated amounts described above, subject to annual appropriation by the State Legislature.

Bonds Outstanding						
			Par Amount			
Date of Issue	Series	Par Amount Issued	Outstanding	Final Maturity Date		
March 25, 2003	2003B	\$99,999,410	\$99,999,410	November 1, 2028		
December 1, 2005	2005A	500,000,000	239,220,000	November 1, 2028		
December 8, 2005	2005C(Ref)	209,590,000	69,420,000	November 1, 2021		
April 26, 2012	2012A(Ref)	281,140,000	150,775,000	November 1, 2023		
	Total	\$1,090,729,410	\$559.414.410			





Health Care Facilities Financing Authority

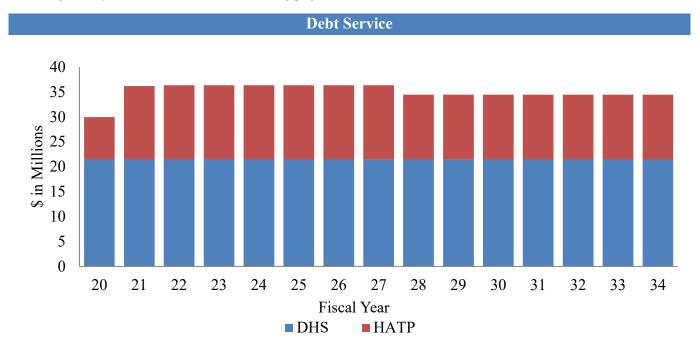


Authorizing Legislation	CAFR Category	Underlying Ratings (as of June 30, 2020)			
(P.L. 1972, c. 29)	Various	Moody's "Baa1"	S&P "BBB+"	Fitch "BBB+"	KBRA N/R
	•				

Overview

The New Jersey Health Care Facilities Financing Authority (the "HCFFA") was created in 1972 for the purpose of financing certain capital needs of the State's health care organizations. The HCFFA primarily serves as a financing conduit, and any such bonds issued by the HCFFA are secured solely by revenues pledged by the institution; these bonds have no state backing, there is no pledge of resources by the State, and there is no recourse to the State, legal, moral or otherwise. As such, these bonds are not included or discussed in this report. For more information on the HCFFA's client-supported financings and other activities, please visit their website: www.njhcffa.com.

Beginning in 2003, the State enacted legislation authorizing the HCFFA to issue bonds for certain capital projects and programs as authorized in such legislation: Department of Human Services projects, including the Greystone Park Psychiatric Hospital Project, the Marlboro Psychiatric Hospital Project, and the Hospital Asset Transformation Program. Provided below is a chart illustrating the aggregate debt service of these programs. Each program and its financing history are discussed on the following pages.





HCFFA - Department of Human Services (Greystone and Marlboro Hospital Projects)



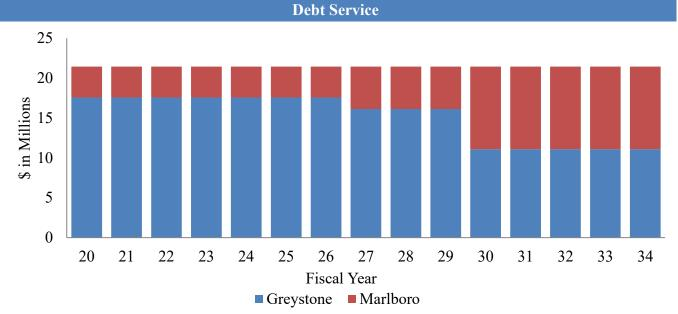
Authorizing Legislation	CAFR Category	Underlying Ratings (as of June 30, 2020)			
(P.L. 1972, c. 29)	Capital Leases	Moody's "Baa1"	S&P "BBB+"	Fitch "BBB+"	KBRA N/R

Overview

The HCFFA has issued bonds to fund the costs of renovation and construction of new and additional facilities, and the closure of existing facilities at or related to Greystone Park Psychiatric Hospital located in Morris County, New Jersey. The HCFFA has also issued bonds to finance the demolition and remediation of existing facilities at or related to Marlboro Psychiatric Hospital located in Monmouth County, New Jersey. Debt service on the bonds is payable pursuant to a lease agreement between the NJHCFFA, the Department of Human Services and the State Treasurer.

Greystone Bonds Outstanding					
Date of Issue	Series	Par Amount Issued	Par Amount Outstanding	Final Maturity Date	
April 18, 2013	2013A	\$50,730,000	\$50,730,000	September 15, 2033	
April 18, 2013	2013B (Ref.)	160,110,000	110,270,000	September 15, 2028	
	Total	\$210.840.000	\$161,000,000		

	<u> 1</u>	<u> Marlboro Bonds Outstand</u>	ing	
Date of Issue	Series	Par Amount Issued	Par Amount Outstanding	Final Maturity Date
April 18, 2013	2013	\$73,530,000	\$64,315,000	September 15, 2033
	Total	\$73,530,000	\$64,315,000	





HCFFA - Hospital Asset Transformation Program

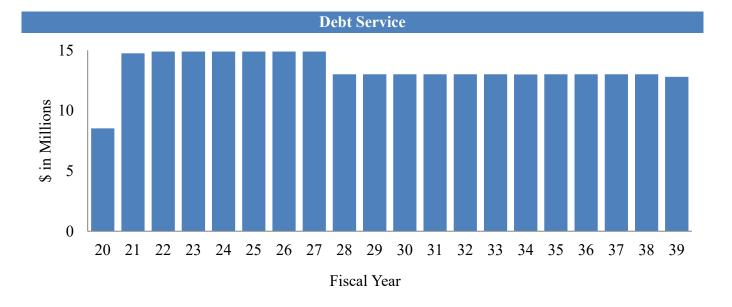


Authorizing Legislation	CAFR Category	Underlying Ratings (as of June 30, 2020)			
(P.L. 2000, c. 98) (P.L. 2007, c. 110) (P.L. 2009, c. 2)	Installment Obligations	Moody's "Baa1"	S&P "BBB+"	Fitch "BBB+"	KBRA N/R

Overview

The Hospital Transformation Act of 2000 established within the HCFFA a program to provide financial assistance to nonprofit hospitals within the State, in connection with the termination of hospital acute care services. The Act authorizes HCFFA to issue bonds to retire or refinance bonds associated with the facility being closed. Subsequent amendments to the Act authorize bonds to pay the costs of construction, renovation, equipment, information technology, working capital and other costs associated with the closure or acquisition and improvement of a hospital facility. Debt service is payable from amounts paid under a contract between the Authority and the State Treasurer, subject to appropriation by the State Legislature.

		Bonds Outstanding		
Date of Issue	Series	Par Amount Issued	Par Amount Outstanding	Final Maturity Date
December 28, 2017	2017 (Ref.)	\$170,475,000	\$170,475,000	October 1, 2038
	Total	\$170,470,000	\$170,475,000	





Sports and Exhibition Authority – State Contract Bonds

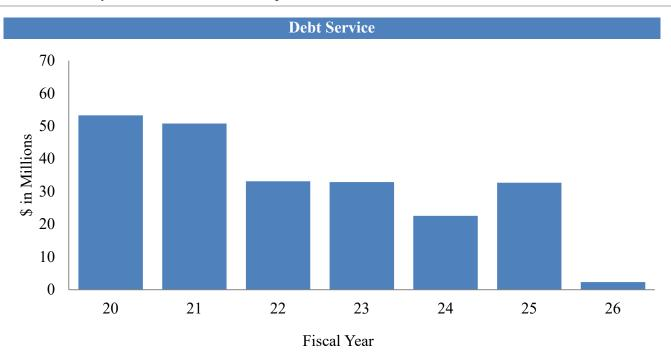


Authorizing Legislation	CAFR Category	Underlying Ratings (as of June 30, 2020)			
(P.L. 1971, c. 137) (P.L. 1991, c. 375) (P.L. 1997, c. 273) (P.L. 2006, c. 302)	Installment Obligations	Moody's "Baa2"	S&P "BBB+"	Fitch "BBB+"	KBRA N/R

Overview

The New Jersey Sports and Exposition Act, as amended, created in the Sports and Exhibition Authority in 1971 and empowered it to acquire, own and operate racetracks, stadiums, arenas, other entertainment facilities and conventions centers. Under the Act and subsequent amendments, the Authority has financed facilities including the Meadowlands Sports Complex (racetrack, football stadium, arena), Monmouth Park Racetrack, the Atlantic City Convention Center, the Historic Boardwalk Hall in Atlantic City, Rutgers University Stadium and the Wildwoods Convention Center. The bonds originally issued by the Authority were secured by the Authority's revenues from operating the facilities. Over the subsequent years, the Authority's revenue bonds have been refinanced with bonds supported by payments from the State. Debt service on the bonds is payable pursuant to a contract between the State Treasurer and the NJSEA, subject to appropriation by the State Legislature.

		Bonds Outstanding		
Date of Issue	Series	Par Amount Issued	Par Amount Outstanding	Final Maturity Date
November 1, 2007	2007B1B3(Ref)	\$189,475,000	\$31,050,000	March 1, 2024
May 2, 2008	2008A (Ref) (Tax.)	96,915,000	26,955,000	March 1, 2023
August 31, 2011	2011A (Ref.)	43,660,000	9,340,000	March 1, 2024
August 31, 2011	2011B (Ref.) (Tax.)	43,195,000	2,280,000	March 1, 2025
November 20, 2018	2018A (Ref.)	99,415,000	84,255,000	September 1, 2025
	Total	\$472,660,000	\$153,880,000	



Transportation Trust Fund Authority

NJ Transportation Trust Fund Authority

Authorizing Legislation	CAFR Category	Underlying Ratings (as of June 30, 2020)			
(N.J.S.A. 27:1B-1 et seq.)	Revenue Bonds	Moody's	S&P	Fitch	KBRA
(14.3.5.A. 27.1D-1 et seq.)	Revenue Donus	"Baa1"	"BBB+"	"BBB+"	N/R

Overview

The Transportation Trust Fund Authority was created in 1984 to provide a funding mechanism, including the issuance of bonds, for transportation system improvements undertaken by the New Jersey Department of Transportation. Transportation system improvements financed by the TTFA include expenditures for the planning, acquisition, engineering, construction, repair, maintenance and rehabilitation of public facilities for ground, water or air transportation of people or goods. The TTFA also finances State aid to counties and municipalities for transportation system improvements and certain mass transit capital projects of the New Jersey Transit Corporation.

Pursuant to the TTFA Act, as amended, the principal amount of the TTFA's bonds, notes or other obligations which could be issued in any fiscal year commencing with the fiscal year beginning July 1, 2006 and ending with the fiscal year beginning on July 1, 2010, generally could not exceed \$1,600,000,000 in any fiscal year. No bond cap remains under this authorization.

On June 29, 2012, the TTFA Act was amended by *P.L.* 2012, *c.* 13. Pursuant to this amendment (the "Reauthorization Act"), the principal amount of the TTFA's bonds, notes or other obligations which could be issued in any fiscal year generally could not exceed: \$1,247,000,000 for the fiscal year beginning July 1, 2012, \$849,200,000 for the fiscal year beginning July 1, 2013, \$735,300,000 for the fiscal year beginning July 1, 2014, and \$626,800,000 for the fiscal year beginning July 1, 2015; except that if the permitted amount of debt, or any portion thereof, was not incurred in a fiscal year, it was permitted to be issued in a subsequent fiscal year. The payment of debt service on Reauthorization Act bonds, notes or other obligations must be paid solely from revenues dedicated pursuant to Article VIII, Section II, paragraph 4 of the State Constitution and other monies appropriated by the State. Bonds issued under the Reauthorization Act are known as Transportation Program Bonds. Bonds issued under the TTFA Act and all prior amendments are known as Transportation System Bonds.

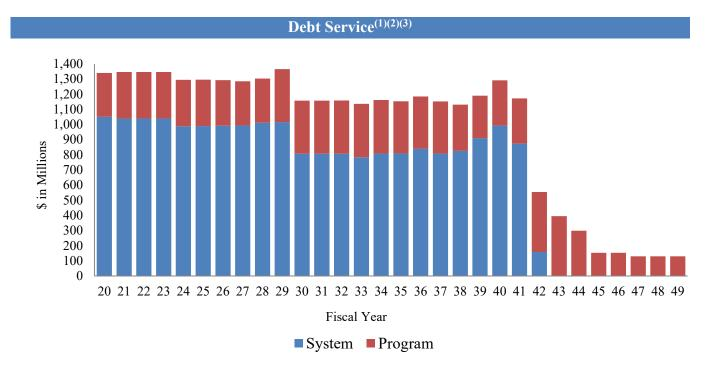
On October 14, 2016, the Governor signed a package of legislation (*P.L.* 2016, *c.* 56 and *P.L.* 2016, *c.* 57), which reauthorized the TTFA over an eight-year period and impacted several State taxes including gasoline, income, sales, and estate taxes. A constitutional amendment, approved by the voters on November 8, 2016, now dedicates all revenue from the Motor Fuels and Petroleum Products Gross Receipts taxes to the TTF. As a result, any constitutionally dedicated revenues in excess of the amount needed to support the TTFA's debt service and project costs are appropriated to the Subaccount for Capital Reserves to meet future needs of the TTFA. The constitutional amendment also authorized \$12 billion in new bonding authority for the TTFA to support transportation project costs.



	<u>Transp</u>	ortation System Bonds (Dutstanding	
D / CI	G •		Par Amount	Final Maturity
Date of Issue	Series	Par Amount Issued	Outstanding	Date
September 2, 2004	2004A	\$471,655,000	\$107,495,000	June 15, 2025
January 19, 2005	2005B (Ref)	1,213,140,000	584,070,000	December 15, 2023
June 1, 2006	2006A (Ref)	1,580,540,000	1,514,740,000	December 15, 2023
June 1, 2006	2006C	1,115,496,792	1,115,496,792	December 15, 2036
November 21, 2008	2008A	1,122,744,638	249,999,638	December 15, 2038
June 3, 2009	2009A	142,730,924	142,730,924	December 15, 2039
December 9, 2009	2009C	150,000,000	150,000,000	June 15, 2032
December 23, 2009	2009D	147,500,000	147,500,000	June 15, 2032
January 14, 2010	2010A	359,253,361	359,253,361	December 15, 2040
January 14, 2010	2010B (BAB)	500,000,000	500,000,000	December 15, 2040
October 21, 2010	2010C (BAB)	1,000,000,000	575,000,000	December 15, 2028
October 21, 2010	2010D (Ref)	485,875,000	380,835,000	December 15, 2024
May 12, 2011	2011A	600,000,000	151,285,000	June 15, 2041
December 1, 2011	2011B	1,315,000,000	593,215,000	June 15, 2042
December 11, 2012	2012A	326,255,000	326,255,000	June 15, 2042
April 25, 2013	2013A (Ref.)	538,845,000	14,445,000	June 15, 2024
December 17, 2018	2018A	1,567,435,000	1,531,595,000	December 15, 2038
December 18, 2019	2019A	619,775,000	619,775,000	December 15, 2040
December 18, 2019	2019B (Tax.)	946,335,333	946,335,000	June 15, 2042
	Total	\$14,202,581,048	\$10,010,025,716	

Transportation Program Bonds Outstanding					
Date of Issue	Series	Par Amount Issued	Par Amount Outstanding	Final Maturity Date	
December 11, 2012	2012AA	\$920,745,000	\$752,150,000	June 15, 2038	
August 29, 2013	2013AA	849,200,000	761,820,000	June 15, 2044	
November 25, 2014	2014AA	764,055,000	679,515,000	June 15, 2044	
November 25, 2014	2014BB-1 (Notes)	150,000,000	150,000,000	June 15, 2034	
November 25, 2014	2014BB-2 (Notes)	147,500,000	147,500,000	June 15, 2034	
December 2, 2015	2015AA	626,800,000	585,495,000	June 15, 2046	
January 16, 2019	2019AA	750,000,000	750,000,000	June 15, 2049	
October 3, 2019	2019BB	1,000,000,000	1,000,000,000	June 15, 2050	
	Total	\$5,208,300,000	\$4,826,480,000		





- (1) Debt Service chart does not include debt service on certain obligations of other agencies that are payable from funds appropriated to the TTFA.
- (2) Debt service does not reflect the anticipated receipt of Build America Bond interest subsidy.
- (3) Interest on multi-modal notes is modeled with rates as of June 30, 2020.

South Jersey Port Corporation

Authorizing Legislation	CAFR Category	Underlying Ratings (as of June 30, 2020)			
(P.L. 1968, c. 60)	Not Included in CAFR	Moody's "Baa1"		Fitch N/R	KBRA N/R

Overview

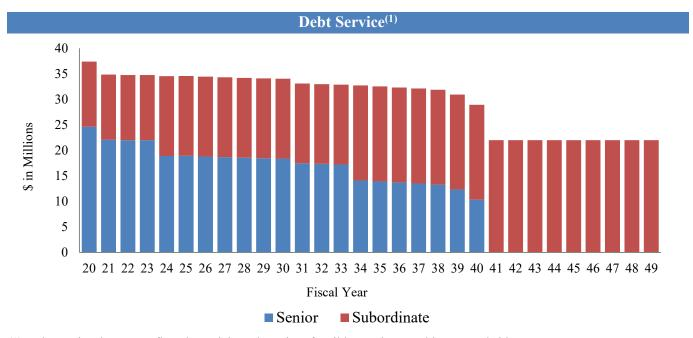
The South Jersey Port Corporation has issued bonds for the construction and improvement of various marine terminal and port facilities in Camden, Gloucester and Salem Counties. The bonds are secured by marine terminal revenues and a debt service reserve fund equal to maximum annual debt service. The authorizing legislation also provides that the State has a moral obligation to replenish the debt service reserve fund if such fund is drawn upon to pay debt service due to insufficient Corporation revenues. The payment from the State to replenish the fund is subject to appropriation by the State Legislature.

The Corporation's annual operating revenues consistently have been insufficient to cover the debt service on its bonds, requiring the use of the debt service reserve fund to cover a portion of the annual debt service. In all such cases, the State Legislature has appropriated and the State has made payments to the Corporation to replenish the reserve fund in furtherance of the moral obligation.

		Senior Bonds Outstanding		
Date of Issue	Series	Par Amount Issued	Par Amount Outstanding	Final Maturity Date
December 30, 2009	2009 P-2	\$23,215,000	\$9,520,000	January 1, 2024
December 30, 2009	2009 P-3 (BAB)	129,740,000	118,765,000	January 1, 2040
October 17, 2012	2012Q	60,060,000	31,670,000	January 1, 2033
October 17, 2012	2012R (AMT)	16,050,000	5,720,000	January 1, 2024
September 29, 2016	2016 S-1	33,035,000	29,925,000	January 1, 2039
September 29, 2016	2016 S-2 (AMT)	7,285,000	6,510,000	January 1, 2024
	Total	\$274,585,000	\$202,110,000	

Subordinate Bonds Outstanding					
Date of Issue	Series	Par Amount Issued	Par Amount Outstanding	Final Maturity Date	
December 5, 2017	2017A	\$23,860,000	\$23,860,000	January 1, 2049	
December 5, 2017	2017B (AMT)	231,140,000	231,140,000	January 1, 2048	
	Total	\$255,000,000	\$255,000,000		





(1) Debt service does not reflect the anticipated receipt of Build America Bond interest subsidy.

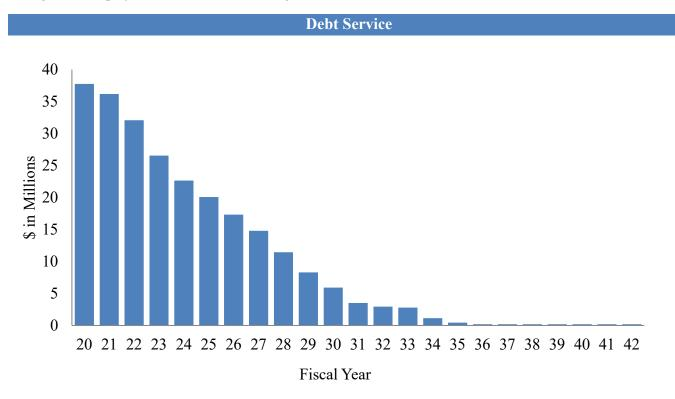


Chapter 12 - County College Bonds

Authorizing Legislation	CAFR Category	Underlying Ratings (as of June 30, 2020)			
(P.L. 1971, c. 12)	Not Included in CAFR	Moody's Various	S&P Various	Fitch Various	KBRA N/A

Overview

State support for county college capital projects is authorized, pursuant to statute, in a total principal amount not to exceed \$265,000,000. See N.J.S.A. 18A:64A-22 et seq. Codified as chapter 12 of the laws of 1971, the program is typically referred to as "Chapter 12." Under Chapter 12, bonds entitled to State debt-service support are issued by the individual counties (or by the NJEFA on behalf of counties) to fund capital projects at the various county colleges. As bond principal amortizes, additional State-supported bonds can be authorized up to the maximum \$265,000,000 (i.e. the program "recycles"). Under the program, the State Treasurer is responsible for determining the annual amount of borrowing that is available to the counties and, in consultation with the New Jersey Council of County Colleges, which projects should receive funding.





Capital Leases (Non-Bonded)

Overview

Capital Leases (Non-Bonded) represent long-term lease obligations between the State and various lessors for the use of office space and other facilities for State operations and programs. No bonds have been issued in connection with these leases. The figures below (\$ thousands) represent the "net rent," or the capital portion, of the annual rent payment, which is net of operating expense, maintenance, property taxes and other costs, if any.

		Expiration								Total
Address	Municipality	Date	2020	2021	2022	2023	2024	2025	2026	FY20-26
312-314 Front Street	Belvidere Twp.	1/31/2021	67	39	-	-	-	-	-	106
333 Atlantic City Boulevard	Berkeley Twp.	7/31/2025	492	542	547	547	547	547	46	3,268
Middlesex Avenue	Carteret Boro	5/30/2063	55	55	55	55	60	60	60	399
55 Haddonfield Rd	Cherry Hill Twp.	7/31/2028	1,080	1,080	1,080	1,080	1,179	1,188	1,188	7,872
33 Evergreen Place	East Orange City	5/31/2020	476	-	-	-	-	-	-	476
921 Elizabeth Ave	Elizabeth City	8/31/2019	76	-	-	-	-	-	-	76
6840 Old Egg Harbor Rd	Egg Harbor Twp.	11/30/2027	962	962	962	962	995	1,042	1,042	6,927
380 Scotch Road	Ewing Twp.	2/29/2040	736	2,209	2,209	2,209	2,209	2,288	2,445	14,306
Mercer County Airport	Ewing Twp.	6/30/2022	77	77	80	-	-	-	-	234
25-39 Artic Parkway	Ewing Twp.	5/31/2020	842	-	-	-	-	-	-	842
7 Broad St.	Freehold Boro	12/31/2023	256	256	256	256	128	-	-	1,153
157 W Whitehorse Pike	Galloway Twp.	2/28/2021	253	169	-	-	-	-	-	422
Quakerbridge Plaza	Hamilton Twp.	12/31/2021	6,104	4,578	1,526	-	-	-	-	12,209
825 South Whitehorse Pike	Hammonton	12/31/2022	269	273	273	137	-	-	-	953
438 Summit Ave	Jersey City	11/30/2025	3,294	3,487	3,624	3,624	3,624	3,624	1,510	22,787
1622 Route 38	Lumberton Twp.	5/31/2020	417	-	-	-	-	-	-	417
3150 Route 9 South	Middle Township	2/28/2026	529	542	568	568	568	568	379	3,722
1b Laurel Drive	Mount Olive	2/28/2025	215	215	215	215	215	144	-	1,220
40 Taylor Avenue	Neptune Twp.	10/31/2020	397	132	-	-	-	-	-	530
506 Jersey Avenue	New Brunswick City	11/30/2021	1,405	1,412	588	-	-	-	-	3,406
30 Van Dyke Avenue	New Brunswick City	9/30/2025	805	926	966	966	966	966	241	5,835
31 Clinton Street	Newark City	6/30/2034	2,836	2,836	2,836	2,836	2,836	2,925	2,925	20,028
20 E Clinton & Mora	Newton Town	10/31/2023	394	394	394	394	131	-	-	1,706
66 Hamilton Street	Paterson City	1/31/2024	387	387	387	387	226	-	-	1,773
680 Pheiffer Blvd.	Perth Amboy	8/31/2023	660	670	670	670	112	-	-	2,781
110 E 5th Street	Plainfield City	12/31/2019	141	-	-	-	-	-	-	141
13 Emery Drive	Randolph Twp.	8/31/2024	347	347	347	347	347	58	-	1,791
Blossom Cove Road	Red Bank Boro.	1/31/2022	9	9	5	-	-	-	-	24
195 East Broadway	Salem City	3/31/2029	858	858	858	858	878	936	936	6,182

		Expiration								Total
Address	Municipality	Date	2020	2021	2022	2023	2024	2025	2026	FY20-26
1005-1027 Hooper Ave	Toms River Township	6/30/2022	595	595	595	-	-	-	-	1,785
117 West State Street	Trenton City	12/31/2021	48	48	24	-	-	-	-	121
117 West State Street	Trenton City	12/31/2021	16	16	8	-	-	-	-	41
171 Jersey Street	Trenton City	6/30/2026	468	468	457	457	457	457	477	3,241
519-523 East State Street	Trenton City	10/31/2023	110	110	110	110	37	-	-	477
436 East State Street	Trenton City	10/31/2023	147	147	147	147	49	-	-	637
440 East State Street	Trenton City	10/31/2023	271	271	271	271	90	-	-	1,176
7-17 Ewing St	Trenton City	10/31/2023	295	295	295	295	98	-	-	1,280
135 E State Street	Trenton City	11/30/2023	650	650	650	650	271	-	-	2,871
50 Barracks Street	Trenton City	4/30/2022	691	691	576	-	-	-	-	1,957
428 East State Street	Trenton City	10/31/2023	785	785	785	785	262	-	-	3,401
200 Wolverton St	Trenton City	11/30/2023	875	875	875	875	365	-	-	3,867
32 Front Street	Trenton City	12/31/2023	1,065	1,081	1,102	1,119	564	-	-	4,931
210 South Broad	Trenton City	8/31/2019	208	-	-	-	-	-	-	208
25 Market Street	Trenton City	6/30/2037	1,300	1,300	1,300	1,300	1,300	1,300	1,300	9,100
520 Market Street	Trenton City	9/30/2038	600	600	600	600	600	600	600	4,197
120 S Stockton St	Trenton City	3/31/2022	1,833	1,833	1,375	-	-	-	-	5,042
140 E Front Street	Trenton City	6/30/2031	1,627	1,627	1,681	1,681	1,681	1,734	1,734	11,766
503 John Fitch Way	Trenton City	1/31/2028	2,273	2,273	2,273	2,273	2,273	2,273	2,273	15,911
33 West State Street	Trenton City	12/31/2022	3,612	3,653	3,694	1,867	-	-	-	12,826
50 East State St	Trenton City	12/31/2022	4,614	4,672	4,731	2,395	-	-	-	16,412
John Fitch way	Trenton City	12/31/2026	4,850	4,850	4,850	4,850	4,850	4,850	4,850	33,950
71 W. Park Ave.	Vineland City	10/31/2028	180	180	180	193	200	396	396	1,725
71 W. Park Ave.	Vineland City	10/31/2028	358	358	358	358	383	200	200	2,213
1 Squirrelwood Road	West Paterson	4/30/2029	181	181	181	181	181	181	181	1,268
200 Campbell Dr	Willingboro Twp.	11/30/2022	560	560	560	233	-	-	-	1,912
769 Rt. 40 - Harding Highway	Woodstown	2/28/2029	252	252	252	252	252	252	252	1,764
		Total	52,907	50,828	46,376	37,002	28,931	26,587	23,034	265,665
		Principal:	34,023	32,836	30,826	23,677	17,394	16,603	14,728	170,086
		Interest:	18,884	17,993	15,551	13,326	11,538	9,984	8,306	95,581

SECTION 6 State Comparisons



State Comparisons

The tables below have been excerpted from "2020 State Debt Medians" report issued by Moody's Investors Service on May 12, 2020. The tables below depict how New Jersey ranks relative to other states based on criteria used by the municipal securities rating services in rating government obligations. Such comparisons can be useful in assessing the State's ability to incur additional debt and the likely impact on ratings and other measures relative to other states.

Ne	et Tax-Supported	Debt Per	Capita
			Rating
1	Connecticut	\$6,637	A1
2	Massachusetts	6,258	Aal
3	Hawaii	5,528	Aal
4	New Jersey	4,125	A3
5	New York	3,314	Aal
6	Delaware	3,289	Aaa
7	Illinois	2,635	Baa3
8	Washington	2,579	Aaa
9	Maryland	2,323	Aaa
10	Rhode Island	2,308	Aa2
11	Kentucky	2,278	Aa3
12	California	2,147	Aa2
13	Oregon	2,018	Aal
14	Mississippi	1,901	Aa2
15	West Virginia	1,700	Aa2
16	Virginia	1,677	Aaa
17	Louisiana	1,545	Aa3
18	Pennsylvania	1,519	Aa3
19	Wisconsin	1,514	Aal
20	Kansas	1,491	Aa2

Net	Tax-Supported Debt as a % Personal Income	% of 2019
1	Hawaii	9.6%
2	Connecticut	8.4%
3	Massachusetts	8.3%
4	Delaware	6.1%
5	New Jersey	5.8%
6	Kentucky	5.2%
7	Mississippi	4.8%
8	New York	4.6%
9	Illinois	4.5%
10	Rhode Island	4.1%
11	West Virginia	4.0%
12	Washington	4.0%
13	Oregon	3.8%
14	Maryland	3.5%
15	California	3.2%
16	Louisiana	3.2%
17	Wisconsin	2.8%
18	Kansas	2.8%
19	Virginia	2.8%
20	Pennsylvania	2.6%

Tot	al Net Tax-Su	pported Debt	(\$000's)
			Rating
1	California	\$84,850,860	Aa2
2	New York	64,468,263	Aa1
3	Massachusetts	43,136,088	Aa1
4	New Jersey	36,640,956	A3
5	Illinois	33,389,269	Baa3
6	Connecticut	23,664,466	A1
7	Washington	19,639,634	Aaa
8	Pennsylvania	19,449,476	Aa3
9	Florida	16,750,823	Aaa
10	Virginia	14,310,583	Aaa
11	Maryland	14,044,517	Aaa
12	Ohio	13,541,134	Aal
13	Texas	10,994,229	Aaa
14	Georgia	10,310,529	Aaa
15	Kentucky	10,175,381	Aa3
16	Wisconsin	8,815,554	Aa1
17	Oregon	8,512,887	Aa1
18	Minnesota	7,923,022	Aa1
19	Hawaii	7,827,018	Aa1
20	Louisiana	7,183,553	Aa3

(Gross Tax-Supp	orted Debt (\$	(000's)
			Gross to
			Net Ratio
1	California	\$90,521,537	1.07
2	New York	64,776,678	1.00
3	Massachusetts	43,666,693	1.01
4	New Jersey	41,476,756	1.13
5	Washington	35,703,934	1.82
6	Illinois	34,592,069	1.04
7	Connecticut	28,769,936	1.22
8	Minnesota	26,432,567	3.33
9	Texas	25,576,270	2.33
10	Pennsylvania	23,873,245	1.23
11	Michigan	20,343,735	3.44
12	Florida	19,982,398	1.19
13	Ohio	19,168,026	1.42
14	Virginia	18,791,090	1.31
15	Oregon	18,091,335	2.13
16	Kentucky	14,333,002	1.41
17	Maryland	14,044,517	1.00
18	Colorado	13,472,826	3.88
19	Wisconsin	13,238,957	1.50
20	Georgia	10,310,529	1.00

201	19 Net Tax-Supported Debt as Gross State Domestic Produc	
		Ratio
1	Connecticut	8.28%
2	Hawaii	8.05%
3	Massachusetts	7.24%
4	New Jersey	5.68%
5	Mississipi	4.76%
6	Kentucky	4.74%
7	Delaware	4.25%
8	West Virginia	3.90%
9	Rhode Island	3.85%
10	New York	3.72%
11	Illinois	3.72%
12	Oregon	3.38%
13	Maryland	3.28%
14	Washington	3.28%
15	Louisiana	2.72%
16	California	2.70%
17	Virginia	2.58%
18	Wisconsin	2.54%
19	Kansas	2.51%
20	Arkansas	2.45%



SECTION 7 Glossary



Glossary

Bond Premium

The amount by which the price of a security exceeds its principal amount.

Bonded Obligations

Bonded Obligations are those long-term obligations that are evidenced by publicly tradable, financial securities issued by or on behalf of the State or any of its Authorities or other State-created entities.

Capital Leases (Bonded)

Bonded Capital Leases represent long-term lease obligations for State facilities, offices and other uses for which the rent payments have been pledged to secure the payment of debt service on bonds issued by an Authority.

Capital Leases (Non-Bonded)

Non-Bonded Capital Leases represent long-term lease obligations for State facilities, offices and other uses. No State or Authority bonds are connected with these leases.

Certificates of Participation

These obligations represent two separate contracts with several Lines of Credit that were drawn on to finance State equipment needs through the State's Master Lease Program, as well as an energy master lease program.

Compensated Absences

Pursuant to GASB Statement No. 16, *Accounting for Compensated Absences*, Compensated Absences represents the liability due to employees for unused sick and vacation time.

Deposit Fund Contracts

Large Lottery prizes are paid out to winners over a period of multiple years. Current Lottery proceeds are used to purchase deposit fund contracts which will provide sufficient amounts for future payment of installment prizes. Future payments of installment prizes in the present value of \$230.0 million are recorded as liabilities in both the fund financial statements and the government-wide statements.

General Obligations

General Obligation Bonds of the State are authorized from time to time by enacted legislation that must also be approved by public referenda. Such bonds are direct obligations of the State and are secured by the State's full faith and credit.

Installment Obligations

This category represents contractual agreements between the State and several authorities which have issued bonds for State or Authority projects or other purposes. Under such contracts, the State agrees to make payments equal to the corresponding debt service on the Authority's bonds.



Loans Payable

The New Jersey Automobile Insurance Guaranty Fund has received a \$1.3 billion loan from the New Jersey Property-Liability Insurance Guaranty Association. The loan was made in an effort to depopulate the New Jersey Automobile Insurance Guaranty Fund and to help satisfy its unfunded liability. The repayment of the loans depends upon a number of contingencies, including the legislature voting to appropriate funds to pay the loans.

OPEB Liability

In accordance with the provisions of GASB Statement No. 75, Accounting and Financial Reporting for Postemployment Benefits Other Than Pensions, the State is required to quantify and disclose its obligations to pay Other Postemployment Benefits (OPEB) to active, inactive, and retired employees. This new standard supersedes the previously issued guidance, GASB Statement No. 45, Accounting and Financial Reporting for Postemployment Benefits Other Than Pensions, effective for Fiscal Year 2018. The State is now required to accrue a liability in all instances where statutory language names the State as the legal obligor for benefit payments. The State's OPEB liability for Fiscal Year 2020 is \$65.5 billion.

Net Pension Liability

GASB Statement No. 68, Accounting and Financial Reporting for Pensions, requires the reporting of net pension liability as a State general long-term obligation. GASB Statement No. 68 requires participating employers in cost sharing plans to recognize their proportionate share of the collective net pension liability, collective deferred inflows of resources, collective deferred outflows of resources and collective pension expense, excluding that attributable to employer-paid member contributions. The net pension liability represents the liability of employers and nonemployer contributing entities to employees for defined benefit pensions. The liability is measured as the portion of the present value of projected benefit payments to be provided through the pension plans to current active and inactive employees that is attributed to those employees' past periods of service (total pension liability), less the amount of the pension plans' fiduciary net position. The Net Pension Liability as of June 30, 2020 is \$90.8 billion.

Non-Bonded Obligations

Non-Bonded Obligations define long-term obligations that result from loans, leases, or other contractual or statutory commitments, but for which no financial securities have been issued.

Nonexchange Financial Guarantees

The authorizing legislation for certain State entities provides for specific budgetary procedures with respect to certain obligations issued by these entities. Pursuant to such legislation, a designated official is required to certify any deficiency in debt service funds maintained to meet payments of principal and interest on the obligations and a State appropriation in the amount of the deficiency is to be made. However, the State Legislature is not legally bound to make an appropriation. Bonds issued pursuant to authorizing legislation of this type are sometimes referred to as "moral obligation" bonds. There is no statutory limitation on the amount of "moral obligation" bonds which may be issued by eligible State entities. Currently, bonds issued by the South Jersey Port Corporation, the New Jersey Housing and Mortgage Finance Agency, and the Higher Education Student Assistance Authority fall under this category. Furthermore, the New Jersey Housing and Mortgage Finance Agency and the Higher Education Student



Assistance Authority have not had a deficiency in their respective debt service funds which required the State to appropriate funds.

Obligations not Supported by State Revenues

This category includes certain obligations issued by State-related entities for which there is no financial backing or pledge of support, legal, moral or otherwise, from the State. GASB requires the inclusion of certain such obligations in the State's CAFR when the bonds are issued by State-related entities, despite there being no repayment obligation or other security interest provided by the State. These obligations are presented in this debt report to preserve consistency with the CAFR.

Obligations Subject to Appropriation

This category includes all bonded obligations for which the payment of debt service by the State is subject to, and dependent upon, annual legislative appropriations. The Legislature has no legal obligation to make any such appropriations.

Obligations Supported by Dedicated State Revenues

This category includes certain bonded obligations, the debt service on which is payable solely from certain State revenues that have been constitutionally and/or statutorily dedicated and appropriated for such purpose.

Obligations Supported by General State Revenues

This category includes obligations, the debt service on which is payable from amounts available and appropriated from the general fund of the State.

Other

This obligation represents unamortized long-term claims which are required to be reported under National Council on Governmental Accounting Statement No. 1 as a State general long-term obligation. This includes Business Employment Incentive Program (BEIP) grants of \$796.1 million which have been incurred but not reported. This also includes Medicaid benefit claims (\$163.1 million of which \$95.7 million is federally reimbursable) which have been incurred but not reported. South Jersey Port Corporation has an obligation of \$347.6 million, health benefit claims of \$131.5 million also have been incurred but not reported, and Unclaimed Property of \$61.6 million has been Governmental Accounting Standards Board (GASB) Statement No. 70, deemed to be payable to other states. Accounting and Financial Reporting for Nonexchange Financial Guarantees, resulted in the inclusion of the State's estimated future obligation relating to the South Jersey Port Corporation bonds. The State, when necessary, provides the South Jersey Port Corporation with funds to cover all debt service and property tax requirements when the Corporation's earned revenues are anticipated to be insufficient to cover these obligations. On December 1, 2019, the Corporation certified that it would be unable to provide sufficient funds from operations for debt service, and therefore, required a State appropriation for Fiscal Year 2020 in the amount of \$28.4 million. This obligation also includes \$54.4 million of capitalized software liability which is required to be reported in accordance with GASB Statement No. 51, Accounting and Financial Reporting for Intangible Assets.

Pollution Remediation Obligation



GASB Statement No. 49, Accounting and Financial Reporting for Pollution Remediation Obligations, requires the reporting of Pollution Remediation Obligations as a State general long-term obligation. The Pollution Remediation Obligation represents State contractual commitments with either vendors to clean up hazardous waste contaminated sites or the administrative authorization to proceed to clean up identified hazardous waste contaminated sites. Pollution remediation activities include the engagement of contractors to define the extent of the hazardous waste contamination through a remedial investigative contract, outline the method of cleanup/remediation through a feasibility study contract, implement the required/recommended remediation action through construction contractors, and maintain and monitor the operations of the cleanup remedy at the site.

The Pollution Remediation Obligation estimates that appear in this report are subject to change over time. Cost may vary due to price fluctuations, changes in technology, changes in potential responsible parties, results of environmental studies, changes to statutes or regulations and other factors that could result in revisions to these estimates. Prospective recoveries from responsible parties may reduce the State's obligation.

The estimated liability as of June 30, 2020 is \$43.5 million. The reported amount represents the unexpended balances of those cleanup actions in which the State has obligated itself to commence remediation. The reported amounts represent the prospective outlays for existing remediation activities and not anticipated remediation work that may be addressed by the site's responsible parties at some future time or date.

Revenue Bonds

This category includes certain bonded obligations for which the debt service is payable solely from certain restricted revenues of the Authority that issued the bonds.

Unamortized Bond Premium


GASB Statement No. 34, *Basic Financial Statements – and Management's Discussion and Analysis – for State and Local Governments*, requires bond premiums to be deferred and amortized over the life of the bonds.

Unamortized Interest on Capital Appreciation Bonds

Unamortized Interest on Capital Appreciation Bonds represents the unaccreted interest value on zero coupon bonds that have been issued.



SECTION 8 Supplemental Information



Subsequent Events to June 30, 2020*										
Date Issued	Issuer	Program/Use	Par Amount	Type of Credit	Source of Support	Use of Funds				
November 24, 2020	State of New Jersey	New Jersey Covid- 19 General Obligation Emergency Bonds 2020 Series A	\$3,672,360,000	General Obligation	General State Revenues	New Money				
December 15, 2020	Transportation Trust Fund Authority	Transportation Program Bonds, 2020 Series AA	\$1,500,000,000	Subject to Appropriation	Dedicated State Revenues	New Money				
January 14, 2021	Economic Development Authority	School Facilities Construction Bonds 2020 Series QQQ	\$350,000,000	Subject to Appropriation	General State Revenues	New Money				

^{*}Includes all bonds issued through April 1, 2021.



GASB Statement No. 67 & 68

The following charts provide accounting, reporting and disclosure information required under the Government Accounting Standards Board ("GASB") statements number 67 and 68. These standards have modified the methodology in which information regarding pension plans is developed.

The standards refer to the unfunded liability as the net pension liability ("NPL".) GASB 67 requires development of the numbers at the plan level whereas GASB 68 requires that the plan level numbers be allocated across all employers within the plans.

The following charts are the GASB 67 plan level numbers followed by the GASB 68 allocation of those amounts across employers within the plans determined on the basis of the July 1, 2019 actuarial valuations. Following GASB reporting requirements, the State's portion of the total NPL as of July 1, 2019 has been recognized as a liability in the State's audited financial statements for the fiscal year ending June 30, 2020.

GASB Statement No. 67 Disclosure Net Pension Liability Plan Fiduciary Net Position⁽¹⁾ Based on Actuarial Valuations as of July 1, 2019 (In Millions)

	Plan			Plan Fiduciary	
Pension Plan	Fiduciary Net Position	Total Pension Liability	Plan Net Pension Liability	Net Position as a % of TPL	Depletion Date (June 30)
PERS ⁽²⁾	\$29,848.0	\$71,004.2	\$ 41,156.2	42.04%	2057
TPAF	22,696.7	84,215.8	61,519.1	26.95	2054
PFRS ⁽³⁾	27,792.4	46,164.3	18,371.9	60.20	2076
CP&FPF	1.4	4.3	2.9	32.33	(4)
SPRS	1,791.8	4,619.7	2,828.1	38.78	2051
JRS	157.9	1,110.2	952.3	14.22	2030
POPF	4.9	4.7	(\$0.2)	104.25	(4)
Total	\$82,293.1	\$207,123.4	\$124,830.3	39.73%	



.....

Prepared by: The Office of Public Finance of the State of New Jersey

⁽¹⁾ Based on Market Value on June 30, 2019. Audited. Does not take into consideration the Lottery Contribution.

⁽²⁾ Of the total Net Pension Liability of \$41,156.2 million for PERS, \$23,012.4 million is the estimated State portion and \$18,143.8 million is the estimated Local portion.

⁽³⁾ Of the total Net Pension Liability of \$18,371.9 million for PFRS, \$4,201.7 million is the estimated State portion and \$14,170.2 million is the estimated Local portion.

⁽⁴⁾ The Plan's fiduciary net position was projected to be sufficient to make all projected future benefit payments of current Plan members.

Allocation of Net Pension Liability (NPL) per GASB Statement No. 68⁽¹⁾ As of June 30, 2019 (In Millions)

Pension Plan	State	State Non-Employer ⁽¹⁾	Total State	State Colleges & Universities	Locals	Plan Net Pension Liability
PERS	\$19,379.0	\$ 125.3	\$19,504.3	\$3,633.4	\$18,018.5	\$41,156.2
TPAF	148.2	61,370.9	61,519.1	_	_	61,519.1
PFRS	4,016.7	1,943.1	5,959.8	174.3	12,237.8	18,371.9
CP&FPF	2.9	_	2.9	_	_	2.9
SPRS	2,828.1	_	2,828.1	_	_	2,828.1
JRS	952.3	_	952.3	_	_	952.3
POPF	(0.2)	=	(0.2)	=	_	(0.2)
Total	\$27,326.9	\$63,439.4	\$90,766.3	\$3,807.7	\$30,256.3	\$124,830.3

⁽¹⁾ Audited. The TPAF and a portion of local government component of the PFRS represent special funding situations because the State is legally responsible for making contributions directly to these plans that is used to provide retirement benefits to non-State employees. Pursuant to GASB 68, these special funding situations require the State to recognize its proportionate share of the collective NPL for these plans.

The GASB 67 plan level amounts determined on the basis of the recently completed July 1, 2020 actuarial valuations are summarized in the following chart. Estimates for GASB 68 employer allocations as of July 1, 2020 have not been completed yet. The State will be required to recognize its proportionate share of the total NPL as of July 1, 2020 in its financial statements for Fiscal Year 2021.

GASB Statement No. 67 Disclosure Net Pension Liability Plan Fiduciary Net Position⁽¹⁾ Based on Actuarial Valuations as of July 1, 2020 (In Millions)

	Plan			Plan Fiduciary	
Pension Plan	Fiduciary Net Position	Total Pension Liability	Plan Net Pension Liability	Net Position as a % of TPL	Depletion Date (June 30)
PERS ⁽²⁾	\$29,045.4	\$67,705.0	\$ 38,659.6	42.90%	(4)
TPAF	21,529.2	87,522.7	65,993.5	24.60	2062
PFRS ⁽³⁾	27,412.1	46,637.8	19,225.7	58.78	(4)
CP&FPF	1.1	3.4	2.3	30.90	(4)
SPRS	1,727.7	5,045.1	3,317.4	34.25	2057
JRS	146.4	1,255.1	1,108.7	11.66	2033
POPF	4.6	4.0	(0.6)	115.25	(4)
Total	\$79,866.5	\$208,173.1	\$128,306.6	38.37%	

⁽¹⁾ Based on Market Value.

⁽²⁾ Of the total Net Pension Liability of \$38,659.6 million for PERS, \$22,224.0 million is the estimated State portion and \$16,435.6 million is the estimated Local portion.

⁽³⁾ Of the total Net Pension Liability of \$19,225.7 million for PFRS, \$4,299.0 million is the estimated State portion and \$14,926.7 million is the estimated Local portion.

⁽⁴⁾ The Plan's fiduciary net position was projected to be sufficient to make all projected future benefit payments of current Plan members.

Statutory Unfunded Actuarial Accrued Liability (UAAL)

UNFUNDED ACTUARIAL ACCRUED LIABILITY FOR STATE-ADMINISTERED RETIREMENT SYSTEMS (1)

(in millions)

	outstanding ne 30, 2018 ⁽²⁾	Outstanding June 30, 2019 ⁽²⁾	Change From Prior Year
STATE PENSION PLANS			
PERS	\$ 13,035.2	\$ 14,997.5	\$ 1,962.3
TPAF	24,844.7	29,282.8	4,438.1
PFRS	2,960.2	3,213.3	253.1
CP&FPF	(0.1)	0.2	0.3
SPRS	1,491.5	1,623.7	132.2
JRS	460.6	583.6	123.0
POPF	 (2.6)	(2.5)	0.1
TOTAL STATE PENSION PLANS	\$ 42,789.5	\$ 49,698.6	\$ 6,909.1

⁽¹⁾ Actuarial liabilities shown in this chart are based on the actuarial methods and assumptions used to determine the statutory contributions and are different from the actuarial liabilities based on GASB 67.

HISTORICAL UNFUNDED ACTUARIAL ACCRUED LIABILITIES FOR STATE-ADMINISTERED RETIREMENT SYSTEMS Actuarial Valuations as of July 1, 2010 through July 1, 2019 (In Millions)

	Infunded Actuarial
FY Ending	Accrued
June 30	Liability
$2010^{(1)}$	\$ 24,638.0
2011	28,885.3
2012	32,697.7
2013	35,556.5
2014	40,076.9
2015	43,814.6
2016 ⁽²⁾	49,068.7
2016 Rev ⁽³⁾	36,495.5
2017	40,734.0
2018	42,789.5
2019	49,698.6

The June 30, 2010 data reflects the impact on the Pension Plans of pension reforms enacted pursuant to *L.* 2011, *c.* 78, which resulted in a decrease in the State's aggregate unfunded actuarial accrued liability (UAAL) from \$37.1 billion to \$24.6 billion.

Information was modified to include \$12.573 billion in the Actuarial Value of Assets and Market Value of Assets representing the estimated value of the Lottery Contribution as of July 1, 2016.



⁽²⁾ The unfunded actuarial accrued liabilities take into account the estimated present value of the Lottery Enterprise Contribution in the amount of \$12.623.4 million as of June 30, 2018 and \$12.615.8 million as of June 30, 2019.

⁽²⁾ Information was derived from the original actuarial valuation reports as of July 1, 2016 and excludes the value of the Lottery Contribution.

The following chart shows the total other postemployment benefit (OPEB) obligation for post-retirement medical benefits as of June 30, 2019 under new GASB Statement No. 74 and 75 reporting requirements. Many of the provisions of GASB 74 and 75 are the same as the provisions of GASB 67 and 68 for pensions. The new statements require a liability for OPEB obligations, known as the net OPEB liability to be recognized on the balance sheet of the employers participating in the OPEB plan. The State and local participating employers must recognize their share of the total OPEB liabilities shown below in their June 30, 2020 financial statements.

GASB Statement No. 75 Accounting Disclosures Based on a Measurement Date of June 30, 2019⁽¹⁾ For the Fiscal Year Ending June 30, 2020 (In Millions)

	State Retired Fund		Education Retired Fund		Local Gov't Retired Fund		Total	
OPEB Liability (a) Retirees Receiving Benefits	\$	8,013.7	\$	14,787.7	\$	5,108.4	\$	27,909.8
(b) Active Participants	Ψ	10,192.2	Ψ	26,941.4	Ψ	8,710.9	Ψ	45,844.5
(c) Total		18,205.9		41,729.1		13,819.3		73,754.3
Plan Fiduciary Net Position		-		-		273.2		273.2
Net OPEB Liability	\$	18,205.9	\$	41,729.1	\$	13,546.1	\$	73,481.1

⁽¹⁾ Audited

Estimated Allocation of GASB 75 Liability Based on Actuarial Valuations as of June 30, 2019 (In Millions)

						Net
OPEB			State	Total		OPEB
Fund	State	Non	-Employer*	State	Locals	Liability
State	\$ 12,713.4	\$	5,492.5	\$ 18,205.9	\$ -	\$ 18,205.9
Education	-		41,729.1	41,729.1	-	41,729.1
Local Gov't	-		5,525.7	5,525.7	8,020.4	13,546.1
Total	\$ 12,713.4	\$	52,747.3	\$ 65,460.7	\$ 8,020.4	\$ 73,481.1

^{*} The State is legally responsible for funding post-retirement benefit costs for state college and university retirees, education retirees, and certain PFRS local government retirees under the provisions of Chapter 330, P.L. 1997. Since the State is funding the retiree benefits for these groups, it represents a special funding situation under GASB 75 and the State is required to recognize its proportionate share of the collective Net OPEB liability for these plans.



State of New Jersey Debt Report Fiscal Year 2020



Elizabeth Maher Muoio State Treasurer

Report Prepared By:

New Jersey Department of the Treasury
Office of Public Finance

Michael B. Kanef Director

David K. Moore Deputy Director Anthony M. Longo Senior Manager Ryan M. Feeney Manager